**Public Document Pack** 



# AUDIT COMMITTEE

# MONDAY 29 JUNE 2009 7.00 PM

# **Bourges/Viersen Room - Town Hall**

THERE WILL BE A TRAINING SESSION FOR ALL AUDIT COMMITTEE MEMBERS PRIOR TO THE FORMAL MEETING. THIS WILL COMMENCE AT 18.00 AND WILL COVER THE PREPARATION OF AND SCRUTINY OF THE FINAL ACCOUNTS.

THE CHAIRMAN WILL ASSUME THAT MEMBERS HAVE READ THEIR PAPERS PRIOR TO THE MEETING TO AVOID UNNECESSARY INTRODUCTIONS TO REPORTS. IF ANY QUESTIONS ARE APPARENT FROM THE REPORTS THEY SHOULD BE PASSED TO THE REPORT AUTHOR PRIOR TO THE MEETING.

# AGENDA

		Page No
1.	Apologies for Absence	
2.	Declarations of Interest and Whipping Declarations	
	At this point Members must declare whether they have an interest, whether personal or prejudicial, in any of the items on the agenda. Members must also declare if they are subject to their party group whip in relation to any items under consideration.	
3.	Minutes of the Meeting Held on 1 June 2009	1 - 6
4.	Statement of Accounts for the Year Ended 31 March 2009	7 - 118
	To receive the draft Statement of Accounts and associated papers for the year ended 31 March 2009.	
5.	Fraud and Irregularity Annual Report 2008 / 2009	119 - 128
	To receive the annual report on tackling fraud within Peterborough City Council.	
6.	Feedback and Update Report	129 - 132
	To receive standard feedback report on issues and action requests made at past meetings of the Committee.	
7.	Audit Committee Work Programme 2009 / 2010 (Including Any Training Needs)	133 - 136
	To some the compation of many memory and any second to be the balance	

To agree the current work programme and propose any future training needs.



There is an induction hearing loop system available in all meeting rooms. Some of the systems are infra-red operated, if you wish to use this system then please contact Gemma George on 01733 452268 as soon as possible.

Committee Members:

Councillors: M Dalton (Chairman), N North (Vice-Chairman), L Gilbert, D Harrington, Z Hussain, P Kreling and B Rush

Substitutes: Councillors: M Collins, N Khan and C W Swift

Further information about this meeting can be obtained from Gemma George on telephone 01733 452268 or by email – gemma.george@peterborough.gov.uk



# MINUTES OF A MEETING OF THE AUDIT COMMITTEE HELD AT THE TOWN HALL, PETERBOROUGH ON 1 JUNE 2009

Present: Councillors M Dalton (Chairman), Gilbert, Kreling and Rush.

Officers in attendance: Steve Crabtree, Chief Internal Auditor John Blair, Head of Strategic Finance Andrew Edwards, Head of Strategic Property Claire Boyd, Lawyer Gemma George, Governance Officer

# 1. Apologies for Absence

Apologies were received from Councillor North, Councillor Harrington and Councillor Hussain.

# 2. Declarations of Interest and Whipping Declarations

There were no declarations of interest.

# 3. Minutes of the Meeting held on 30 March 2009

The minutes of the meeting held 30 March 2009 were approved as an accurate and true record.

# 4. Annual Audit Report from the Chair of Audit Committee

The Committee received a report which detailed its work during the municipal year 2008 / 2009. Key achievements and developments in internal control, risk management, internal audit, anti fraud, external audit and financial reporting were highlighted.

Members of the Committee had been issued with an Audit Committee Handbook which identified the key activities and work delivered through the Committee. Best practice within the publication established a need to highlight to a wider audience the works undertaken by the Committee and to enhance its profile across the organisation.

Members questioned whether the Audit Committee Handbook would undergo a review at some point during the year. Members were advised that the Handbook would undergo ongoing reviews, the timing of which would be in relation to key aspects of the Audit Committee cycle and changes in best practice.

# ACTION AGREED:

The Committee approved the Annual Audit Report from the Chair of Audit Committee.

# 5. Internal Audit Annual Report 2008 / 2009

The Director of Strategic Resources submitted a report which detailed the performance of Internal Audit during 2008 / 2009 and the areas of work undertaken, together with an opinion on the soundness of the control environment in place to minimise risk to the Council, which was based on findings from completed internal audits.

The Internal Audit Opinion was based on review work undertaken during the period April 2008 to March 2009.

Summaries of work carried out by Internal Audit were documented within the opinion, and, overall it was considered that Internal Audit could place significant assurance on the control environment. As a result an unqualified opinion was provided. Where systems had fallen below expected standards, details of these had been documented separately throughout the annual report and in previous quarterly updates. Ongoing internal performance indicators were monitored and their levels of achievement were included for information purposes and scrutiny.

Members were invited to comment on the report and the following issues and observations were highlighted:

- Members requested a further explanation into the comparison of the work undertaken during the 2008 / 2009 year, against the work undertaken the previous year. Members were advised that 62 reports had been produced during 2008 / 2009 5 of which had been issued with Full Assurance. The number of reports produced the previous year had been higher 94 issued this was due to the number of school audits conducted, follow up works and a larger team. There had been 8 recommendations made in 2008 / 2009 of a Critical nature (5 in 2007 / 2008). Overall there had been a 50% reduction in the total number of reports issued.
- Members commented on the reduction in the number of systems which had been audited. Members were advised that main systems have been process mapped to demonstrate the flow of information through the system. These have then been reviewed with a series of walk through tests rather than full reviews.
- A query was raised regarding how significant control weaknesses which had been identified, could be progressed. Members were advised that major weaknesses identified were either rated as No Assurance or Limited Assurance. All weaknesses needed to be addressed and action plans for implementation of improvements would be progressed within six months. These are followed up in line with the Audit Charter.
- Highlighted in Appendix C of the Internal Audit Report 2008 / 2009 performance indicators, Members sought clarity on the process for the reduction in the target level for the average number of days between fieldwork completion and issue of the draft audit report. Members were advised that the audit team are using an audit automated solution. Working papers can be completed online and would be able to be fed back into the system for verification and quality control. Once the papers had been approved, individuals could then produce reports. This process would minimise both risks and time taken to complete.

- Further highlighted in Appendix C of the Internal Audit Report 2008 / 2009 performance indicators, Members questioned the actual percentage achieved of critical / high priority recommendations to be implemented. The annual target had been 100%, therefore why had only 89% been achieved. Members were advised that critical recommendations were always expected to be delivered and implemented. However, alternative solutions can be put in to place which meant that the recommendations had not been implemented.
- A query was raised regarding the working days lost to sickness per full time employee, as highlighted in Appendix C of the Internal Audit Report 2008 / 2009 performance indicators. At the end of the financial year, there were two long term staff sicknesses being managed through Occupational Health. If these long term sicknesses were removed from the overall figures, what would the actual figure per full time employee be? Members were advised that that actual figure would be below 2 days lost to sickness per employee.
- Following several queries relating to the performance indicators, Members were informed that they would receive a copy of the current Audit Charter, which would then be reviewed by the Chief Internal Auditor and would emulate any changes or improvements which were reflected in the performance indicators.
- Members commented on the lack of responses received from some departments who had been audited and the possible ways that this situation could be progressed forward. It was suggested that improved protocols could be implemented with regards to following up late responses to Draft Audit Reports. This would include a separate letter of endorsement from the Chief Internal Auditor and the Chair of the Audit Committee and reiterating the importance of responses by inviting officers to attend future Audit Committee meetings to explain their performance in implementing audit recommendations and the controls in their systems / departments.
- Members expressed concern that an audit identified the appointment of a team manager with a previous unspent conviction for theft at the time of their recruitment, as highlighted in Appendix B. Members were advised that the individual had been initially appointed into a separate role which did not relate to, or have any involvement with monies.
- Members further commented on the following issues contained within the Internal Audit Annual Report 2008 / 2009:
  - Private Fostering audit highlighted in the Audit Assignment table in Appendix A was showing a status of "insufficient evidence to form a view". This should be flagged as a high priority for 2009/2010 and a view should be formed as soon as possible.
  - The Urban II report in Appendix B of the Internal Audit Annual Report 2008 / 2009, brought up some issues which highlighted a lack of management and direction.

# ACTION AGREED:

The Committee:

- (1) Received and considered the Chief Internal Auditor's Annual Report for the year ended 31 March 2009; and
- (2) Noted the report of Internal Audit's performance.

# 6. Draft Annual Governance Statement 2008 / 2009

The Chief Internal Auditor submitted a report which provided details of the findings of the 2008 / 2009 Annual Review of Internal Control Arrangements and sought approval to the draft Annual Governance Statement (AGS), prior to its incorporation in the Statement of Accounts.

The Accounts and Audit Regulations 2003 (amended 2006) required the Council to conduct annual reviews of the system of internal control and publish an AGS within its annual financial statements. The format of the AGS was required to be in accordance with CIPFA 'proper practice'. The CIPFA Finance Advisory Network had also issued detailed practical guidance on meeting the requirements of the Accounts and Audit Regulations 2003 (amended 2008).

Central to CIPFA's guidance were the following steps:

- Identify statutory obligations and organisational risks;
- Identify principal risks to the achievement of objectives;
- Identify and evaluate key controls to manage risks;
- Obtain assurance on the effectiveness of key controls; and
- Evaluate assurances and identify gaps in controls / assurances.

The guidance highlighted the links between the production of the AGS and the Annual Corporate Governance Review.

The report sought to record the Council's assurance framework used to support the AGS 2008 / 2009. The methodology comprised of the following stages:

- Corporate Risk Profile and the Assurance Framework;
- Performance Management Framework;
- Review of effectiveness of Internal Audit;
- Review of Corporate Governance;
- Significant Partnerships;
- Directorate Assurance Statements;
- View of External Audit; and
- View of Internal Audit and Investigations.

The draft statement represented a true and fair reflection of the corporate responsibility within the Council.

Members were advised that the final version of the Annual Governance Statement would be submitted to the next meeting of the Audit Committee.

# ACTION AGREED:

The Committee:

- Reviewed the supporting appendices (A G) used to establish assurance on the governance arrangements within the Council;
- (2) Reviewed the Annual Governance Statement (Appendix H), which included any areas which should have been amended; and
- (3) Agreed and approved the draft statement for inclusion in the Statement of Accounts.

# 7. Feedback and Update Report

The Chief Internal Auditor submitted the latest Update and Feedback Report for consideration and briefly outlined forthcoming items to the Committee.

There were no requests from the Committee for any further information to be provided.

# **ACTION AGREED:**

The Committee noted the Feedback and Update Report.

# 8. Audit Committee Work Programme (Including Any Training Needs)

The Chief Internal Auditor submitted the latest version of the Work Programme 2009/2010 for consideration and approval.

Members were informed that the Fraud and Irregularity Report, which had originally been scheduled for the meeting held on 1 June 2009, would be presented to the next meeting of the Audit Committee.

Members were further informed that a training session on the Annual Accounts would be held before the next meeting of the Audit Committee, commencing at 6.00 p.m.

# ACTION AGREED:

The Committee noted and approved the latest version of the Work Programme.

The meeting closed at 7.45 p.m.

This page is intentionally left blank

# AUDIT COMMITTEE

AGENDA ITEM No. 4

PUBLIC REPORT

# 29 JUNE 2009

Cabinet Member(s) r	esponsible:	Resources portfolio holder, Cllr Seaton	
Contact Officer(s): John Harrisor		n, Director of Strategic Resources	Tel. 452398
	John Blair, Head of Strategic Finance		Tel. 384564

# STATEMENT OF ACCOUNTS FOR THE YEAR ENDED 31 MARCH 2009

# RECOMMENDATIONS

# FROM : Director of Strategic Resources

**Deadline date :** 29<sup>th</sup> June 2009; statutory deadline for approving Accounts

- 1. Members are requested to note that this report presents the Statement of Accounts for 2008/09. Members of the Committee are required to scrutinise the figures being presented. The Statement of Accounts, which will be referred to, in the remainder of this report, as the Accounts, remains subject to External Audit by Price Waterhouse Coopers (PwC).
- 2. This report recommends that the Audit Committee:
  - i. Scrutinises the Accounts for the year ended 31 March 2009.
  - ii. Approves transfers to / from Reserves, as set out in the Note 48 to the Core Financial Statements in the Accounts in accordance with the recommendations of the Director of Strategic Resources.
  - iii. Approves the summary capital expenditure statement and its financing, as set out in Appendix 4 and the detailed financing in Note 24 to the Core Financial Statements in the Accounts.
  - iv. Notes the Minimum Revenue Provision policy for 2008/09 as set out in paragraph 4.23.
  - v. Approves the draft Accounts for the year ended 31 March 2009 as attached at Appendix 2, in accordance with Regulation 10 of the Accounts and Audit Regulations 2003 (as amended 2006).
  - vi. Agrees to the publishing of a summary set of Accounts and to publish an electronic annual report on the Councils website following the stakeholder consultation.

# 1. ORIGIN OF REPORT

This report is submitted to the Audit Committee following consideration by the Corporate Management Team. This report forms part of the regular pattern of reporting on the Council's financial position.

# 2. PURPOSE AND REASON FOR REPORT

- 2.1. The Council must consider and approve its Accounts at a meeting of either the full Council or a Committee of the Council. This is a requirement of the Accounts & Audit Regulations 2003 (amended 2006). The Council's Constitution, as agreed at the Annual Council Meeting in May, delegates this matter to the Audit Committee.
- 2.2. The Accounts must be approved by 30 June 2009, in accordance with the Accounts and Audit Regulations 2003 (amended 2006).

2.3. The Council Section 151 officer (Director of Strategic Resources) has responsibility for certifying that the Accounts present fairly the financial position of the Council at 31 March 2009.

# 3. TIMESCALE

Is this a Major Policy	YES	If Yes, date for relevant Cabinet	Not applicable
Item / Statutory Plan?		Meeting	

# 4. KEY ISSUES

# Context - Comprehensive Performance Assessment (CPA) Use of Resources

- 4.1. This is the fourth time, at Peterborough City Council, that the Accounts have been considered by Audit Committee. Part of the role of this Committee is to ensure robust Member scrutiny on the financial position for 2008/09 and the effects this might have on the Budget for 2009/10 and for the Medium Term Financial Plan.
- 4.2. The role of the Committee in examining the Accounts has historically had significance in the Use of Resource scoring. Within the overall Comprehensive Performance Assessment (CPA), the production of the Accounts and external audit that followed formed the majority of the score for Financial Reporting. The 2007/08 judgement on Financial Reporting was a score of '4' (maintaining the '4' from the previous year.). This score was excellent and the Council has been recognised for notable practice in an Audit Commission national report called "summing up".
- 4.3. Attached to this report, Appendix 1, is a copy of the 'Key Lines of Enquiry' (KLOE) produced by the Audit Commission, relevant to Financial Reporting for 2008/09. The assessment for 2008/09 will form part of the overall Value for Money judgement on the organisational assessment. In order to score highly in this assessment the Council must demonstrate that "the Accounts were subject to robust Member scrutiny prior to approval".
- 4.4. The Accounts for 2008/09 must be presented by 30 June 2009. The ability to meet this deadline goes beyond the Corporate Accounting Teams and, without the support of Officers across all Departments, such a deadline could not be met.

# Format of the Accounts 2008/09

- 4.5. The Accounts for 2008/09 conform with the CIPFA (Chartered Institute of Public Finance & Accountancy) Best Value Code of Practice for Local Authority Accounts and new Statement of Recommended Practice (SORP). The individual financial statements, along with the notes that accompany them, aim to give a full and clear picture of the financial position of the Council.
- 4.6. The key contents of the various sections are as follows:
  - Explanatory Foreword
  - Statement of Responsibilities identifies the officer responsible for the proper administration of the Council's finances
  - Annual Governance Statement identifies the systems that the Council has in place to ensure that its business is conducted in accordance with the law and proper standards and that public money is safeguarded
  - *Statement of Accounting Policies* outlines the accounting policies adopted by the Council

- Income and Expenditure Account reports the income and expenditure for all the Council's services in 2008/09, and demonstrates how that cost has been financed from general government grants and income from taxpayers
- Statement of Movement on General Fund Balance this statement adjusts the Income and Expenditure Account balance for those items which do not impact on Council Tax, giving a final General Fund balance as at 31 March 2009
- Statement of Total Recognised Gains and Losses brings together all the gains and losses of the Council
- *Balance Sheet* sets out the overall financial position of the Council at 31 March 2009
- Cash Flow Statement summarises the inflows and outflows of cash arising from transactions with third parties for both revenue and capital purposes in 2008/09
- Notes to the Core Financial Statements the various accounts are supported by technical notes and by the Statement of Accounting Policies. There is no longer a Housing Revenue Account statement as this account no longer exists.
- The Collection Fund & Notes shows the transactions of the Council in relation to Council Tax and National Non-Domestic Rates.

# External Audit Report on the Accounts 2007/08

- 4.7. On completion of the audit for 2007/08, the Council's external auditors submitted to the Council a report entitled '2007/08 Report to those charged with Governance". The report was presented to Audit Committee on 23 September 2008 as part of their external audit.
- 4.8. In the report the auditors brought attention to significant aspects of the year's accounts, detailed below, and concluded that the management's treatment of these items in the accounts was appropriate;
  - included a prior period adjustment of £13.1m in relation to the investment properties included on the Balance Sheet;
  - adjustments were made to the 2007/08 Statement of Accounts in relation to the Council's Private Finance Initiative ("PFI") schools to ensure that the accounting entries were appropriate.

# Revenue Outturn 2008/09

- 4.9. The Council's budget of £263.2m was set on 28 February 2009, against the background of demand led service pressures and ambitious savings proposals.
- 4.10. The Capital and Revenue Budget itself for 2008/09 had been rigorously scrutinised and additional resources made available to align it with the Council's Corporate Strategy.
- 4.11. The Cabinet received regular budget monitoring reports throughout the year and this kept Members informed of the position on spending and the steps taken to keep within overall Cash Limits.
- 4.12. The Statement of Accounts, at Appendix 2, is presented in accordance with the Code of Practice that allows comparability with other authorities. However, the format differs from the budget analysis used for monitoring purposes which follows the Council's departmental structure.
- 4.13. To assist an understanding of the outturn compared to budget, a comparison is shown at Appendix 4, the Budget Monitoring report 2008/09, which compares

the outturn with the budget to show major variations and the explanation for these variances by Service. These follow the format used throughout the year in the reports to Cabinet.

4.14. In summary, the Financial Accounts for 2008/09 show:

Revenue Expenditure	Budget £000	Outturn £000	Variance £000
Chief Executive	7,918	8,457	539
Assistant Chief Executive	9,679	9,608	(71)
Children's Services	46,135	46,120	(15)
City Services	12,218	12,965	747
Environment & Community Services	21,112	21,795	683
Strategic Resources	18,979	16,999	(1,980)
Adult Social Care	38,588	38,544	(44)
Total Council Expenditure	154,629	154,488	( 141)
Transfers to earmarked reserves			141
Surplus / (Deficit) to General Fund Balance		_	-
General Fund Balance Brought Forward		_	6,000
General Fund Balance Carried Forward		_	6,000

The financing of the Revenue Expenditure was as follows:

Financed by	
	£000
Government Grant (Revenue Support Grant)	8,742
Government Grant (Area Based Grant)	9,444
Distribution from National Non Domestic Rates	62,796
Demand on the Collection Fund	56,846
Reserves	16,801
Total Financing	154,629

- 4.15. The Council underspent by £141k, which was transferred to reserves.
- 4.16. The final balance on the General Fund is £6m, the minimum agreed level.

# Capital Outturn 2008/09

- 4.17. At the start of the 2008/09 financial year, the Capital Programme was £100.5m This revised budget was a combination of the agreed Medium Term Financial Plan (MTFS) of £75.9m and final slippage from 2007/08 of £24.6m.
- 4.18. As the global economic climate impacted on the Council's ability to generate capital receipts, used to fund the programme, the Council placed a moratorium on all capital projects. This management action, combined with natural delays in work being completed, and other savings made on the delivery of schemes resulted in the final capital expenditure for the year of £57.8m.
- 4.19. The final position is summarised in the Table shown overleaf and detailed in Appendix 4.
- 4.20. The amount of new long term borrowing undertaken during 2008/09 was £2m, along with £6.7m which was rescheduled to take advantage of more favourable interest rates. This comprised of borrowing supported by Revenue Support Grant of £7.8m, with the balance being met directly by the Council.
- 4.21. The amount of capital receipts received during 2008/09 was £6.5m, which was used to finance the capital programme.

4.22. Prudential Indicators have been produced for 2008/09 and these are set out in Appendix 5.

Capital Expenditure	Budget per MTFS 08-10	2008/09 Budget inc. slippage from 2007/08	Budget at Feb. 09	Outturn
	£000	£000	£000	£000
Chief Executives	2	128	128	205
Assistant Chief Executives	14,073	17,864	6,720	5,204
Children's Services	22,692	32,508	26,854	21,600
City Services	1,233	2,305	2,468	2,405
Environment and Community Services	16,435	19,842	18,483	16,025
Strategic Resources	21,026	27,294	11,845	12,096
Adult Social Care	516	651	651	318
Total	75,977	100,592	67,149	57,853
Financed by:				
External Sources	21,681	31,520	34,782	34,334
Capital Receipts	43,428	43,428	5,387	6,548
Borrowing	10,868	25,644	26,980	16,971
Total	75,977	100,592	67,149	57,853

# Minimum Revenue Provision (MRP)

- 4.23. This is the minimum amount which must be charged to a local authority's Income and Expenditure Account and set aside to repay debt.
- 4.24. A new statutory duty introduced in 2008 requires the local authority to determine an amount of MRP that it considers to be prudent. Previously local authorities were obliged to set aside a MRP at a fixed rate of 4% of the Capital Financing Requirement (CFR) outstanding at the beginning of each financial year.
- 4.25. Effective from 2008/09 the Council adopted a method of calculating MRP as follows:
  - historic Capital Financing Requirement (debt liability) incurred prior to 1<sup>st</sup> April 2007, and supported borrowing (by grant) since then, is charged at 4%;
  - capital expenditure funded by unsupported borrowing within the debt liability at 31<sup>st</sup> March 2008, and subsequent years, is charged in line with the life of the asset for which the borrowing was undertaken.

# Schools

4.26. Details on Schools Balances are shown in Note 17 to the Core Financial Statements in the Accounts. This shows that there was a net decrease in School Balances during 2008/09 of £3.9m from £9.5m to £5.6m. It reports there were 4 Schools (from 3 at 31 March 2008) with deficit balances at 31 March 2009. These Schools are required to submit plans to the Council demonstrating how these deficits will be overcome.

# **Collection Fund**

4.27. During 2008/09, Council Tax collection rates had an in year final collection rate of 96.24%. There is a surplus on the Collection Fund at the year end of £1.4m. The Council's share of this surplus is £1.2m (83%), and this will be taken into account during the 2010/11 budget setting process.

# Balance Sheet at 31 March 2009

- 4.28. The Statement of Accounts includes a Balance Sheet that sets out the net worth of the Council at the balance sheet date. The following paragraphs give a high level indication of the reason for movements from last year which total a net decrease of £53m.
- 4.29. The Revaluation Reserve represents the increases in the value of assets since 1 April 2008 and it increased by £21.4m during the year. This represents the increased revaluations, the release of revaluation gains on downward revaluations, and the difference between historic and current value depreciation since 1 April 2008.
- 4.30. The Capital Adjustment Account contains the balances on the previous Fixed Asset Restatement Account and the Capital Financing Account and reflects the difference between the cost of fixed assets consumed and the capital financing set aside to pay for them. This account reduced by £29.7m, which is made up of a number of elements, including;
  - Capital receipts financing,
  - Capitalisation direction
  - Application of capital grants,
  - Minimum setting aside of revenue to finance borrowing,
  - An element of capital expenditure which does not result in a fixed asset,
  - Depreciation and impairment charged to services
  - Write down of unidentifiable assets
- 4.31. The Pension Reserve, which balances the Pensions Liability, has increased by £29.3m. This is mainly because of the more unfavourable financial assumptions on 31 March 2009 compared to those at 31 March 2008 used by the actuaries in estimating the liabilities. The deficit on the local government scheme will need to be made good by increased contributions, as assessed by the scheme actuary.
- 4.32. Changes in the revenue related balances arose from a reduction in earmarked reserves of £11.8m and a decrease in schools balances of £3.9m.

# **Reserves and Balances**

4.33. As reported to Council on 25 February 2009, the Director of Strategic Resources is charged with considering the level of Reserves and Balances required by the Council and making recommendations as to the adequacy of the amounts held. At that Budget Meeting, the Council was advised that the minimum level of the General Fund Balance, over the life of the Medium Term Financial Strategy (MTFS) to 2009/10, was £6m each year. The closing balance for 2008/09 of the General Fund was £6m.

# Approval, signing, inspection and audit arrangements - the Accounts and Audit Regulations 2003 (amended 2006)

4.34. The Accounts and Audit Regulations 2003 (amended 2006) govern the approval process for the Accounts. They state that the Accounts "shall be signed by and dated by the person presiding at the Committee" at which they are approved (Regulation 10) and the Auditor will then decide the date from which he will receive questions on and objections to the Accounts. The Accounts will be placed on deposit for public inspection for not less than 20 working days before the date set by the Auditor (Regulation 14).

4.35. At the conclusion of the Audit, the Auditor will issue a report on the Financial Statements and will issue the Audit Certificate for 2008/09. This will be considered at the Audit Committee meeting on 28 September 2009.

# Annual Governance Statement

4.36. The Statement of Accounts includes the Annual Governance Statement. This document was approved by Audit Committee on 2<sup>nd</sup> June 2009.

# Appendices

- 1. Key Lines of Enquiry Financial Reporting.
- 2. Statement of Accounts 2008/09
- 3. Prudential Indicators for 2008/09
- 4. Your Peterborough article and consultation
- 5. Summary of Accounts 2007/08

# 5. CONSULTATION

5.1 Stakeholders were consulted on their views about the Council finances and, in particular, on the merits of publishing an annual report or summary accounts. This showed a clear demand for summary accounts and an annual report in a user friendly format. The 2007/08 summary accounts was provided on the website and is attached at Appendix 5. The consultation is currently being refreshed via a competition in Your Peterborough, see Appendix 6.

# 6. ANTICIPATED OUTCOMES

As set out in the report.

# 7. REASONS FOR RECOMMENDATIONS

The Accounts and Audit Regulations 2003 (amended 2006) require that the Statements of Accounts be prepared to include the statements set out in Regulation 7 and that the signing and approval of the Accounts be undertaken as set out at Regulation 10 of those regulations. Approval of the Accounts is a non-executive function.

# 8. ALTERNATIVE OPTIONS CONSIDERED

The Accounts have been prepared in accordance with the Statement of Recommended Practice (SORP) on Local Authority Accounting and hence alternative options are limited.

# 9. IMPLICATIONS

There are no Human Resource issues arising directly from the recommendations in this report.

# 10. BACKGROUND DOCUMENTS

Budgetary control reports through 2008-09 Council 25 February 2008: Medium Term Financial Strategy This page is intentionally left blank

Appendix 1

Extract from the Comprehensive Area Assessment - Use of Resources http://www.auditcommission.gov.uk/SiteCollectionDocuments/Downloads/uorframework2008updatefeb09.pdf

# Use of Resources Framework

Overall approach and key lines of enquiry May 2008 (updated February 2009)



# Appendix 1 – Themes and key lines of enquiry

### Managing finances

How effectively does the organisation manage its finances to deliver value for money?

1.1 Does the organisation plan its finances effectively to deliver its strategic priorities and secure sound financial health?

### **KLOE focus**

The organisation:

- integrates financial planning with strategic and service planning processes on a medium to long-term basis;
- engages local communities and other stakeholders in the financial planning process;
- manages spending within available resources and is financially sound over the medium term; and
- recognises individual and collective responsibilities for financial management and values and develops financial skills.

# 1.2 Does the organisation have a sound understanding of its costs and performance and achieve efficiencies in its activities?

### **KLOE focus**

The organisation:

- understands its costs, including whole life, transaction and unit costs, the main factors that influence these and how they link to performance;
- takes account of this understanding of its costs and performance in decision making and commissioning; and
- identifies the scope for making efficiencies and is on track to achieve planned efficiencies.

### Appendix 1 - Themes and key lines of enquiry

# 1.3 Is the organisation's financial reporting timely, reliable and does it meet the needs of internal users, stakeholders and local people?

### **KLOE focus**

The organisation:

- produces relevant, timely and reliable financial monitoring and forecasting information;
- uses financial and related performance information to monitor performance during the year;
- produces financial reports that are clear, relevant and concise to support strategic decision making;
- prepares accounts that meet statutory requirements, financial reporting standards and present fairly, or give a true and fair view of, the financial performance and position; and
- publishes reports that provide an objective, balanced and understandable assessment of the organisation's performance in the year.

This page is intentionally left blank

Appendix 2

# PETERBOROUGH



# Statement of Accounts 2008/09



For further copies of this document or questions about it please contact: The Head of Strategic Finance Peterborough City Council Manor Drive Paston Parkway Peterborough PE4 7AJ email: FinanceManagementTeam@peterborough.gov.uk Tel: 01733 384564 www.peterborough.gov.uk

# Peterborough City Council Statement of Accounts 2008/09

# Contents

	Faye
Explanatory Foreword	1
Independent Auditors' Report to the Members of Peterborough City C	ouncil .6
Statement of Responsibilities	8
Statement of Accounting Policies	9
Income and Expenditure Account	
Statement of Movement on General Fund Balance	20
Statement of Total Recognised Gains and Losses	21
Balance Sheet	22
Cash Flow Statement	23
Notes to the Core Financial Statements	24
The Collection Fund and Notes	60
Annual Governance Statement	62
Glossary	83
Your Statement of Accounts	87
Index of Notes to the Core Financial Statements	

Dogo

# Explanatory Foreword

# 1 Background

The Statement of Accounts has been prepared in accordance with statutory requirements, detailed in the Local Government Act 2003, the Accounts and Audit Regulations 2003 and The Code of Practice on Local Authority Accounting in the United Kingdom: A Statement of Recommended Practice 2008 (SORP 2008).

# 2 The Accounts

The Statement of Accounts brings together the major financial statements for the Council for the financial year 2008/09. The core financial statements, along with the notes that accompany them, aim to give a full and clear picture of the financial position of Peterborough City Council. The key contents of the various sections are as follows:

- Explanatory Foreword
- *Statement of Responsibilities* identifies the officer responsible for the proper administration of the Council's finances
- Annual Governance Statement identifies the systems that the Council has in place to ensure that its business is conducted in accordance with the law and proper standards and that public money is safeguarded
- *Statement of Accounting Policies* outlines the accounting policies adopted by the Council
- *Income and Expenditure Account* reports the income and expenditure for all the Council's services in 2008/09, and demonstrates how that cost has been financed from general government grants and income from taxpayers
- Statement of Movement on General Fund Balance this statement adjusts the Income and Expenditure Account balance for those items which do not impact on Council Tax, giving a final General Fund balance as at 31 March 2009
- Statement of Total Recognised Gains and Losses brings together all the gains and losses of the Council
- *Balance Sheet* sets out the overall financial position of the Council at 31 March 2009
- Cash Flow Statement summarises the inflows and outflows of cash arising from transactions with third parties for both revenue and capital purposes in 2008/09
- Notes to the Core Financial Statements the various accounts are supported by technical Notes and by the Statement of Accounting Policies. There is no longer a Housing Revenue Account statement as this account no longer exists.
- *The Collection Fund & Notes* shows the transactions of the Council in relation to Council Tax and National Non-Domestic Rates.

# 3 Revenue Expenditure

The Income and Expenditure Account on page 19 shows the gross revenue expenditure and income together with net expenditure for 2008/09 compared to the net expenditure for 2007/08. The Income and Expenditure Account is analysed by services as laid down in the Best Value Accounting Code of

Practice (BVACOP) issued by the Chartered Institute of Public Finance & Accountancy (CIPFA).

The Council's organisational structure, on which the estimates for the year and budget monitoring during the year are based, do not correlate directly with BVACOP.

The Council monitors its spending against budget regularly throughout the year and reports projected variances to the Cabinet. These reports are based on the Council's organisational structure.

The table below compares the estimated net expenditure to the actual net expenditure based upon the Council's organisational structure. Figures in brackets indicate a favourable variance.

Revenue Expenditure	Budget £000	Actual £000	Variance £000
Chief Executive	7,918	8,457	539
Assistant Chief Executive	9,679	9,608	(71)
Children's Services	46,135	46,120	(15)
City Services	12,218	12,965	747
Environment & Community Services	21,112	21,795	683
Strategic Resources	18,979	16,999	(1,980)
Adult Social Care	38,588	38,544	(44)
Total Council Expenditure	154,629	154,488	( 141)
Transfers to earmarked reserves			141
Surplus / (Deficit) to General Fund Balance			-
General Fund Balance Brought Forward			6,000
General Fund Balance Carried Forward		_	6,000

The financing of the Revenue Expenditure was as follows:

Financed by	£000
Government Grant (Revenue Support Grant)	8,742
Government Grant (Area Based Grant)	9,444
Distribution from National Non Domestic Rates	62,796
Demand on the Collection Fund	56,846
Reserves	16,801
Total Financing	154,629

Budget managers receive detailed budgetary control information each month and most have access to online computerised systems. At departmental level, a monthly report on the budgetary control position for the relevant services is reviewed by each Departmental Management Team.

The Council under spent by £0.14m which was transferred to reserves.

# Balances

At the 31 March 2009, the General Fund working balance of the Council stood at £6m, the same as at the end of 2007/08 in line with the Medium Term Financial Strategy recommendation.

The Schools balances totalled £5.6m at the 31 March 2009, compared to £9.5m at 31 March 2008.

# 4 Capital Expenditure

The main elements of capital expenditure, compared with the final budget after slippage, are shown below.

Capital Expenditure	Budget per MTFS 08-10 £000	2008/09 Budget inc. slippage from 2007/08 £000	Revised Budget at Feb. 09 £000	Outturn £000
Chief Executives	2	128	128	205
Assistant Chief Executives	14,073	17,864	6,720	5,204
Children's Services	22,692	32,508	26,854	21,600
City Services	1,233	2,305	2,468	2,405
Environment and Community Services	16,435	19,842	18,483	16,025
Strategic Resources	21,026	27,294	11,845	12,096
Adult Social Care	516	651	651	318
Total	75,977	100,592	67,149	57,853
Financed by:				
External Sources	21,681	31,520	34,782	34,334
Capital Receipts	43,428	43,428	5,387	6,548
Borrowing	10,868	25,644	26,980	16,971
Total	75,977	100,592	67,149	57,853

Total spending at £57.9m includes accruals of capital expenditure of £1.7m in accordance with proper accounting practices.

The Capital Expenditure was funded by a mixture of grants, contributions, capital receipts, borrowing and directly from revenue.

# 5 Collection Fund

The Collection Fund was established on 1 April 1990 under the legislation that introduced the Community Charge and National Non-Domestic Rates. The Community Charge was replaced by the Council Tax from 1 April 1993. The Council is the Billing Authority and collects precepts for Cambridgeshire Police Authority and Cambridgeshire Fire Authority.

A total of £58.7m was collectable during the year in respect of Council Tax, together with £82.4m in respect of National Non-Domestic Rates.

The surplus on the Collection Fund was £1.4m which is to be distributed between the Council, the Cambridgeshire Fire Authority and the Cambridgeshire Police Authority.

# 6 Pensions

The main statements include entries to show the financial position of the Council's share of the Cambridgeshire Pension Fund. This information has been compiled by the Fund's actuary in accordance with Financial Reporting Standard 17: Retirement Benefits (FRS17).

A change to the 2008 SORP means that derivatives and investments are required to be valued on a 'fair value' basis. Where there is an active market for investments, the bid price is usually the appropriate quoted market price. Prior to the 2008 SORP the mid-market price was used as the basis for valuing

investments. This change has resulted in the Pension liability increasing by  $\pm 1.054$ m in the Council's accounts.

Based on the information supplied by the actuary in compliance with FRS 17, the calculated deficit on the Fund has increased significantly during 2008/09 from the £62.7m in 2007/08 to £92.0m. The change of £29.3m is largely the result of a change in the financial assumptions used by the actuaries in estimating the liabilities at 31 March 2009, compared to those used at 31 March 2008.

The Council's employer's contribution to the Fund was 15.2% in 2008/09. This percentage was reviewed as part of the triennial actuarial valuation in March 2007. Future contributions will depend on demographic factors, investment returns, and changes in the legislation which governs the scheme.

# 7 External Borrowings & Investments

At 31 March 2009, the Council had net borrowings including cash and outstanding interest of  $\pounds 87.8m$  ( $\pounds 78.6m$  in 2007/08).

2007/08		2008/09
£000		£m
(141.3)	Borrowing*	(136.3)
62.7	Investments	48.5
(78.6)	Net Borrowing	(87.8)
. ,	-	

\*New borrowing was £2m, and £6.7m rescheduled (£25m in 2007/08)

# 8 Icelandic Banks

The Council had a total of £3m invested in two Icelandic owned banks which went into administration in October 2008. The investment has been impaired to make its value equal to that expected to be received from the administrators, which is 70p to 80p in the £ for Heritable Bank, and a minimum of 50p in the £ for Kaupthing Singer & Friedlander. Further details can be found in Notes 4 and 31.

# 9 Conclusion

The Statement of Accounts includes a great deal of information on the financial activities of the Council and provides a good insight into the workings of the Council.

The financial pressures facing the Council continue to be challenging, with the impact of the recession and credit crunch, along with service departments continuing to be under increasing resource pressure because of the increased demands on services for Children and Adults, as well as on concessionary fares.

The underlying financial health of the Council has again been maintained in the year. However, services will continue to face financial pressures from rising demand for services and from the need to meet key government targets. The Medium Term Financial Strategy 2008-2011 (MTFS) includes a challenging efficiency agenda. This is required in order to maintain a low Council Tax increase whilst ensuring that front line services receive an appropriate level of funding and that the Council can continue with its ambitious growth agenda. A three year settlement was announced in December 2007 which means that the Council has more certainty over levels of funding for the period of the MTFS than previously.

The financial position of the Council will be constantly monitored and corrective action taken to manage service demands within the resources available, where necessary.

I am extremely grateful to all the finance staff across the Council for the support and enthusiasm which they have brought to the many and challenging tasks they have faced.

I hope readers will find the following pages helpful and interesting in providing an insight into the finances of the Council.

John Harrison Executive Director of Strategic Resources

# Independent Auditors' Report to the Members of Peterborough City Council

Page intentionally left blank for auditor's opinion

Page intentionally left blank for auditor's opinion

# The Council's Responsibilities

The Council is required to:

- make arrangements for the proper administration of its financial affairs and to secure that one of its officers (the Chief Financial Officer) has the responsibility for the administration of those affairs. In this Council, that officer is the Executive Director of Strategic Resources.
- manage its affairs to secure economic, efficient and effective use of resources and safeguard its assets;
- approve the Statement of Accounts.

# Chairman's Certificate

I certify that the Statement of Accounts for the year ended 31 March 2009 was approved at the meeting of the Audit Committee on 29 June 2009.

Signed on behalf of Peterborough City Council:

Chairman of meeting approving the accounts:

Date:

# The Chief Financial Officer's Responsibilities

The Chief Financial Officer is responsible for the preparation of the Council's statement of accounts in accordance with proper practices as set out in the CIPFA / LASAAC Code of Practice on Local Authority Accounting in the United Kingdom ('the Code of Practice').

In preparing this Statement of Accounts, the Chief Financial Officer has:

- selected suitable accounting policies and then applied them consistently;
- made judgements and estimates that were reasonable and prudent; and
- complied with the Code of Practice.

The Chief Financial Officer has also:

- kept proper accounting records which are up to date; and
- taken reasonable steps for the prevention and detection of fraud and other irregularities.

# Chief Financial Officer's Certificate

I certify that the accounts set out on pages 9 to 61 present fairly the financial position of the Council at 31 March 2009 and its income and expenditure for the year ended 31 March 2009.

Executive Director of Strategic Resources

Date:

# Statement of Accounting Policies

# **General Principles**

The Statement of Accounts summarises the Council's transactions for the 2008/09 financial year and its position at the year end 31 March 2009. It has been prepared in accordance with the Code of Practice on Local Authority Accounting in the United Kingdom 2008: A Statement of Recommended Practice (SORP 2008). The accounting convention adopted is historical cost, modified by the revaluation of certain categories of tangible fixed assets.

# Accruals of Income and Expenditure

Revenue and capital transactions are treated on an accruals basis with income and expenditure accounted for in the period in which goods and services are provided / received, whether or not the cash has actually been received or paid.

A number of items are not accrued for, but the effect is not material, e.g. gas bills where four quarterly bills are included, and staff car allowances where twelve months' payments (one month in arrears) are included. In addition, unless where material, no accruals are entered in the accounts for alterations required to Council Tax / Business Rate Bills for the financial year, which have not been actioned in time for year end.

# **Contingent Liabilities**

Contingent liabilities are not shown in the accounting statements, but are disclosed by way of notes where there is a possible obligation which may require a payment or a transfer of economic benefits. Details are shown in Note 50.

# **Government Grants and Contributions**

Whatever the basis of payment, grants are recognised as income at the date that the Council satisfies the conditions of the entitlement to the grant / contribution, ie, that there is reasonable assurance that the monies will be received and the expenditure for when the grant has been given has been incurred. Revenue grants are matched with the expenditure to which they relate. Grants made to finance the general activities of the Council, for example, Revenue Support Grant are recognised at the foot of the Income and Expenditure Account, after Net Operating Expenditure for the period in respect of which they are payable.

Where Capital Grants and contributions are received that are identifiable to fixed assets with a finite useful life, once the asset is operational, the amounts are recognised in the Government Grants Deferred account. The balance is then written down to the relevant service area over the useful life of the asset to offset depreciation charges made for the related assets.

Grants and other contributions are accounted for on an accruals basis and are recognised in the accounting statements when the conditions for their receipt have been met and there is reasonable assurance that the grant or contribution will be received. Certain grants included in the accounts are subject to audit of the final claim.

# **Financial Liabilities**

Financial liabilities are initially measured at fair value and carried at their amortised cost. Annual charges to the Income and Expenditure Account for interest payable are based on the carrying amount of the liability, multiplied by the effective rate of interest for the instrument. This means that for most loans the amount presented in the Balance

Sheet is the outstanding principal repayable and interest charged to the Income and Expenditure Account is the amount payable for the year in the loan agreement.

For three stepped rate loans, the amount charged to revenue is based on the effective interest rate and the difference between that and the cash paid is reversed out in the Statement of the Movement on the General Fund Balance. The carrying amount in the Balance Sheet for all loans includes any outstanding payments or accruals at the end of the year. Previously, these accruals would have been shown within creditors.

Gains and losses on the repurchase or early settlement of borrowing are credited and debited to Net Operating Expenditure in the Income and Expenditure Account in the year of repurchase / settlement.

# **Financial Assets**

Financial assets are classified into two types:

- loans and receivables assets that have fixed or determinable payments but are not quoted in an active market
- available-for-sale assets assets that have a quoted market price and / or do not have fixed or determinable payments

# Loans and Receivables

Loans and receivables are initially measured at fair value and carried at their amortised cost. Annual credits to the Income and Expenditure Account for interest receivable are based on the carrying amount of the asset multiplied by the effective rate of interest for the instrument. For the loans that the Council has made, this means that the amount presented in the Balance Sheet is the outstanding principal receivable and interest credited to the Income and Expenditure Account is the amount receivable for the year in the loan agreement. The carrying amount for the loan includes any interest due but not yet paid, which would previously have been shown as a debtor.

When the Council makes a loan to a voluntary organisation at less than market rates these are called soft loans. When soft loans are made, a loss is recorded in the Income and Expenditure Account for the present value of the interest that will be foregone over the life of the instrument, resulting in a lower amortised cost than the outstanding principal. Interest is credited at a marginally higher effective rate of interest than the rate receivable from the voluntary organisations, with the difference serving to increase the amortised cost of the loan in the Balance Sheet. Statutory provisions require that the impact of soft loans on the General Fund Balance is the interest receivable for the financial year – the reconciliation of amounts debited and credited to the Income and Expenditure Account to the net gain required against the General Fund Balance is managed by a transfer to or from the Financial Instruments Adjustment Account in the Statement of Movement on the General Fund Balance.

Where assets are identified as impaired because of a likelihood arising from a past event that payments due under the contract will not be made, the asset is written down and a charge made to the Income and Expenditure Account.

Any gains and losses that arise on the derecognition of the asset are credited / debited to the Income and Expenditure Account.

# Available-for-sale Assets

Available-for-sale assets are initially measured and carried at fair value. Where the asset has fixed or determinable payments, annual credits to the Income and Expenditure Account for interest receivable are based on the amortised cost of the asset multiplied by the effective rate of interest for the instrument. Where there are no fixed or determinable payments, income (eg, dividends) is credited to the Income and Expenditure Account when it becomes receivable by the Council. Assets are

maintained in the Balance Sheet at fair value. Values are based on the following principles:

- instruments with quoted market prices the market price
- other instruments with fixed and determinable payments discounted cash flow analysis
- equity shares with no quoted market prices independent appraisal of company valuations.

Changes in fair value are balanced by an entry in the Available-for-sale Reserve and the gain / loss is recognised in the Statement of Total Recognised Gains and Losses (STRGL). The exception is where impairment losses have been incurred – these are debited to the Income and Expenditure Account, along with any net gain / loss for the asset accumulated in the Reserve.

Where assets are identified as impaired because of a likelihood arising from a past event that payments due under the contract will not be made, the asset is written down and a charge made to the Income and Expenditure Account.

Any gains and losses that arise on the derecognition of the asset are credited / debited to the Income and Expenditure Account, along with any accumulated gains / losses previously recognised in the STRGL.

Where fair value cannot be measured reliably, the instrument is carried at cost (less any impairment losses).

The Council does not currently have any available for sale assets.

# Intangible Fixed Assets

Expenditure on assets that do not have physical substance but are identifiable and controlled by the Council (e.g. software) is capitalised when it will bring benefits to the Council for more than one financial year. The balance is amortised to the relevant service revenue account over the economic life of the investment to reflect the pattern of consumption of benefits.

# Leases

# Finance Leases

The Council accounts for leases as finance leases when substantially all the risks and rewards relating to the leased property transfer to the Council. Rentals payable are apportioned between:

- a charge for the acquisition of the interest in the property (recognised as a liability in the Balance Sheet at the start of the lease, matched with a tangible fixed asset the liability is written down as the rent becomes payable), and
- a finance charge (debited to Net Operating Expenditure in the Income and Expenditure Account as the rent becomes payable).

Fixed assets recognised under finance leases are accounted for using the policies applied generally to Tangible Fixed Assets, subject to depreciation being charged over the lease term if this is shorter than the asset's estimated useful life.

# **Operating Leases**

Leases that do not meet the definition of finance leases are accounted for as operating leases and these form the majority of the Council's lease arrangements. Rentals payable are charged to the relevant service revenue account on a straight-line basis

over the term of the lease, generally meaning that rentals are charged when they become payable.

The Council's leasing activities are detailed in Notes 0 and 39.

# Council acting as the Lessor

Where the Council acts as lessor, annual rentals are included as revenue income within the accounts of the relevant service and all appropriate disclosures are made within the accounts in full compliance with SSAP21 "Accounting for Leases and Hire Purchase Contracts" and FRS5 "Reporting the Substance of Transactions".

# **Overheads and Support Services**

The cost of overheads and support services are charged to those that benefit from the supply or service in accordance with the Best Value Accounting Code of Practice 2008 (BVACOP). The full cost of overheads and support services are shared between users in proportion to the benefits received, with the exception of:

- Corporate and Democratic Core costs relating to the Council's status as a multifunctional, democratic organisation.
- Non Distributed Costs the cost of discretionary benefits awarded to employees retiring early and any depreciation and impairment losses chargeable on nonoperational properties.

These two cost categories are defined in BVACOP and accounted for as separate headings in the Income and Expenditure Account, as part of Net Cost of Services.

The treatment of Office Accommodation does not strictly comply with BVACOP. The final choice on the basis of location of staff, based on availability, department size etc is taken at a corporate level, outside the direct influence of departments. It is Council policy, therefore, that the costs of the three main office buildings be accumulated and charged to users at a uniform rate per square metre, regardless of actual location.

# Private Finance Initiative (PFI)

PFI contracts are agreements to receive services, where the responsibility for making available the fixed assets needed to provide the services passes to the PFI contractor. Payments made by the Council under a contract are generally charged to revenue to reflect the value of services received in each financial year.

# Prepayments

A prepayment for services receivable under the contract arises when assets are transferred to the control of the PFI contractor, usually at the start of the scheme. The difference between the value of the asset at the date of transfer and any residual value that might accrue to the Council at the end of the contract is treated as a contribution made to the contractor and is accounted for as a prepayment.

The prepayment is written down (charged) to the respective revenue account over the life of the contract to show the full value of services received in each year. However, as the charge is a notional one, it is reversed out in the Statement of Movement on the General Fund Balance to remove any impact on Council Tax or rents.

Dowry payments, made at the start of the contract, which result in lower unitary payments over the life of the contract are accounted for by setting up the contribution (dowry) as a prepayment for services receivable and writing the balance down to revenue over the life of the contract as services are received to reflect their real cost.

# Reversionary Interests

Where control of certain land and buildings is passed over to the PFI contractor, but this property will return to the Council at the end of the scheme (reversionary interest), an assessment is made of the net present value that these assets will have at the end of the scheme (unenhanced) and a reversionary interest asset is created in the Council's Balance Sheet.

As the asset is stated initially at net present value, over the life of the scheme the discount is unwound by earmarking (decreasing) part of the unitary payment to ensure the reversionary interest is recorded at current prices when the interest reverts to the Council.

# Residual Interests

Where assets created or enhanced under the PFI scheme are to pass to the Council at the end of the scheme at a cost less than fair value (including nil), an amount equal to the difference between the fair value and the payment to be made at the end of the contract is built up as a long term debtor over the contract life by reducing the amount of the unitary payment charged to revenue.

# PFI credits

Government Grants received for PFI schemes, in excess of current levels of expenditure, are carried forward as an earmarked reserve to fund future contract expenditure.

# Provisions

Provisions are made where an event has taken place that gives the Council an obligation that probably requires settlement by a transfer of economic benefits, but where the timing of the transfer is uncertain. For instance, the Council may be involved in a court case that could eventually result in the making of a settlement or the payment of compensation.

Provisions are charged to the appropriate service revenue account in the year that the Council becomes aware of the obligation, based on the best estimate of the likely settlement. When payments are eventually made, they are charged to the provision set up in the Balance Sheet. Estimated settlements are reviewed at the end of each financial year – where it becomes more likely than not that a transfer of economic benefits will not now be required (or a lower settlement than anticipated is made), the provision is reversed and credited back to the relevant service revenue account.

Where some or all of the payment required to settle a provision is expected to be met by another party (eg from an insurance claim), this is only recognised as income in the relevant service revenue account if it is virtually certain that reimbursement will be received if the obligation is settled.

Details are shown in Note 41.

# **Provision for Doubtful Debts**

The Balance Sheet figure for Bad Debts is deducted from the total shown for Debtors. The amount of the provision is reviewed each year in the light of the debts which are outstanding, and an assessment is made of the likelihood of recovery based on the nature and age of the debt. Debts are not actually written off until all reasonable steps of recovery have failed and debt is deemed to be unrecoverable.

# Reserves

The Council sets aside specific amounts as reserves for future purposes or to cover contingencies. For each reserve established, the purpose, usage and the basis of transactions has been approved and further information is given in Note 0. Reserves include earmarked reserves set aside for specific policy purposes (e.g. school balances and insurance reserves), whilst the General Fund balance is held for cash flow purposes and as a contingency. Contributions to and from reserves are not shown in service areas, they are created by appropriating amounts in the Statement of Movement on the General Fund Balance. Expenditure to be financed from reserves is charged to the appropriate service area in that year to score against the Net Cost of Service in the Income and Expenditure Account, and therefore still appears as part of the cost of the relevant service.

Certain reserves are kept to manage the accounting process for tangible fixed assets and retirement benefits and they do not represent useable resources for the Council – these reserves are explained in the relevant policies below.

# **Retirement Benefits**

Employees of the Council are members of two separate pension schemes:

- The Teachers Pension Scheme, administered by Capita Teachers' Pensions on behalf of the Department for Children, Schools and Families (DCSF)
- The Local Government Pensions Scheme, administered by Cambridgeshire County Council

Both schemes provide defined benefits to members (retirement lump sums and pensions), earned as employees worked for the Council. However, the arrangements for the Teachers' scheme mean that liabilities for these benefits cannot be identified to the Council. The scheme is therefore accounted for as if it were a defined contributions scheme – no liability for future payments of benefits is recognised in the Balance Sheet and the Children's service's revenue account is charged with the employer's contributions payable to Teachers' Pensions in the year.

# The Local Government Pension Scheme

The Local Government Scheme is accounted for as a defined benefits scheme:

- The liabilities of the Cambridgeshire Pension Fund attributable to the Council are included in the Balance Sheet on an actuarial basis using the projected unit method – i.e. an assessment of the future payments that will be made in relation to retirement benefits earned to date by employees, based on assumptions about mortality rates, employee turnover rates, etc, and projections of projected earnings for current employees.
- Liabilities are discounted to their value at current prices based on the indicative rate of return on a high quality corporate bond as identified by the actuary.
- The assets of the Cambridgeshire Pension Fund attributable to the Council are included in the Balance Sheet at their fair value.
- The change in the net pensions liability is analysed into seven components:
  - current service cost the increase in liabilities as result of years of service earned this year - allocated in the Income and Expenditure Account to the revenue accounts of services for which the employees worked
  - past service cost the increase in liabilities arising from current year decisions whose effect relates to years of service earned in earlier years – charged to

the Net Cost of Services in the Income and Expenditure Account as part of Non Distributed Costs

- interest cost the expected increase in the present value of liabilities during the year as they move one year closer to being paid – charged to Net Operating Expenditure in the Income and Expenditure Account
- expected return on assets the annual investment return on the fund assets attributable to the Council, based on an average of the expected long-term return – recognised in the Income and Expenditure Account in Net Operating Expenditure line.
- gains / losses on settlements and curtailments the result of actions to relieve the Council of liabilities or events that reduce the expected future service or accrual of benefits of employees – charged to the Net Cost of Services in the Income and Expenditure Account as part of Non Distributed Costs
- actuarial gains and losses changes in the net pensions liability that arise because events have not coincided with assumptions made at the last actuarial valuation or because the actuaries have updated their assumptions – charged to the Statement of Total Recognised Gains and Losses
- contributions paid to the Cambridgeshire Pension Fund cash paid as employer's contributions to the pension fund.

Statutory provisions limit the Council to raising Council Tax to cover the amounts payable by the Council to the pension fund in the year. In the Statement of Movement on the General Fund Balance this means that there are appropriations to and from the Pensions Reserve to remove the notional charges for retirement benefits and replace them with actual cash paid to the pension fund and any amounts payable to the fund but unpaid at the year-end.

# Discretionary Benefits

The Council has restricted powers to make discretionary awards of retirement benefits in the event of early retirements. Any liabilities estimated to arise as a result of an award to any member of staff (including teachers) are accrued in the year of the decision to make the award and accounted for using the same policies as are applied to the Local Government Pension Scheme.

# Valuation of Derivatives and Investments

As per the revised Pension SORP, published in July 2007, derivatives are now valued on a fair value basis. Investments are also valued at their fair value and where there is an active market the bid price is usually the appropriate quoted market price; prior to the 2008 SORP the mid-market price was used as the basis for valuing investments.

# Revenue Expenditure Funded from Capital under Statute

Expenditure incurred during the year that may be capitalised under statutory provisions but does not result in the creation of fixed assets has been charged as expenditure to the relevant service revenue account in the year. Where the council has determined to meet the cost of this expenditure from existing capital resources or by borrowing, a transfer to the Capital Adjustment Account then reverses out the amounts charged in the Statement of Movement on the General Fund Balance so there is no impact on the level of council tax.

# Stocks and Work In Progress

Stock levels are reviewed during the course of the year and any obsolete items are written off. Stocks are included in the accounts at average cost price.

Work in progress is valued at the lower of cost or net realisable value and includes an allocation of overheads.

# Tangible Fixed Assets

Tangible fixed assets are assets that have a physical substance and are held for use in the provision of services or for administrative purposes on a continuing basis.

# Recognition

Expenditure on the acquisition, creation or enhancement of fixed assets is capitalised on an accruals basis, provided that it yields benefits to the Council and the services that it provides are for a period of more than one financial year. Expenditure that secures but does not extend the previously assessed standard of performance of the asset (eg. Repair and maintenance) is charged to revenue as it is incurred.

#### Measurement

Assets are initially measured at cost, comprising all expenditure that is directly attributable to bringing the asset into working condition for its intended use. Assets are then carried in the Balance Sheet using the following measurement bases:

- investment properties and assets surplus to requirements lower of net current replacement cost or net realisable value
- dwellings, other land and buildings,- lower of net current replacement cost or net realisable value in existing use
- vehicles, plant and equipment historic cost less depreciation. Plant and machinery associated with buildings is included in the valuation of the buildings. The value at which each category of assets is included in the Balance Sheet is reviewed at the end of each reporting period and where there is reason to believe that its value has changed materially in the period (e.g. obsolescence, physical damage), the valuation is adjusted accordingly.
- infrastructure assets and community assets depreciated historical cost.

Net current replacement cost is assessed as:

- non-specialised operational properties existing use value
- specialised operational properties depreciated replacement cost
- investment properties and surplus assets market value.

Assets included in the Balance Sheet at current value are revalued where there have been material changes in the value, but as a minimum every five years. Increases in valuations are matched by credits to the Revaluation Reserve to recognise unrealised gains. Exceptionally, gains might be credited to the Income and Expenditure Account where they arise from the reversal of an impairment loss previously charged to a service revenue account.

The Revaluation Reserve contains revaluation gains recognised since 1 April 2007 only, the date of its formal implementation. Gains arising before that date have been consolidated into the Capital Adjustment Account.

All fixed assets are shown net of depreciation, the basis of which is set out in Note 21.

Foundation Schools, Voluntary Aided (VA) and Voluntary Controlled (VC) Schools are not shown on the Council's Balance Sheet. Some elements of the VA and VC schools land is still owned by the Council and is shown on the Balance Sheet.

There is a deminimis capital limit of  $\pounds 10,000$  ( $\pounds 2,000$  for schools). Where an asset's value is less than the deminimis limit the value will be reduced to zero on the asset register.

#### Impairment

The values of each category of assets and of material individual assets that are not being depreciated are reviewed at the end of each financial year for evidence of reductions in value. Where impairment is identified, as part of this review or as a result of a valuation exercise, this is accounted for as follows:

- where attributable to the clear consumption of economic benefits the loss is charged to the relevant service revenue account
- otherwise written off against any revaluation gains attributable to the relevant asset in the Revaluation Reserve, with any excess charged to the relevant service revenue account.

Where an impairment loss is charged to the Income and Expenditure Account but there were accumulated revaluation gains in the Revaluation Reserve for that asset, an amount up to the value of the loss is transferred from the Revaluation Reserve to the Capital Adjustment Account.

#### Disposals

When an asset is disposed of or decommissioned, the value of the asset in the Balance Sheet is written off to the Income and Expenditure Account as part of the gain or loss on disposal. Receipts from disposals are recognised in the Income and Expenditure Account as part of the gain or loss on disposal (i.e. netted off against the carrying value of the asset at the time of disposal). Any revaluation gains in the Revaluation Reserve are transferred to the Capital Adjustment Account. Amounts in excess of £10,000 are categorised as capital receipts. A proportion of receipts relating to housing disposals (75% for dwellings, 50% for land and other assets, net of statutory deductions and allowances) is payable to the Government. The balance of receipts is required to be credited to the Usable Capital Receipts Reserve, and can then only be used for new capital investment or set aside to reduce the Council's underlying need to borrow (the capital financing requirement). Receipts are appropriated to the Reserve from the Statement of Movement on the General Fund Balance.

The written-off value of disposals is not a charge against Council Tax, as the cost of fixed assets is fully provided for under separate arrangements for capital financing. Amounts are appropriated to the Capital Adjustment Account from the Statement of Movement on the General Fund Balance.

#### Depreciation

Depreciation is provided for on all fixed assets, except land and non-operational investment properties which are not depreciated, unless there is a lease held on the property of 20 years or less.

Depreciation is charged on a Straight Line Basis over the life of the asset, which is determined at the time of acquisition or revaluation

Where an asset has major components with different estimated useful lives, these are depreciated separately.

Revaluation gains are depreciated, with an amount equal to the difference between current value depreciation charged on assets and the depreciation that would have been chargeable based on their historical cost being transferred each year from the Revaluation Reserve to the Capital Adjustment Account.

## Grants and contributions

Where grants and contributions are received that are identifiable to fixed assets with a finite useful life, the amounts are credited to the Government Grants Deferred Account. The balance is then written down to revenue to offset depreciation charges made for the related assets in the relevant service revenue account, in line with the depreciation policy applied to them.

## Charges to Revenue for Fixed Assets

Service areas, support services and trading accounts are charged with the following amounts to record the real cost of holding fixed assets during the year:

- depreciation attributable to the assets used by the relevant service
- impairment losses attributable to the clear consumption of economic benefits on tangible fixed assets used by the service and other losses where there are no accumulated gains in the Revaluation Reserve against which they can be written off.
- amortisation of intangible fixed assets attributable to the service.

The Council is not required to raise Council Tax to cover depreciation, impairment losses or amortisations. However, it is required to make an annual provision from revenue to contribute towards the reduction in its overall borrowing requirement. The provision is calculated on a prudent basis and in accordance with the Council's Minimum Revenue Provision Policy. Depreciation, impairment losses and amortisations are therefore replaced by revenue provision in the Statement of Movement on the General Fund Balance, by way of an adjusting transaction with the Capital Adjustment Account for the difference between the two.

# Value Added Tax (VAT)

Income and expenditure excludes any amounts related to VAT, as all VAT collected is payable to HM Revenue & Customs and all VAT paid is recoverable from it.

# Income and Expenditure Account

This account summarises the resources that have been generated and consumed in providing services and managing the Council during the last year. It includes all day-today expenses and related income on an accruals basis, as well as transactions measuring the value of fixed assets actually consumed and the real projected value of retirement benefits earned by employees in the year.

2007/08         2008/09           Net         Notes         Gross         Gross         Net           £xpenditure         £000         Service Expenditure         £000         £000         £000           2,031         Central Services to the Public         4,360         (1,466)         2,894           247         Court Services         283         -         283           41,951         Cultural, Environmental, Regulatory & Planning Services         1         61,198         (16,824)         44,374           71,903         Children's & Education Services         2         223,294         (162,369)         60,925           17,670         Highways, Roads & Transport Services         22,211         (7,510)         14,701           2,215         Housing Services         5         71,651         (68,992)         2,659           34,470         Adult Social Care         3         47,110         (8,274)         38,836           -         Exceptional costs – Icelandic Banks         4         1,516         -         1,516           2,167         Corporate & Democratic Core         6,7         8,473         (5,120)         3,353           18,204         Non Distributed Costs         -         (1,278)						
Expenditure         Income         Expenditure         Income         Expenditure           £000         Service Expenditure         £000 </td <td>2007/08</td> <td></td> <td></td> <td></td> <td></td> <td></td>	2007/08					
Expenditure         Expenditure         Income         Expenditure         Expenditure <thexpenditure< th=""> <thexpenditure< th=""> <the< td=""><td></td><td></td><td>Notes</td><td></td><td></td><td></td></the<></thexpenditure<></thexpenditure<>			Notes			
2,031         Central Services to the Public         4,360         (1,466)         2,894           247         Court Services         283         283         283           41,951         Cultural, Environmental, Regulatory & Planning Services         1         61,198         (16,824)         44,374           71,903         Children's & Education Services         2         223,294         (162,369)         60,925           17,670         Highways, Roads & Transport Services         22,211         (7,510)         14,701           2,215         Housing Services         5         71,651         (68,992)         2,659           34,470         Adult Social Care         3         47,110         (8,274)         38,836           -         Exceptional costs – Icelandic Banks         4         1,516         -         1,516           2,167         Corporate & Democratic Core         6,7         8,473         (5,120)         3,353           18,204         Non Distributed Costs         7,280         (298)         6,982           190,858         Net Cost of Services         1,767         (3,925)         (2,158)           (3,094)         Gain on Right to Buy Receipts         -         (1,278)         (1,278)           (3,		e		Expenditure		
247         Court Services         283         -         283           41,951         Cultural, Environmental, Regulatory & Planning Services         1         61,198         (16,824)         44,374           71,903         Children's & Education Services         2         223,294         (162,369)         60,925           17,670         Highways, Roads & Transport Services         22,211         (7,510)         14,701           2,215         Housing Services         5         71,651         (68,992)         2,659           34,470         Adult Social Care         3         47,110         (8,274)         38,836           -         Exceptional costs – Icelandic Banks         4         1,516         -         1,516           2,167         Corporate & Democratic Core         6,7         8,473         (5,120)         3,353           18,204         Non Distributed Costs         7,280         (298)         6,982           190,858         Net Cost of Services         7,280         (270,853)         176,523           Other Operating Costs         -         (1,278)         (1,278)         (2,158)           (3,094)         Gain on Right to Buy Receipts         -         (1,278)         (1,278)           268						
41,951       Cultural, Environmental, Regulatory & Planning Services       1       61,198       (16,824)       44,374         71,903       Children's & Education Services       2       223,294       (162,369)       60,925         17,670       Highways, Roads & Transport Services       22,211       (7,510)       14,701         2,215       Housing Services       5       71,651       (68,992)       2,659         34,470       Adult Social Care       3       47,110       (8,274)       38,836         -       Exceptional costs - Icelandic Banks       4       1,516       -       1,516         2,167       Corporate & Democratic Core       6,7       8,473       (5,120)       3,353         18,204       Non Distributed Costs       7,280       (298)       6,982         190,858       Net Cost of Services       7,280       (298)       6,982         190,858       Net Cost of Services       -       (1,278)       (1,278)         (455)       Loss / (Gain) on disposal of fixed assets       1,767       (3,925)       (2,158)         (3,094)       Gain on Right to Buy Receipts       -       (1,278)       (1,278)         268       Parish Council Precepts       287       -       287	· · · · ·			,	(1,466)	
41,937       Planning Services       1       61,196       (16,024)       44,374         71,903       Children's & Education Services       2       223,294       (162,369)       60,925         17,670       Highways, Roads & Transport Services       22,211       (7,510)       14,701         2,215       Housing Services       5       71,651       (68,992)       2,659         34,470       Adult Social Care       3       47,110       (8,274)       38,836         -       Exceptional costs – Icelandic Banks       4       1,516       -       1,516         2,167       Corporate & Democratic Core       6,7       8,473       (5,120)       3,353         18,204       Non Distributed Costs       7,280       (298)       6,982         190,858       Net Cost of Services       447,376       (270,853)       176,523         Other Operating Costs       -       (1,278)       (1,278)         (3,094)       Gain on Right to Buy Receipts       -       (1,278)       (1,278)         268       Parish Council Precepts       287       -       287         489       Drainage & Flood Levies       515       -       515         5,152       Deficit / (Surplus) on Trading Un	247			283	-	283
17,670         Highways, Roads & Transport Services         22,211         (7,510)         14,701           2,215         Housing Services         5         71,651         (68,992)         2,659           34,470         Adult Social Care         3         47,110         (8,274)         38,836           -         Exceptional costs – Icelandic Banks         4         1,516         -         1,516           2,167         Corporate & Democratic Core         6,7         8,473         (5,120)         3,353           18,204         Non Distributed Costs         7,280         (298)         6,982           190,858         Net Cost of Services         447,376         (270,853)         176,523           Other Operating Costs         -         (1,278)         (1,278)           (3,094)         Gain on Right to Buy Receipts         -         (1,278)         (1,278)           268         Parish Council Precepts         287         -         287           489         Drainage & Flood Levies         515         -         515           5,152         Deficit / (Surplus) on Trading Undertakings 5, 8         19,131         (8,498)         10,633           6,163         Interest Payable & Similar Charges         6,117         -	,	Planning Services	•			· · ·
2,215         Housing Services         5         71,651         (68,992)         2,659           34,470         Adult Social Care         3         47,110         (8,274)         38,836           -         Exceptional costs – Icelandic Banks         4         1,516         -         1,516           2,167         Corporate & Democratic Core         6,7         8,473         (5,120)         3,353           18,204         Non Distributed Costs         7,280         (298)         6,982           190,858         Net Cost of Services         447,376         (270,853)         176,523           0ther Operating Costs         -         (1,278)         (1,278)           (3,094)         Gain on Right to Buy Receipts         -         (1,278)         (1,278)           268         Parish Council Precepts         287         -         287           489         Drainage & Flood Levies         515         -         515           5,152         Deficit / (Surplus) on Trading Undertakings 5, 8         19,131         (8,498)         10,633           6,163         Interest Payable & Similar Charges         6,117         -         5           20         Contribution of Housing Capital Receipts         5         - <t< td=""><td>· · · ·</td><td></td><td>2</td><td>,</td><td> ,</td><td></td></t<>	· · · ·		2	,	,	
34,470         Adult Social Care         3         47,110         (8,274)         38,836           -         Exceptional costs – Icelandic Banks         4         1,516         -         1,516           2,167         Corporate & Democratic Core         6,7         8,473         (5,120)         3,353           18,204         Non Distributed Costs         7,280         (298)         6,982           190,858         Net Cost of Services         447,376         (270,853)         176,523           0ther Operating Costs         -         (1,278)         (1,278)           (455)         Loss / (Gain) on disposal of fixed assets         1,767         (3,925)         (2,158)           (3,094)         Gain on Right to Buy Receipts         -         (1,278)         (1,278)           268         Parish Council Precepts         287         -         287           489         Drainage & Flood Levies         515         -         515           5,152         Deficit / (Surplus) on Trading Undertakings 5, 8         19,131         (8,498)         10,633           6,163         Interest Payable & Similar Charges         6,117         -         5           20         Contribution of Housing Capital Receipts         5         -	· · · · · · · · · · · · · · · · · · ·			,	· · /	
-         Exceptional costs – Icelandic Banks         4         1,516         -         1,516           2,167         Corporate & Democratic Core         6, 7         8,473         (5,120)         3,353           18,204         Non Distributed Costs         7,280         (298)         6,982           190,858         Net Cost of Services         447,376         (270,853)         176,523           Other Operating Costs         -         (1,278)         (2,158)           (455)         Loss / (Gain) on disposal of fixed assets         1,767         (3,925)         (2,158)           (3,094)         Gain on Right to Buy Receipts         -         (1,278)         (1,278)           268         Parish Council Precepts         287         -         287           489         Drainage & Flood Levies         515         -         515           5,152         Deficit / (Surplus) on Trading Undertakings 5, 8         19,131         (8,498)         10,633           6,163         Interest Payable & Similar Charges         6,117         -         6,117           20         Contribution of Housing Capital Receipts         5         -         5           10601         Pension Interest & Expected Return on         9         3,969 <td< td=""><td>· · · · · · · · · · · · · · · · · · ·</td><td>•</td><td>-</td><td>,</td><td>· · /</td><td></td></td<>	· · · · · · · · · · · · · · · · · · ·	•	-	,	· · /	
2,167         Corporate & Democratic Core         6, 7         8,473         (5,120)         3,353           18,204         Non Distributed Costs         7,280         (298)         6,982           190,858         Net Cost of Services         447,376         (270,853)         176,523           0ther Operating Costs         -         (1,278)         (1,278)           (455)         Loss / (Gain) on disposal of fixed assets         1,767         (3,925)         (2,158)           (3,094)         Gain on Right to Buy Receipts         -         (1,278)         (1,278)           268         Parish Council Precepts         287         -         287           489         Drainage & Flood Levies         515         -         515           5,152         Deficit / (Surplus) on Trading Undertakings 5, 8         19,131         (8,498)         10,633           6,163         Interest Payable & Similar Charges         6,117         -         6,117           20         Contribution of Housing Capital Receipts         5         -         5           10611         Pension Interest & Expected Return on         9         3,969         -         3,969           196,114         Net Operating Expenditure         479,167         (288,245)	34,470		-	,	(8,274)	
18,204         Non Distributed Costs         7,280         (298)         6,982           190,858         Net Cost of Services Other Operating Costs         447,376         (270,853)         176,523           (455)         Loss / (Gain) on disposal of fixed assets         1,767         (3,925)         (2,158)           (3,094)         Gain on Right to Buy Receipts         -         (1,278)         (1,278)           268         Parish Council Precepts         287         -         287           489         Drainage & Flood Levies         515         -         515           5,152         Deficit / (Surplus) on Trading Undertakings         5,8         19,131         (8,498)         10,633           6,163         Interest Payable & Similar Charges         6,117         -         6,117           20         Contribution of Housing Capital Receipts to Government Pool         5         -         5           (3,948)         Interest and Investment Income         -         (3,691)         (3,691)         3,969           661         Pension Interest & Expected Return on Assets         9         3,969         -         3,969           196,114         Net Operating Expenditure         479,167         (288,245)         190,922	-	•		,	-	
190,858         Net Cost of Services Other Operating Costs         447,376         (270,853)         176,523           (455)         Loss / (Gain) on disposal of fixed assets         1,767         (3,925)         (2,158)           (3,094)         Gain on Right to Buy Receipts         -         (1,278)         (1,278)           268         Parish Council Precepts         287         -         287           489         Drainage & Flood Levies         515         -         515           5,152         Deficit / (Surplus) on Trading Undertakings         5,8         19,131         (8,498)         10,633           6,163         Interest Payable & Similar Charges         6,117         -         6,117           20         Contribution of Housing Capital Receipts to Government Pool         5         -         5           (3,948)         Interest and Investment Income         -         (3,691)         (3,691)           661         Pension Interest & Expected Return on Assets         9         3,969         -         3,969           196,114         Net Operating Expenditure         479,167         (288,245)         190,922		•	6, 7		• •	
Other Operating Costs         1,767         (3,925)         (2,158)           (455)         Loss / (Gain) on disposal of fixed assets         1,767         (3,925)         (2,158)           (3,094)         Gain on Right to Buy Receipts         -         (1,278)         (1,278)           268         Parish Council Precepts         287         -         287           489         Drainage & Flood Levies         515         -         515           5,152         Deficit / (Surplus) on Trading Undertakings 5, 8         19,131         (8,498)         10,633           6,163         Interest Payable & Similar Charges         6,117         -         6,117           20         Contribution of Housing Capital Receipts to Government Pool         5         -         5           (3,948)         Interest and Investment Income         -         (3,691)         (3,691)           661         Pension Interest & Expected Return on Assets         9         3,969         -         3,969           196,114         Net Operating Expenditure         479,167         (288,245)         190,922		•			· · /	
(455)       Loss / (Gain) on disposal of fixed assets       1,767       (3,925)       (2,158)         (3,094)       Gain on Right to Buy Receipts       -       (1,278)       (1,278)         268       Parish Council Precepts       287       -       287         489       Drainage & Flood Levies       515       -       515         5,152       Deficit / (Surplus) on Trading Undertakings 5, 8       19,131       (8,498)       10,633         6,163       Interest Payable & Similar Charges       6,117       -       6,117         20       Contribution of Housing Capital Receipts       5       -       5         (3,948)       Interest and Investment Income       -       (3,691)       (3,691)         661       Pension Interest & Expected Return on Assets       9       3,969       -       3,969         196,114       Net Operating Expenditure       479,167       (288,245)       190,922	190,858	Net Cost of Services		447,376	(270,853)	176,523
(3,094)       Gain on Right to Buy Receipts       -       (1,278)         268       Parish Council Precepts       287       -       287         489       Drainage & Flood Levies       515       -       515         5,152       Deficit / (Surplus) on Trading Undertakings 5, 8       19,131       (8,498)       10,633         6,163       Interest Payable & Similar Charges       6,117       -       6,117         20       Contribution of Housing Capital Receipts       5       -       5         (3,948)       Interest and Investment Income       -       (3,691)       (3,691)         661       Pension Interest & Expected Return on Assets       9       3,969       -       3,969         196,114       Net Operating Expenditure       479,167       (288,245)       190,922		Other Operating Costs				
268         Parish Council Precepts         287         -         287           489         Drainage & Flood Levies         515         -         515           5,152         Deficit / (Surplus) on Trading Undertakings 5, 8         19,131         (8,498)         10,633           6,163         Interest Payable & Similar Charges         6,117         -         6,117           20         Contribution of Housing Capital Receipts to Government Pool         5         -         5           (3,948)         Interest and Investment Income         -         (3,691)         (3,691)           661         Pension Interest & Expected Return on Assets         9         3,969         -         3,969           196,114         Net Operating Expenditure         479,167         (288,245)         190,922	• • •	Loss / (Gain) on disposal of fixed assets		1,767	(3,925)	
489       Drainage & Flood Levies       515       -       515         5,152       Deficit / (Surplus) on Trading Undertakings 5, 8       19,131       (8,498)       10,633         6,163       Interest Payable & Similar Charges       6,117       -       6,117         20       Contribution of Housing Capital Receipts to Government Pool       5       -       5         (3,948)       Interest and Investment Income       -       (3,691)       (3,691)         661       Pension Interest & Expected Return on Assets       9       3,969       -       3,969         196,114       Net Operating Expenditure       479,167       (288,245)       190,922				-	(1,278)	
5,152       Deficit / (Surplus) on Trading Undertakings       5,8       19,131       (8,498)       10,633         6,163       Interest Payable & Similar Charges       6,117       -       6,117         20       Contribution of Housing Capital Receipts to Government Pool       5       -       5         (3,948)       Interest and Investment Income       -       (3,691)       (3,691)         661       Pension Interest & Expected Return on Assets       9       3,969       -       3,969         196,114       Net Operating Expenditure       479,167       (288,245)       190,922		•			-	
6,163Interest Payable & Similar Charges Contribution of Housing Capital Receipts to Government Pool6,1176,11720Contribution of Housing Capital Receipts to Government Pool5-5(3,948)Interest and Investment Income Pension Interest & Expected Return on Assets-(3,691) 3,969(3,691)661Pension Interest & Expected Return on Assets93,969-3,969196,114Net Operating Expenditure479,167(288,245)190,922		0			-	
20Contribution of Housing Capital Receipts to Government Pool5-5(3,948)Interest and Investment Income-(3,691)(3,691)661Pension Interest & Expected Return on Assets93,969-3,969196,114Net Operating Expenditure479,167(288,245)190,922	· · ·	Deficit / (Surplus) on Trading Undertakings	5, 8		(8,498)	
20         to Government Pool         5         -         5           (3,948)         Interest and Investment Income         -         (3,691)         (3,691)           661         Pension Interest & Expected Return on Assets         9         3,969         -         3,969           196,114         Net Operating Expenditure         479,167         (288,245)         190,922	6,163			6,117	-	6,117
661         Pension Interest & Expected Return on Assets         9         3,969         -         3,969           196,114         Net Operating Expenditure         479,167         (288,245)         190,922	20	• • •		5	-	5
001         Assets         9         3,909         -         3,909           196,114         Net Operating Expenditure         479,167         (288,245)         190,922	(3,948)	Interest and Investment Income		-	(3,691)	(3,691)
	661	•	9	3,969	-	3,969
	196,114	Net Operating Expenditure	-	479,167	(288,245)	190,922
Sources of Finance		Sources of Finance				
(12,013) General Government Grants 10 (19,451)	(12,013)	General Government Grants	10			(19,451)
(55,183) Distribution from national non-domestic rates (62,796)			tes			(62,796)
(56,026) Demand on Collection Fund (56,846)	(56,026)	Demand on Collection Fund				(56,846)
72,892 Total: Deficit / (Surplus) for the year 51,829	72,892	Total: Deficit / (Surplus) for the year				51,829

# Statement of Movement on General Fund Balance

The Income and Expenditure Account shows the Council's actual financial performance for the year, measured in terms of the resources consumed and generated over the last twelve months. However, the Council is required to raise Council Tax on a different accounting basis, the main differences being:

- Capital investment is accounted for as it is financed, rather than when the fixed assets are consumed.
- The payment of a share of housing capital receipts to the Government scores as a loss in the Income and Expenditure Account, but is met from the usable capital receipts balance rather than Council Tax.
- Retirement benefits are charged as amounts become payable to pension funds and pensioners, rather than as future benefits are earned.

The General Fund Balance compares the Council's spending against the Council Tax that it raised for the year, taking into account the use of reserves built up in the past and contributions to reserves earmarked for future expenditure.

This reconciliation statement summarises the differences between the outturn on the Income and Expenditure Account and the General Fund Balance.

£00072,892(Surplus) / Deficit on the Income & Expenditure Account for the year(73,958)Net contribution to / from the General Fund Balance for the year(1,066)(Increase) / Decrease in General Fund Balance for the Year(14,420)General Fund Balance brought forward(15,486)General Fund Balance carried forwardAmount of General Fund Balance held by Governors under	2008/09
(73,958)       Net contribution to / from the General Fund Balance for the year       16         (1,066)       (Increase) / Decrease in General Fund Balance for the Year       16         (14,420)       General Fund Balance brought forward	£000
(1,066)(Increase) / Decrease in General Fund Balance for the Year(14,420)General Fund Balance brought forward(15,486)General Fund Balance carried forward	51,829
(14,420) General Fund Balance brought forward (15,486) General Fund Balance carried forward	(47,921)
(15,486) General Fund Balance carried forward	3,908
Amount of Conoral Fund Palance hold by Covernors under	(15,486)
Amount of General Fund Balance held by Governors under	(11,578)
Amount of General Fund Balance held by Governors under	
9,486 Schemes to finance schools 17	5,578
6,000 Amount of General Fund Balance generally available for new expenditure	6,000
15,486	11,578

# Statement of Total Recognised Gains and Losses

This statement brings together all the gains and losses of the Council for the year and shows the aggregate increase in its net worth. In addition to the surplus generated on the Income and Expenditure Account, it includes gains and losses relating to the revaluation of fixed assets and re-measurement of the net liability to cover the cost of retirement benefits.

2007/08 £000	Not	e 2008/09 £000
72,892	Deficit on the Income & Expenditure Account for the year	51,829
(51,002) (33,903) 930 7,473	(Surplus) / Deficit arising from revaluation of fixed assets Actuarial (gains) / losses on pension fund assets & liabilities 9 Decrease / (Increase) in Collection Fund Balance Writing out of unidentified assets	(22,579) 25,423 (1,182) -
(3,610)	Total recognised (gains) / losses for the year	53,491

# **Balance Sheet**

31 Marc	h 2008		Notes	31 Mar	ch 2009
£000	£000			£000	£000
1,673	1,673	Intangible Fixed Assets	18	1,939	1,939
		Tangible Fixed Assets	19-27		
		Operational Assets			
211,608		Other Land and Buildings		219,571	
12,655		Vehicles, Plant and Equipment		13,402	
87,209		Infrastructure Assets		96,765	
2,631		Community Assets		2,836	
		Non-operational Assets			
51,415		Investment Properties		55,819	
15,222		Surplus Assets		10,398	
11,233	391,973	Assets under Construction		9,453	408,244
	393,646			·	410,183
	,	Other Long Term Assets			,
8,326		Long-Term Investments	28	7,205	
3,836		Long-Term Debtors	28	2,135	
28,477	40,639	PFI Deferred Consideration	32	29,305	38,645
,	434,285		-	- ,	448,828
		Current Assets			,
581		Stocks and Work in Progress	34	555	
53,714		Debtors	35	37,366	
54,331		Short Term Investments	28	41,290	
-	108,626	Cash and Bank	28	1,333	80,544
	542,911			.,	529,372
	0.2,011	Current Liabilities			020,072
(25,546)		Short Term Borrowing	28	(18,345)	
(71,484)		Creditors	36	(78,289)	
(4,079)	(101,109)	Cash & Bank	28	(10,200)	(96,634)
(1,010)	441,802	Total Assets Less Current Liabilities			432,738
	111,002				
(115,778)		Long Term Borrowing	28	(117,939)	
(1,072)		Long Term Liability	37	(1,035)	
(62,709)		Pension Fund Assets	9	(92,007)	
(75,549)		Grants and Contributions Deferred	40	(87,994)	
(1,657)	(256,765)	Provisions	41	(2,217)	(301,192)
	185,037	Total Assets less Liabilities		, , , , , , , , , , , , , , , , ,	131,546
-					
	44,981	Revaluation Reserve	42		66,378
	164,050	Capital Adjustment Account	43		134,311
	10	Usable Capital Receipts	44		-
	600	Deferred Capital Receipts	45		595
	(524)	Financial Instrument Adjustment Account	46		(1,855)
	23,137	Specific Reserves	47		11,358
	(62,709)	Pension Fund Reserve	9		(92,007)
	9,486	School Balances	17		5,578
	6,000	General Fund Balance			6,000
	6	Collection Fund Balance			1,188
-	185.037	Total Net Worth			131,546
-	- /				,

# Cash Flow Statement

This accounting statement summarises the inflows and outflows of cash arising from transactions with third parties for revenue and capital purposes in respect of the Council as a whole. It therefore excludes internal transfers between accounts for items such as recharges between departments. See Note 48 for details.

2007	//08		2008	B/ <b>09</b>
£000	£000		£000	£000
		Revenue Activities		
		Cash Outflows:		
177,665		Employees	185,101	
10,937		Major Precepts	11,460	
250,922		Other Operating Costs	234,131	
75,826		NNDR Pool Payment	80,285	
48		Capital Receipts Pooling	5	
45,519	560,917	Housing Benefit Paid	48,241	559,223
		Cash Inflows:		
(4,804)		Rents	(4,824)	
(56,921)		Council Tax Income	(57,950)	
(55,183)		Non Domestic Rate Income from Pool	(62,796)	
(9,261)		Revenue Support Grant	(8,742)	
(53,891)		DWP Grants for Rebates	(61,144)	
(173,707)		Other Government Grants	(188,581)	
(37,576)		Cash for Goods and Services	(33,839)	
(69,752)		NNDR Income	(79,399)	
(87,024)	(548,119)	Other Operating Cash Receipts	(76,224)	(573,499)
	12,798	Net Revenue Activities		(14,276)
-	,	Servicing of Finance		
		Cash Outflows:		
5,426		Interest Paid	6,143	
2		Interest on Finance Leases	1	
		Cash Inflows:		
(3,675)		Interest Received	(4,065)	
	1,753			2,079
-	,	Capital Activities		
		Cash Outflows:		
50,458		Purchase of Fixed Assets	40,405	
17,574		Other Capital Cash Payments	16,748	
2,863		Long Term Investments	-	
_,		Cash Inflows:		
(11,655)		Sale of Fixed Assets	(7,749)	
(6,054)		Other Capital Cash Receipts	(948)	
(34,869)		Capital Grants Received	(33,900)	
	18,317		· · · · · /	14,556
	32,868	Net Cash (Inflow) / Outflow before Financing		2,359
	52,000	Management of Liquid Resources		2,000
(2,250)		Net increase in Short Term Deposits	(11,893)	
3,000		Net increase in Long Term Deposits	(1,018)	
0,000		Financing	(1,010)	
		Cash Outflows:		
-		Repayment of Amounts Borrowed	13,885	
11		Capital Element of Finance Leases	10,000	
		Cash Inflows:	14	
(25,000)	(24,239)	New Loans Raised	(8,757)	(7,771)
(20,000)	8,629	Decrease / (Increase) in Cash	(0,101)	(5,412)

# Notes to the Core Financial Statements

# 1 The Building Control Trading Account

The Local Authority Building Control Regulations require the disclosure of information regarding the setting of charges for the administration of the building control function. The Council sets charges for work carried out in relation to building regulations with the aim of covering all costs incurred. However, certain activities performed by the Building Control Unit cannot be charged for, such as providing general advice and liaising with other statutory authorities. The statement below shows the total cost of operating the building control unit divided between the chargeable and non-chargeable activities.

This income and expenditure is shown within Cultural, Environmental and Planning Services line on the Income and Expenditure Account.

	2007/08				2008/09	
Chargeable	Non- Chargeable	Total	Service	Chargeable	Non- Chargeable	Total
£000	£000	£000	Expenditure:	£000	£000	£000
304	149	453	Employees	270	165	435
19	10	29	Premises	18	11	29
23	3	26	Transport	19	2	21
30	14	44	Supplies / Services	32	21	53
69	24	93	Support Costs	67	24	91
445	200	645	Total Expenditure	406	223	629
(431)	(37)	(468)	Income	(386)	(28)	(414)
14	163	177	Deficit	20	195	215

# 2 Dedicated Schools Grant (DSG)

From 2006/07, the arrangements for government support for the funding of schools changed. Funding for Schools related activities was transferred away from Local Authorities and directed into a specific grant from the Department for Children, Schools and Facilities (DCSF) known as the Dedicated Schools Grant (DSG). This grant has been recognised against the Children's & Education Services line in the Income and Expenditure Account.

In 2008/09, the Council received a DSG allocation of £108,744,000. Details of the deployment of DSG receivable for 2008/09 are shown on the table overleaf.

The DSG is ring-fenced and can only be applied to meet expenditure properly included in the Schools Budget. The Schools Budget includes elements for a restricted range of services provided on a Council-wide basis and for the Individual Schools Budget, which is divided into a budget share for each school. Over and underspends on the two elements are required to be accounted for separately.

The Central Expenditure overspend of £6k has been carried forward to 2009/10 and will be the first call on the DSG in 2009/10. The Individual Schools Budget element is carried forward as part of individual schools balances.

2007/08 Total	Schools Budget Funded by Dedicated Schools Grant	Central Budget	2008/09 Individual Schools Budget	Total
£000		£000	£000	£000
(106,402)	Original grant allocated to Schools Budget for the current year in the Council's budget	(13,870)	(94,874)	(108,744)
(106,402)	DSG receivable for the year	(13,870)	(94,874)	(108,744)
104,241 (2,161) 750	Actual expenditure for the year Over / (Under)spend for the year Use of Schools Reserves	<u>    14,000                              </u>	<u>98,782</u> 3,908 -	<u>112,782</u> 4,038 -
1,026	Use of closed school reserves	-	-	-
(385)	Over / (Under)spend carried forward	130	3,908	4,038
(9,225) (9,610)	Balances carried forward Total balances carried forward	(124) <b>6</b>	(9,486) <b>(5,578)</b>	(9,610) <b>(5,572)</b>

#### 3 Pooled Funds & Similar Arrangements

From 1 April 2004, the Council formed a partnership under Section 31 of the Health Act 1999 (superseded by Section 75 of the National Health Service Act 2006) whereby the Council has pooled its budget for Adult Social Care (ASC) with the North and South Peterborough Primary Care Trusts (now merged to form Peterborough Primary Care Trust (PPCT)).

The purpose of the Partnership is to provide a robust framework within which the PPCT is the lead commissioner and integrated provider of Health Services and Social care services for adults in Peterborough. An annual agreement is produced which sets out the Council's contribution to the Pool, the level of performance that the PPCT aims to deliver across a range of ASC performance indicators and key service developments that the PPCT will take forward that are either wholly, or partly, ASC.

The Council's contributions are shown within the Adult Social Care line in the Income and Expenditure Account on page 19. The memorandum account on the following page shows total expenditure and income for the pooled fund.

2007/08		2008/09
£000	Gross Funding	£000
(168,157)	Peterborough PCT	(185,445)
(32,123)	Peterborough City Council Pool Contribution	(36,899)
(4,801)	Peterborough City Council - Grants	(3,136)
(4,284)	Income from other Organisations	(2)
(209,365)	Total Gross Funding	(225,482)
134,354	NHS Commissioning	139,370
67,189	Provision of Services	68,438
10,896	Corporate Services	15,275
1,212	Public Health	1,470
213,651	Total Expenditure	224,553
4,286	Actual Over / (Under) spending	(929)
(4,286)	Overspending met by PPCT non Pooled Slippage	<u> </u>

# 4 Exceptional Costs – Icelandic Banks

Early in October 2008, the Icelandic banks Landsbanki, Kaupthing and Glitnir collapsed and the UK subsidiaries of the banks, Heritable and Kaupthing Singer and Friedlander went into administration. The Council had £3m deposited across two of these institutions, with varying maturity dates and interest rates as follows:

Date Invested	Maturity Date	Amount Invested	Interest Rate	Carrying Amount	Impairment
mvested	Duto	£000	Trate	£000	£000
02/04/07	02/04/09	1,000	6.07%	1,061	326
03/04/07	03/04/09	2,000	5.90%	2,117	1,190
		3,000		3,178	1,516
	Invested 02/04/07	Invested         Date           02/04/07         02/04/09	Date         Maturity         Invested         Invested         function           02/04/07         02/04/09         1,000         1,000           03/04/07         03/04/09         2,000	Date         Maturity         Invested         Interest           Invested         Date         £000         Rate           02/04/07         02/04/09         1,000         6.07%           03/04/07         03/04/09         2,000         5.90%	Date         Maturity         Invested         Invested         Amount           Invested         Date         £000         Rate         £000           02/04/07         02/04/09         1,000         6.07%         1,061           03/04/07         03/04/09         2,000         5.90%         2,117

The carrying amounts of the investments included in the balance sheet have been calculated using the present value of the expected repayments, discounted using the investment's original interest rate.

All monies within these institutions are currently subject to the respective administration and receivership processes. The amounts and timing of payments to depositors such as the Council will be determined by the administrators / receivers.

Interest credited to the Income and Expenditure Account in respect of the investments is as follows:

Credited 2007/08	Cash Received 2007/08	Credited 2008/09	Cash Received 2008/09
£000	£000	£000	£000
61	-	61	61
118	-	118	118
179	-	179	179
	2007/08 £000 61 118	Credited         Received           2007/08         2007/08           £000         £000           61         -           118         -	Credited         Received         Credited         Credited         Credited         2008/09           £000         £000         £000         £000         £000         £011           61         -         61         118         1

The current situation with regards to recovery of the sums deposited varies between each institution. Based on the latest information available, and guidance from CIPFA, the Council has applied an impairment adjustment for the deposits, and has taken the action outlined below. As the available information is not definitive as to the amounts and timings of payments to be made by the administrators / receivers, it is likely that further adjustments will be made to the accounts in future years.

# Heritable Bank

Heritable Bank is a UK registered bank under Scots law. The company was placed in administration on 7 October 2008. The creditor progress report issued by the administrators Ernst and Young, dated 17 April 2009, outlined that the return to creditors was projected to be 80p in the £ by end 2012, with the first dividend payment of 15p in the £ due in the summer of 2009. The Council has, therefore, recognised an impairment based on it recovering 80p in the £. It is anticipated that there will be some front loading of these repayments and that a final sale of assets will take place after the books have been run down to the end of 2012. Therefore, in calculating the impairment, the Council has made the following assumptions regarding the timing of recoveries:

<ul> <li>July 2009 – 15%</li> </ul>	<ul> <li>July 2011 – 15%</li> </ul>	<ul> <li>July 2013 – 10%</li> </ul>
-------------------------------------	-------------------------------------	-------------------------------------

• July 2010 – 30% • July 2012 – 10%

Recoveries are expressed as a percentage of the Council's claim in the administration, which includes interest accrued up to 6 October 2008.

# Kaupthing Singer and Friedlander Ltd

The creditor progress report issued by the administrators Ernst and Young, dated 17 April 2009, outlined that the return to creditors was projected to be a minimum of 50p in the £ but no timescale is indicated. The administrator indicated that the estimate could be lower or higher if significant issues arose; the 50p in the £ stated is therefore the best estimate within a range of possible amounts. The first dividend payment of 10p in the £ minimum is due in the summer of 2009. The Council has recognised an impairment based on it recovering 50p in the £ up to October 2012 (the date when the High Court has permitted the administration to be extended to).

In calculating the impairment the Council has therefore made the assumption that the remaining 40% recovery will be split evenly between December 2009, December 2010, December 2011 and October 2012.

Recoveries are expressed as a percentage of the Council's claim in the administration, which includes interest accrued up to 7 October 2008.

#### Impairment Loss

The calculated impairment loss recognised in the Income and Expenditure Account in 2008/09 is £1.516m and has been treated as an exceptional item. It has been derived by discounting the assumed cash flows at the effective interest rate of the original deposits in order to recognise the anticipated loss of interest to the Council until monies are recovered.

Adjustments to the assumptions will be made in future accounts as more information becomes available.

The Council has taken advantage of the Capital Finance Regulations to defer the impact of the impairment on the General Fund, and a sum of  $\pounds$ 1.337m has been transferred to the Financial Instruments Adjustment Account. The balance of  $\pounds$ 0.178m relates to interest which has been borne in full by the General Fund.

# 5 Provision for Bad Debt & Doubtful Debts

Housing Services and Trading Undertakings lines in the Income and Expenditure Statement include the increases to the general bad debt provision of £200,000 and £150,000 respectively (Corporate & Democratic Core, £154,000 increase in 2007/08).

# 6 Members' Allowances

Under the Local Authorities (Members' Allowances) (Amendment) Regulations 2003 the Council has to publish within its area the total sums paid to each member of the Council. The total value paid in 2008/09 was £627,814 (£600,668 in 2007/08).

# 7 Audit and Inspection Fees

The following fees were payable arising from the 2008/09 accounts. The inspection fees were payable to the Audit Commission and the audit fees payable to PricewaterhouseCoopers.

2007/08		2008/09
£000		£000
324	Fees payable with regard to external audit services carried out by the appointed auditor	288
51	Fees payable in respect of statutory inspection	25
80	Fees payable for the certification of grant claims and returns *	70
26	Fees payable in respect of other services provided by the appointed auditor **	-
481	Total	383

- \* The 2007/08 figure stated for Fees payable in relation to the certification of grant claims and returns was estimated. The actual figure was £70,000.
- \*\* The other fees payable were in respect of business process mapping and whole of government accounts.

# 8 Trading Operations

Financial results were:

2007/08			2008/09	
Deficit/ (Surplus)	)			
Restated		Expenditure	Income D	eficit /(Surplus)
£000		£000	£000	£000
	Properties:			
(1,524)	Industrial	885	(2,153)	(1,268)
(1,491)	Commercial	697	(1,532)	( 835)
(134)	Market	368	(466)	( 98)
(3,149)	Total for Properties	1,950	(4,151)	(2,201)
	City Services			
(124)	Building Cleaning	915	(956)	(41)
280	Building Maintenance	5,101	(4,986)	<b>115</b>
142	Catering	1,887	(1,584)	303
(63)	Grounds Maintenance	2,752	(2,971)	(219)
47	Refuse Collection	3,697	(3,586)	111
123	Street Cleaning	2,819	(3,145)	(326)
(88)	Vehicle Maintenance	1,017	(1,041)	(24)
2,126	Other	8,399	(5,339)	3,060
-	Inter Departmental Adjustment	(20,385)	20,385	0
2,443	Total for City Services	6,202	(3,223)	2,979
	Total for Other Traded Services	<b>987</b>	(1,124)	( 137)
(706)	Sub Total	9,139	(8,498)	641
5,858	Capital Charges Adjustment	9,992	-	9,992
5,152	Total	19,131	(8,498)	10,633

In addition to the Market, the Council owns 206 shops, commercial and industrial units throughout the City. Following the introduction of the Best Value regime the requirements to produce accounts under the previous Compulsory Competitive Tendering (CCT) were reviewed. The City Services department, formerly Contract Services, remains the trading arm of the Council and the contracts awarded were

based upon competitive tender with the private sector and as such are included in the previous table. The figures include a final adjustment for inter departmental work which is necessary to avoid double counting within the Income and Expenditure Account.

# 9 Retirement Benefits Local Government Pension Scheme

# **Participation in Pension Schemes**

In accordance with Financial Reporting Standard No. 17 – Retirement Benefits (FRS 17) the Council is required to disclose certain information concerning assets, liabilities, income and expenditure related to pension schemes for its employees. The Council participates in two formal schemes, the Local Government Pension Scheme, a defined benefits scheme, and the Teachers' Scheme. The Council is not required to record information relating to the Teachers' Scheme as the liability for payment of pensions rests ultimately with the Teachers' Pension Agency.

# Change of accounting policy

Under the 2008 SORP the Council has adopted the amendment to FRS17, *Retirement benefits*. As a result, quoted securities held as assets in the defined benefit pension scheme are now valued at bid price rather than mid-market value. The effect of this change is that the value of the scheme assets at 31 March 2008 has been restated from £210.7m to £209.7m, a decrease of £1m, resulting in an increase of the pension deficit of £1m (31 March 2008 decrease of £29.6m). Current and prior year surplus have been unaffected by this change.

# Local Government Pension Scheme

# **Transactions Relating to Retirement Benefits**

The costs of retirement benefits are recognised in the Net Cost of Service when they are earned by employees, rather than when the benefits are eventually paid as pensions. However, the charge against Council Tax is based on the cash payable in the year, so the real cost of retirement benefits is reversed out in the Statement of Movement on General Fund Balance.

The following transactions have been made in the Income and Expenditure Account and the Statement of Movement on General Fund Balance during the year:

2007/08		2008/09
£000	Income and Expenditure Account	£000
	Net Cost of Services:	
12,877	Current Service Cost	9,379
34	Past Service Costs	2,779
440	Curtailment and settlement	1,342
	Net Operating Expenditure:	
(17,572)	Expected Return on Employer Assets	(15,138)
18,233	Interest on Pension Scheme Liabilities	19,107
14,012	Net Charge to the Income and Expenditure Account	17,469
	Statement of Movement in the General Fund Balance	
(14,012)	Reversal of net charges made for retirement benefits in accordance with FRS17	(17,469)
	Actual Amount charged against the General Fund Balance for	
	pensions in the year:	
11.838	Employers' contributions payable to scheme	13.594

In addition to the recognised gains and losses included in the Income and Expenditure Account, actuarial gains and losses of £25.4m (gain of £33.9m 2007/08) were included in the Statement of Total Recognised Gains and Losses.

# Assets and Liabilities in Relation to Retirement Benefits

Reconciliation of present value of the scheme liabilities:

31 March 20	08 3	1 March 2009
£000	Reconciliation of Present Value of Scheme Liabilities	£000
332,633	Opening Liability at 1st April	271,800
12,877	Current Service Cost	9,379
18,233	Interest Cost	19,107
4,283	Contributions by Scheme Participants	4,807
(90,150)	Actuarial (Gains) / Losses	(31,692)
-	Actuarial Loss relating to bid-price adjustment	1,054
440	Losses on Curtailments	1,342
34	Past Service Costs	2,779
(6,550)	Benefits Paid	(6,984)
271,800	Closing Liability at 31st March	271,592

31 March 20	08 ::	81 March 2009
£000	Reconciliation of the Fair Value of the Scheme Assets	£000
238,047	Opening Value at 1st April	209,091
17,572	Expected Rate of Return on Assets	15,138
(56,099)	Actuarial Gains / (Losses)	(56,061)
11,838	Employer Contributions	13,594
4,283	Contributions by Scheme Participants	4,807
(6,550)	Benefits Paid	(6,984)
209,091	Closing Fair Value of Scheme Assets at 31st March	179,585
	-	

The expected return on scheme assets is determined by considering the expected returns available on the assets underlying the current investment policy. Expected yields on fixed interest investments are based on gross redemption yields as at the Balance Sheet date. Expected returns on equity investments reflect long-term real rates of return experienced in the respective markets.

#### **Scheme History**

	2004/05	2005/06 As Re:	2006/07 stated	2007/08	2008/09
	£000	£000	£000	£000	£000
Fair Value of Assets in the Scheme	168,041	214,040	238,047	209,091	179,585
Present Value of Liabilities	(263,172)	(326,555)	(333,687)	(272,854)	(271,592)
Surplus/(Deficit) in scheme	(95,131)	(112,515)	(95,640)	(63,763)	(92,007)

The liabilities show the underlying commitments that the Council has in the long run to pay retirement benefits. The total liability of  $\pounds$ 92m has an impact on the net worth of the Council as recorded in the Balance Sheet, resulting in a negative overall balance of  $\pounds$ 397,826.

However, statutory arragements for funding the deficit mean that the financial position of the Council remains healthy as the deficit on the local government scheme will be made good by increased contributions over the remaining working life of employees, as assessed by the scheme actuary.

The total contributions expected to be made to the Local Government Pension Scheme by the council in the year to 31 March 2010 is £12.5m.

# **Basis for Estimating Assets and Liabilities**

Liabilities are valued on an actuarial basis using the projected unit method, an estimate of the pensions that will be payable in future years dependent on assumptions about mortality rates, salary levels, etc. The Fund liabilities have been assessed by Hymans Robertson, the independent actuaries to the Pension Fund.

The principal assumptions used by the actuary have been:

31 March 2	008 31	March 2009
	Long-term expected rate of return on assets in the scheme	
7.7%	Equity Investments	7.0%
5.7%	Bonds	5.6%
5.7%	Property	4.9%
4.8%	Cash	4.0%
	Mortality Assumptions	
	Longevity at 65 for Current Pensioners:	
19.6 years	Men	19.6 years
22.5 years	Women	22.5 year
-	Longevity at 65 for Future Pensioners:	-
20.7 years	Men	20.7 year
23.6 years	Women	23.6 year
-	Financial Assumptions	-
3.6%	Rate of inflation / Pension increase rate	3.1%
5.1%	Rate of increase in salaries	4.6%
7.0%	Expected return on assets	6.3%
	Rate for discounting scheme liabilities	6.9%
25.0%	<b>U</b>	25.0%

The Local Government Pension Scheme's assets consist of the following categories, by proportion of the total assets held:

31 March 2008		Long Term Return	31 March 2009
%		%	%
	Equity investments	7.0	64
13	Bonds	5.6	17
12	Property	4.9	10
5	Cash	4.0	9
100	Total		100

#### History of Experienced Gains and Losses

The actuarial gains identified as movements on the Pensions Reserve in 2008/09 can be analysed into the following categories, measured as absolute amounts and as a percentage of assets or liabilities at 31 March 2009:

004/05	2005/06	2006/07	2007/08	2008/09
	<ul> <li>As Restat</li> </ul>	ted ——		
%	%	%	%	%
5.29	14.08	0.94	(26.75)	(31.15)
(7.27)	(0.07)	0.14	12.98	0.16
	5.29	% % 5.29 14.08	5.29 14.08 0.94	%         %         %           5.29         14.08         0.94         (26.75)

#### **Teachers Pension Scheme**

Teachers employed by the Council are members of the Teachers' Pension Scheme, administered by Capita Teacher's Pensions. It provides teachers with defined benefits upon their retirement, and the Council contributes towards the costs by making contributions based on a percentage of members' pensionable salaries.

In 2008/09 the Council paid £7.6m, representing 14.1% of Teachers' pensionable pay, in respect of teachers' pensions to the Teachers' Pension Agency who manage the Teachers' Pension Fund on a national basis, (£7.6m and 14.1% for 2007/08).

The scheme is a defined benefit scheme. Although the scheme is unfunded, Teachers' Pensions use a notional fund as the basis for calculating the employers' contribution rate paid by local education authorities. However, it is not possible for the Council to identify a share of the underlying liabilities in the scheme attributable to its own employees. For the purposes of this Statement of Accounts, it is therefore accounted for on the same basis as a defined contribution scheme.

The Council is responsible for all pension payments relating to added years benefits it has awarded on a discretionary basis to former employees together with the related annual increases. In 2008/09 these amounted to £0.3m for teachers, representing 0.5% of teachers' pensionable pay.

#### **10** General Government Grants

The Council receives a number of grants that contribute the General Government Grants line in the Sources of Finance section in the Income and Expenditure Account. The following table shows the breakdown of grants and the associated values.

Area Based Grant increased local authorities' flexibility over the use of their mainstream resources, by nationally moving over £4bn of grants into the new non-ring fenced Area Based Grant (ABG). This general grant is allocated according to specific policy criteria rather than general formulae. Councils are free to use all of this non-ring fenced funding as they see fit to support the delivery of local, regional and national priorities in their areas.

2007/08		2008/09
£000		£000
9,261	Revenue Support Grant	8,742
2,298	Local Authority Business Growth Incentive Grant	785
454	Local Public Service Agreements	424
-	Area Based Grant	9,500
12,013	Total	19,451

# **11 Expenditure on Publicity**

Publicity is defined under Section 5(1) of the Local Government Act 1986 as "any communication in whatever form addressed to the public at large or to a section of the public". Set out below, under the requirements of this Act, is the Council's net spending on publicity.

£000	£000
	2000
269 Recruitment advertising	298
307 Other advertising	227
1,112 Other publicity	1,152
1,688 Total	1,677

# 12 Local Authority (Goods and Services) Act 1970

The Council is empowered by this Act to provide goods and services to other public bodies. During the course of the year, the Council provided professional services to the following bodies under the Local Authority (Goods and Services) Act 1970:

2007/08		2008/09
Restated		2000,00
£000		£000
263	Axiom Housing Association	280
166	Minster General Housing Association	218
27	Wherry Housing Association	34
842	Peterborough Primary Care Trust	725
68	Anglian Support Partnership	40
31	Luton Borough Council	605
86	Rutland County Council	90
-	Calderdale Council	367
-	London Borough of Havering	115
-	Bradford City Council	38
6,468	Cross Keys Homes	2,648
7,951	Total	5,160

# 13 Senior Employees' Remuneration

The number of employees whose remuneration, including lump sum retirement payments, was £50,000 or more in bands of £10,000 are shown in the table below. The disclosure is based on gross pay rather than taxable pay i.e. before employee contributions to pension funds.

The number of employees in the lower band ranges has increased between years largely as a result of additional payments in the year resulting from the Job Evaluation process and redundancy agreements. These two factors have significantly affected the comparability of data between years.

The employee marked with a \*, for 2007/08, was one employee of several who were in receipt of lump sum redundancy payments.

2007/08 No. of Emplo	byees	2008/09 No. of Employees
75	£50,000 - £59,999	134
22	£60,000 - £69,999	38
15	£70,000 - £79,999	22
6	£80,000 - £89,999	15
5	£90,000 - £99,999	4
1	£100,000 - £109,999	3
3	£110,000 - £119,999	1
1	£120,000 - £129,999	2
1	£130,000 - £139,999	-
1	£160,000 - £169,999	-
1*	£170,000 - £179,999	2

#### 14 Interest in Companies

# Peterborough Urban Regeneration Company

The registered name of the company is Peterborough Urban Regeneration Company Limited, known as Opportunity Peterborough, and the Company has

been set up in conjunction with English Partnerships and the East of England Development Agency.

The Company exists to "assist, promote, encourage, develop and secure the regeneration in the social, physical, economic environment of the area of Peterborough". The Council makes a funding contribution to the company and the cost of this (£250,000 in 2008/09) along with the costs of seconded staff (£84,000), and funding for specific projects (£173,750) are included within the Council's Net Cost of Services.

No shares are held by the participating organisations to this company and the Council's appointees have only one of the ten voting rights.

The net assets of the Company at 31 March 2009 are £466,900 (31 March 2008 £206,800), and the Company made a net surplus of £260,200 in 2008/09 (2007/08, deficit of £291,900). As there are no shares in the Company, no dividend is payable to the Council.

In the event of the Company being wound up, the Council's liability is limited to £1 and the Council has no rights to any share of its assets.

#### 15 Related Party Transactions

The Council is required to disclose material transactions with related parties – bodies or individuals that have the potential to control or influence the Council or to be controlled or influenced by the Council. Disclosure of these transactions allows the readers to assess the extent to which the Council might have been constrained in its ability to operate independently or might have secured the ability to limit another party's ability to bargain freely with the Council.

Central Government has effective control over the general operations of the Council – it is responsible for providing the statutory framework, within which the Council operates, provides the majority of its funding in the form of grants and prescribes the terms of many of the transactions that the Council has with other parties (e.g. housing benefits). Details of cash transactions with government departments are set out in Note 48 to the Accounts.

Members of the Council have direct control over the Council's financial and operating policies. Members have been consulted over potential related parties and there are no material transactions which require disclosure.

Members and officers are appointed as representatives to various local and national bodies where related party transactions could arise, but these have not been identified separately. One member is the chairman of the Peterborough Primary Care Trust Board.

There are no further material related party transactions which are not reported elsewhere in the accounts.

2007/08	200	8/00
2007/08 £000	200 £000	8/09 £000
£000	Amounts included in the Income & Expenditure Account but	£000
	required by statute to be excluded when determining the Movement	
	on the General Fund Balance for the year	
(617)	Amortisation of intangible fixed assets (943)	
(67,708)	Depreciation and impairment of fixed assets (43,575)	
10,547	Amortisation of Government Grants Deferred 21,502	
(17,574)	Revenue expenditure funded from Capital under Statute (17,139)	
231	PFI adjustments (1,304)	
3,587	Net gain on sale of fixed asset 4,736	
0,007	Differences between amounts debited / credited to the Income	
	& Expenditure Account and amounts payable / receivable	
(524)	relating to stepped loans 6	
-	Icelandic Investments Adjustment (1,337)	
(14,012)	Net charges for retirement benefits in accordance with FRS 17 (17,469)	(55,523)
	Amounts not included in the Income & Expenditure Account but	
	required to be included by statute when determining the Movement	
	on the General Fund Balance for the year	
4,833	Minimum Revenue Provision for capital financing5,363	
(3,349)	Capitalisation Direction -	
1,143	Capital expenditure charged in year to the General Fund Balance 429	
	Transfer from Usable Capital Receipts to meet payments to the	
(20)	Housing Capital Receipts Pool (5)	
	Employer's Contributions payable to the Cambridgeshire	
11,838	Pension Fund 13,594	19,381
	Transfers to / from the General Fund Balance	
(2,333)	Net transfer to or from earmarked reserves(11,779)	(11,779)
(73,958)	Net contribution to / from the General Fund Balance for the year	(47,921)

# 16 Breakdown of Reconciling Items in the Statement of Movement on the General Fund Balance.

# 17 Reserves and Balances held by Schools under Delegated Schemes

Under the School Financing and Framework Act 1998, the Council is required to ring-fence School Balances. Any budget surpluses and deficits are carried forward in their entirety. The table below summarises the balances carried forward for all schools.

No.	2007/08 £000	All Schools Balances	No.	2008/09 £000	Change £000
1	89	Nursery	1	132	43
57	5,774	Primary	57	3,705	(2,069)
10	3,231	Secondary	10	1,493	(1,738)
4	392	Special	4	248	(144)
72	9,486	Total School Balances	72	5,578	(3,908)

Schools with deficit School Balances at the end of the financial year are required to agree an action plan to bring their School budget into balance. During 2008/09, the number of Schools with deficit balances increased from 3 to 4 as summarised below:

No.	2007/08 £000	Schools with Deficit Balances	No.	2008/09 £000	Change £000
-	-	Nursery	-	-	-
2	29	Primary	1	6	(23)
1	28	Secondary	2	398	370
-	-	Special	1	9	9
3	57	Total	4	413	356

The overall movement on balances can be further broken down into Schools who have contributed to their balances between 2007/08 and 2008/09 and those who have utilised their balances in year. These are summarised below:

	Schools with a reduced balance		
No.	£000	No.	£000
1	43	-	-
12	315	45	(2,384)
3	196	7	(1,934)
1	12	3	(156)
17	566	55	(4,474)
	increased No. 1 12 3 1	1 43 12 315 3 196 1 12	increased balance         reduced           No.         £000         No.           1         43         -           12         315         45           3         196         7           1         12         3

# 18 Intangible Fixed Assets

The table below details the movement in intangible assets.

2007/08		2008/09
£000	Software	£000
1,774	Balance at 1 April	1,673
(50)	Adjustment for unidentifiable asset	-
566	Expenditure in year	805
-	Previous Asset Under Construction completed in year	404
(617)	Charged to revenue in year	(943)
1,673	Balance as at 31 March	1,939

# 19 Analysis of Tangible Fixed Assets

The following table analyses the Tangible Fixed Assets of the Council.

		Operational Assets			Non-Operational Assets						
2007/08		Other Land & Buildings	Vehicles, Plant & Equipment	Infra- structure Assets	Community Assets	Total	Investment Assets	Surplus Assets	Assets under Construction	Total	Total Assets 2008/09
£000	Certified valuation at 31	£000	£000	£000	£000	£000	£000	£000	£000	£000	£000
445,930	March 2008	234,716	26,328	116,080	2,639	379,763	51,656	15,295	11,233	77,870	391,973
(52,770)	Accumulated Depreciation	(23,107)	(13,673)	(28,871)	(8)	(65,659)	(241)	(73)	-	(314)	(65,973)
(8,435)	Adjustments	-	64	-	-	64	-	(64)	-	(64)	-
384,725		211,609	12,719	87,209	2,631	314,168	51,415	15,158	11,233	77,806	391,974
	Movement in 2008/09										
-	Completed Assets under Construction in Year	4,211	621	1,671	22	6,525	-	105	(7,034)	(6,929)	(404)
44,926	Additions	14,794	4,475	13,643	147	33,059	943	181	5,426	6,550	39,609
(20,973)	Disposals	-	-	-	-	-	-	(1,767)	-	(1,767)	(1,767)
-	Surplus Asset Transfers	(2,027)	-	-	2,431	404	(204)	(200)	-	(404)	-
42,901	Revaluation adjustments & additions not resulting from a cash consideration	11,067	-	-	72	11,139	14,019	394	-	14,413	25,552
8,102	Depreciation written back on Revaluation	4,598	-	-	-	4,598	-	34	-	34	4,632
-	Adjustments to Revaluation Reserve for Impairment and Depreciation	(6,786)	-	-	-	(6,786)	(803)	(15)	-	(818)	(7,604)
-	Adjustment to Asset Classific	ation -	-	-	-	-	-	-	(172)	(172)	(172)
(14,431)	Depreciation in year	(5,429)	(4,413)	(5,758)	-	(15,600)	(221)	(53)	-	(274)	(15,874)
(53,277)	Impairment	(12,466)	-	-	(2,467)	(14,933)	(9,330)	(3,439)	-	(12,769)	(27,702)
391,973	Net Book Value of assets at 31 March 2009	219,571	13,402	96,765	2,836	332,574	55,819	10,398	9,453	75,669	408,244

#### 20 Valuation Information

The Council has a rolling 5 year programme for the revaluation of fixed assets. The valuations in 2008/09 were carried out by Wilks Head & Eve and totalled £88,035,897. The basis for valuation is set out in the statement of accounting policies.

In additition to the rolling 5 year programme, Wilks Head & Eve were also commissioned to assess the whole of the Council's property portfolio to consider the impact of the current economic climate on the valuations held for the Council's properties. The report recommended a reduction in the value of  $\pounds$ 2,444,254 to the council's property portfolio.

#### 21 Depreciation Methodologies

Depreciation, as stated in the Accounting Policies, is calculated on a straight-line basis. Non-operational investment properties are not depreciated (SSAP 19 applies) except where there is a lease of 20 years or less held on the property. For those assets subject to revaluation, the useful economic life is based on the valuer's assessment. For the main categories of asset the standard useful lives, used for depreciation purposes, are as follows.

Category of Asset	Useful Economic Life
Land & Buildings	
Council Offices	35 years
Car Parks	35 / 999 years
Cemeteries	30 / 35 years
Crematorium	30 years
Community Centres	35 / 40 / 60 years
Public Conveniences	30 / 35 / 40 years
Libraries	30 / 35 years
Schools	30 / 35 / 40 / 60 years
Recycling facilities	35 years
Markets	35 years
Investment Assets	
Investment Assets	4 / 10 / 35 / 40 / 60 / 999 years
Vehicles, Plant & Equipment	
Computers	5 / 10 years
Equipment	5 / 10 / 15 years
Plant	5 / 10 years
Vehicles	5 years
Infrastructure Assets	
Roads and Bridges	20 years

#### 22 Information on Assets Held

Major assets held were:

2008	Assets Held	2009
	Operational Assets	
	Land & Buildings	
2	Town Hall and Bridge House Offices	2
1	Bayard Place	1
1	Peterscourt	1
1	Central Depot	1
7	Sub Depots	7
38	Area / Sub Offices	38
1	Key Theatre	1
16	Car Parks	16
1	Crematorium	1
16	Public Conveniences	16
3	Swimming Pools	3
1	Priestgate Museum and Art Gallery	1
3	Materials Recycling Facility, Composting & Refuse Disposal facilities	4
1	CCTV Control Centre	1
9	Central Library and 8 Branch Libraries	9
51	Schools (excludes Foundation, VC & VA schools)	49
4	Further Education Establishments	4
20	Smallholdings	20
17	Social Services Premises	17
42	Community Centres	41
1	St Barnabas Church	1
24	Play Centres	24
1	Peterborough Arts Centre	1
	Community Assets	
861	Acres of landscaping	1,004
1,248	Acres of parks (See note below)	1,340
130	Acres of allotments	130
5	Community Grounds	5
5	Cemeteries	5
	Infrastructure Assets	
888	Kilometres of roads	888
	Non-Operational Assets	
	Investment Properties – Commercial and Industrial	
1	General Market	1
1	Food Hall Market	. 1
206	Shops, commercial and industrial units	206
200	New England Complex	1
, 379	Acres of land for future development	396

Note: Parks include the Nene Park covering approximately 1,063 acres, which was transferred on a 999-year lease to the Nene Park Trust in September 1988 with the Council holding the freehold. The Council nominates three members to the Trust's Management Board.

## 23 Foundation Schools, Voluntary Aided and Voluntary Controlled Schools

The School Standards and Framework Act 1998 changed the status of Grant maintained schools to Foundation Schools maintained by the local education authority. The change for funding purposes took effect from 1 April 1999. This change has resulted in the inclusion of balances for current assets and liabilities controlled by Foundation Schools in the Balance Sheet. Fixed assets and long term liabilities remain vested in the Governing Bodies of individual Foundation schools and therefore values and amounts have not been consolidated in the Balance Sheet. In this Council area, there are 6 Foundation schools. There are 9 Voluntary Aided (VA) schools and 6 Voluntary Controlled (VC) schools which have the same financial status as Foundation schools and have been treated in the same way.

#### 24 Financing of Capital Items

2007/08		2008/09
£000		£000
110,651	Opening Capital Financing Requirement	134,255
	Capital Investment	
566	Intangible Assets	805
31,420	Operational Assets	33,059
13,506	Non-Operational Assets	6,550
-	Deferred Consideration	472
30,640	Revenue Expenditure Funded from Capital under Statute	16,967
3,349	Capitalisation Direction	-
150	Loans to Third Parties	-
	Sources of Finance	
(10,624)	Capital Receipts	(6,548)
(39,427)	Capital Grants & Contributions	(33,905)
(5,976)	Sums set aside from revenue (inc.direct revenue financing and MRP)	(5,792)
-	Capital receipts set aside to repay debt	-
134,255	Closing Capital Financing Requirement	145,863
101,200		140,000
	Explanation of movements in year	
	Increase in underlying need to borrow	
4,331	Supported borrowing	7,829
24,106	Unsupported / Prudential borrowing	9,142
	Decrease in underlying need to borrow:	
(4,833)	MRP	(5,363)
-	Capital receipts set aside to repay debt	-
23,604	Increase in Capital Financing Requirement	11,608

The Council has determined a deminimis level for capital expenditure at  $\pm 10,000$ . Any item costing less than this amount can be charged to service areas.

## 25 Commitments under Capital Contracts

The Council has a three year Capital programme, of which £2.6m was contractually committed at 31 March 2009.

Description of Contract	Value of contract	Value outstanding at 31/3/09
	£000	£000
Roads & Bridges	837	457
Heltwate Extension	893	721
Library Software	235	235
Riverside Community Centre	797	595
Affordable Housing Grants	1,440	570
Total	4,202	2,578

#### 26 Undischarged Obligations arising from Long Term Contracts

Under the secondary schools PFI contract, signed on 31July 2006, the Council is committed to making payments estimated at £269m over the period of the contract. The contract expires in August 2037. The Council will also receive £144m in PFI grant from the Government over the same period towards these costs. See Note 32 for further information.

#### 27 Capital Grants Applied

The Table below shows grants and contributions used to finance capital expenditure.

2007/08		2008/09
£000	Grants Applied	£000
19,622	Department for Communities & Local Government	9,661
179	Department for the Environment, Food and Rural Affairs	21
9,107	Department for Children, Schools and Families	14,151
2,893	Department for Transport	3,922
286	Department of Health	133
189	East of England Development Agency	1,820
1,560	Government Offices (East of England)	-
1,886	Various	392
35,722	Total Grants applied	30,100
111	S106	781
122	Padholme Road Drainage	378
2,750	Corn Exchange	-
722	Other	2,646
3,705	Total Contributions applied	3,805
39,427	Total Grants & Contributions applied	33,905

#### 28 Financial Instruments Balances

The borrowings and investments disclosed in the Balance Sheet are made up of the following categories:

	0	0		
31 Marc	ch2008		31 Marc	ch 2009
£000	£000		£000	£000
Short Term	Long Term	Borrowing	Short Term	Long Term
(4,079)	-	Cash	-	-
(52)	-	Trade Creditors	(7,292)	-
-	(1,072)	Long Term Liabilities	-	(1,035)
(25,546)	(115,778)	Borrowing	(18,345)	(117,939)
(29,677)	(116,850)	Total Borrowings	(25,637)	(118,974)
		Loans and Receivables		
-	-	Cash	1,333	-
6,162	-	Trade Debtors	7,479	-
54,331	8,326	Investments and Debenture	41,290	7,205
-	3,836	Long Term Debtors	-	2,135
60,493	12,162	Total Investments	50,102	9,340

Investments are made through money market deposits placed with United Kingdom institutions of good standing. Short Term Investments are due to be repaid on various dates, during the twelve months to 31 March 2010.

The bank balance is shown net of petty cash floats held at various locations and is calculated assuming all transactions are processed at the Balance Sheet date.

Short term borrowing comprises loans from banks that, although are long term in nature i.e. have maturity dates of up to 45 years, are capable of being called for repayment every six months. The amount shown comprises the principal of the loan, outstanding interest due and changes to the carrying value in compliance with the accounting policy for Financial Instruments.

	Balance 31 March 2008	Loans Raised	Loans Repaid	Out-standing interest	Balance 31 March 2009
	£000	£000	£000	£000	£000
Temporary Loans	-	(25,900)	25,900	-	-
Market Loans	(18,354)	-	-	9	(18,345)
PWLB Loans	(7,192)	-	7,192		-
Total	(25,546)	(25,900)	33,092	9	(18,345)

The short term borrowing is analysed as follows:

The long term borrowing is analysed as follows:

31 March	2008	Interest Rates 3	1 March 2009
£000		%	£000
	Source of Borrowing:		
(115,778)	Public Works Loan Board	3.70 to 7.88	(117,939)
	The loans listed above mature as follows:		
-	Between one and two years		-
(8,433)	Between two and five years		(1,667)
-	Between five and ten years		-
(107,345)	Over ten years		(116,272)
(115,778)	Total		(117,939)

The average interest rate for all loans was 4.56% (4.64% in 2007/08). The borrowing value for 2008/09 includes outstanding interest in accordance with the change in accounting policy.

The Long Term Debtors in the Balance Sheet are analysed as below:
---

	Balance 31 March 2008	PFI Move ments	Less Repaid by Borrowers	Balance 31 March 2009
	£000	£000	£000	£000
Council House Mortgages	51	-	(5)	46
Private Sector Mortgages	9	-	-	9
Lease Premium	1,500	-	-	1,500
Loans	135	-	(35)	100
PFI Reversionary Interest	377	(68)	-	309
PFI Residual Interest	1,764	(1,593)	-	171
Total	3,836	(1,661)	(40)	2,135

# 29 Financial Instruments Gains and Losses

The gains and losses recognised in the Income and Expenditure Account in relation to financial instruments are made up as follows:

2007	/08		2008	3/09
Financial	Financial		Financial	Financial
Liabilities	Assets		Liabilities	Assets
£000	£000		£000	£000
6,163	-	Interest expense	6,117	-
		Impairment Losses		1,516
6,163	-	Interest Payable and Impairment Costs	6,117	1,516
-	(3,948)	Interest income		(3,691)
6,163	(3,948)	Net gain / (loss) for the year	6,117	(2,175)

Interest income includes £178k of interest relating to deposits with Icelandic Banks which is detailed in Note 4 Exceptional Costs.

# 30 Fair Value of Assets and Liabilities Carried at Amortised Cost

Financial liabilities and financial assets represented by loans and receivables are carried in the Balance Sheet at amortised cost. Their fair value has been assessed by calculating the present value of the cash flows that will take place over the remaining term of the instruments, using the following assumptions:

- PWLB interest rates for new loans at 31 March 2009 have been used for loans from the PWLB
- The prevailing rate of a similar instrument with a published market rate has been used as the discount factor for other loans receivable and payable
- No early repayment is recognised
- The Fair Value of trade debtors is taken to be the invoiced or billed amount

The Loans and Receivables value includes trade debtors. The Fair Values calculated are as follows:

2007/08	2008/	09
Carrying Fair Value amount	Carrying amount	Fair Value
£000 £000	£000	£000
(146,527) (147,861) Financial Liabilities	(144,611)	(146,395)
The Fair Value is greater than the carrying amount because the includes a number of fixed rate loans where the interest payable is I for similar loans at the Balance Sheet date.		
72,655 72,575 Loans and receivables	59,423	58,188
The Fair Value in 2008/09 is lower than the carrying amount beca investments includes a number of fixed rate loans where the interes the rates available for similar investments at the Balance Sheet date Icelandic Banks have been assessed as having a Fair Value of zero.	t rate receivable	is lower than

# 31 Disclosure of Nature and Extent of Risks Arising from Financial Instruments

The Council's activities expose it to a variety of financial risks:

- Credit risk the possibility that other parties might fail to pay amounts due to the Council
- Liquidity risk the possibility that the Council might not have funds available to meet its commitments to make payments
- Market risk the possibility that financial loss might arise for the Council as a result of changes in such measures as interest rates and money market movements.

The Council's overall risk management programme focuses on the unpredictability of financial markets and seeks to minimise potential adverse effects on the resources available to fund services. Risk management is carried out by a corporate treasury team, under policies approved by the council in the annual treasury management strategy. The council provides written principles for overall risk management, as well as written policies covering specific areas, such as interest rate risk, credit risk and the investment of surplus cash.

#### Credit risk

Credit risk arises from deposits with banks and financial institutions, as well as credit exposures to the Council's customers.

The risk is minimised through the Annual Investment Strategy, which requires that investments are not made with financial institutions unless they meet minimum credit criteria. This Strategy also imposes a maximum sum to be invested with a financial institution located within each category.

The credit criteria in respect of financial assets held by the Council are as follows:

- Deposits are made with banks and other financial institutions that have been rated by recognised independent credit rating agencies with a minimum score of "A", with £100 million of the total amounted deposited in the highest rated category.
- Deposits can be made with other institutions that have not found it necessary to maintain a credit rating e.g. certain building societies and local authorities,

and these are subject to an assessment of risk that is carried out internally. Deposits to these bodies are limited to £60 million in total.

- No more than £20 million is held with any one institution, regardless of standing or duration, and a range of counterparties that operate in different sectors in the UK and European economies is used to spread risk.
- All the counterparties used are licensed to accept deposits in the United Kingdom and are regulated by the Financial Services Authority.
- Creditworthiness advice and market intelligence is received from its treasury advisors, Sector Treasury Services Ltd.

In 2008/09 the Council had two investments with Icelandic Banks, which went into administration in October 2008. The sum invested £3m has been impaired taking into account information available at the time in relation to likely recovery of principal. See Note 4 Exceptional Costs for more details.

In October, the Council reviewed its investment strategy and subsequently only placed investments with the Government Debt Management Office, the Council's own bank and other Local Authorities.

In light of the investment strategy and a review of historical market conditions, the Council has reviewed the creditworthiness of its investments as at 31 March 2009.

The table summarises the Council's maximum exposure to credit risk, based on the experience of default and uncollectability over the last five financial years, adjusted to reflect current market conditions.

Investments	Carrying value 31 March 2009	Experience of default 31 March 2008	Experience of default updated for conditions at 31 March 2009	Estimated maximum exposure
	£000			£000
Other Local Authorities	16,587	0%	0%	-
Banks and financial institutions	31,908	0%	5.07%*	1,618
Total	48,495			1,618

\* The 5.07% represents the Council's historical experience of default across the entire investment portfolio, in the year the investments were made, and specifically relates to the deposits with Icelandic owned banks, where the invested sum of £3m has been impaired to a carrying value of £1.7m, as detailed in Note 4.

The table shows that prior to 2008/09 and the experience in relation to the investments in Icelandic Banks, the Council had no experience of default.

Council tax and business rates are statutory charges and the Council monitors total and individual arrears from taxpayers taking effective action to minimise losses on collection. Other customers of the council's goods and services are assessed, taking into account their financial position, past experience and other factors, with individual credit limits being set in accordance with internal ratings in accordance with parameters set by the council. The Council makes prudent financial provision for bad debts based on an assessment of the risks for each type of debt and the age of those debts.

No credit limits were exceeded during the reporting period and the Council does not expect any losses from non-performance by any of its counter parties in relation to deposits and bonds.

The Council has therefore reviewed all its Financial Instruments and adjusted its bad debt provision accordingly.

The Council does not allow credit for customers, and the £7.5m debtors balance can be analysed by age as follows:

2007/08 £000	Age of Trade Debt	2008/09 £000
4,707	Less than three months	5,349
272	Three to six months	1,133
406	Six months to one year	140
777	More than one year	857
6,162	Total	7,479

#### Liquidity risk

As the Council has ready access to borrowings from the Public Works Loans Board and the money market generally, there is no significant risk that it will be unable to raise finance to meet its commitments under financial instruments. Instead, the risk is that the Council will be bound to replenish a significant proportion of its borrowings at a time of unfavourable interest rates.

The Council's strategy to reduce this risk, is to spread the profile of maturing loans to ensure that a significant number do not all mature in the same year. The Council's cashflow is forecast, in detail, for up to 12 months ahead and more broadly for the succeeding two years. The majority of the Council's in-hand balances are revenue in nature and consequently a significant proportion of its investment portfolio is held repayable on demand or on notice to accommodate outflows. Cash surpluses are typically deposited to dates when cash shortages are expected to occur.

The maturity analysis of financial liabilities is as follows:

2007/08		2008/09
£000	Maturity analysis of financial liabilities	£000
(29,690)	Less than one year	(25,675)
(38)	Between one and two years	(113)
(8,789)	Between two and five years	(2,003)
(108,010)	More than five years	(116,820)
(146,527)	Total	(144,611)

All trade and other payables are due to be paid in less than one year.

# Market risk

#### Interest rate risk

The Council is exposed to significant risk in terms of its exposure to interest rate movements on its borrowings and investments. Movements in interest rates have a complex impact on the Council. For instance, a rise in interest rates would have the following effects:

- borrowings at fixed rates the fair value of the borrowings will fall
- investments at fixed rates the fair value of the assets will fall
- borrowings at variable rates the interest expense charged to the Income and Expenditure Account will rise
- investments at variable rates the interest income credited to the Income and Expenditure Account will rise

Borrowings are not carried at fair value, so nominal gains and losses on fixed rate borrowings would not impact on the Income and Expenditure Account or Statement of Total Recognised Gains and Losses (STRGL). However, changes in interest payable and receivable on variable rate borrowings and investments will be posted to the Income and Expenditure Account and affect the General Fund Balance pound for pound. Movements in the fair value of fixed rate investments will be reflected in the STRGL.

The Council has a number of strategies for managing interest rate risk as follows;

- The borrowing preference is to negotiate fixed rate terms at acceptable rates for budget certainty.
- Depending upon economic conditions the council may maintain variable rate short or long term borrowings to offset the risk of diminishing receipts from its investment portfolio or at times when current fixed interest rate levels are deemed to be too high.
- Variable interest rate borrowings should not exceed 25% of total gross borrowing. There is an absolute limit set of £30m of net borrowing.
- During periods of falling interest rates, and where economic circumstances make it favourable, fixed rate loans may be repaid early to exploit market conditions and further reduce the interest payable burden.
- The risk of increasing interest outlay is ameliorated by the fact that a proportion of government grant payable on financing costs will normally move with prevailing interest rates or the Council's cost of borrowing and provides compensation for a proportion of any higher costs.

The treasury management team assesses interest rate exposure which feeds into the setting of the annual budget and which is used to update the budget during the year. This allows any adverse changes to be accommodated. The analysis will also advise whether new borrowing taken out is fixed or variable.

According to this assessment strategy, at 31 March 2009, if interest rates had been 1% higher with all other variables held constant, the financial effect would be:

2007/08	Impact of 1% change in Interest Rate	2008/09 £000
68	Increase in interest payable on variable rate borrowings	-
(69)	Increase in interest receivable on variable rate investments	(113)
(1)	Impact on Income and Expenditure Account	( 113)
(16,690)	Decrease in fair value of fixed rate borrowings liabilities (no impact on Income & Expenditure Account or STRGL)	(20,270)

There would be a significant favourable impact in the Fair Value of borrowings as a result of a 1% rise in interest rates as the majority of the Council's loan portfolio is at low fixed rates.

The impact of a 1% fall in interest rates would be as above but with the movements being reversed.

#### Price risk

The Council does not invest in equity shares and hence currently has no exposure to losses arising from movements in the prices of the shares.

#### Foreign exchange risk

The Council has no financial assets or liabilities denominated in foreign currencies and thus have no exposure to loss arising from movements in exchange rates.

#### 32 PFI Deferred Consideration Account

The secondary schools PFI contract was entered into on 31 July 2006, the provider took over control of the buildings in September 2007. Prior to this time the Local Authority assets were held on the Council's Balance Sheet. The assets are no longer held on the Balance Sheet following an analysis of the relative risks borne by the Council and the provider.

Capital expenditure in 2008/09, in relation to the contract, has been transferred as a prepayment to the PFI Deferred Consideration Account. This will be charged to the Income and Expenditure Account over the life of the contract.

2007/08		2008/09
£000	PFI Deferred Consideration Account	£000
3,935	Balance at 1 April	28,477
13,066	Capital expenditure	472
11,959	Schools transferred as per PFI contract	-
-	Adjustment to Prior Year	1,403
(483)	Charge to Income & Expenditure Account	(1,047)
28,477	Balance as at 31 March	29,305

#### 33 Revenue Expenditure Funded From Capital Under Statute.

Capital payments to secure lasting works of a capital nature, but where the Council obtains no fixed asset (e.g. improvement grants and spend on assets not in the Council's ownership) are amortised to the Income and Expenditure Account in the year the expenditure is incurred. Transactions in the year 2008/09 are shown below:

2007/00		0000/00
2007/08		2008/09
£000	Expenditure	£000
3,799	Improvement and Disabled Facility Grants	4,776
13,066	PFI – Deferred Credit	472
8,500	Contribution to the Academy School	-
-	Refurbishment of Arthur Mellows Village College	4,953
5,275	Other	7,410
	Less:	
(17,574)	Amounts charged to service areas in year	(17,139)
(13,066)	Amounts written to deferred credits for PFI	(472)
-	Balance as at 31 March	-

#### 34 Stock and Work in Progress

31 March 2008 3		1 March 2009
£000	Stocks	£000
233	City Services Stores	204
348	Other Stock Balances	351
581	Total	555

#### 35 Debtors

31 March 2008 31		March 2009
£000		£000
26,517	Central Government Departments	9,149
521	Cambridgeshire County Council	611
82	National Heritage (Lottery)	182
7,088	Cross Keys Homes	4,685
344	Council House Tenants	344
5,110	Council Tax Arrears	5,903
3,734	Non Domestic Ratepayers Arrears	4,561
1,087	Payments in Advance	1,922
17,144	General Debtors	17,300
61,627		44,657
	Outstanding balances on loans granted	
19	Loans to Employees (Car Purchase)	14
61,646	Total Debtors	44,671
(7,932)	Less : Provision for Bad Debts	(7,305)
53,714	Total	37,366

#### 36 Creditors

Restated 31 31 March 2008		March 2009
£000		£000
(2,346)	Central Government Departments	(1,511)
(1,945)	Peterborough Primary Care Trust	(5,594)
(2,079)	Council Tax Overpaid	(753)
(2,121)	NNDR Overpaid	(708)
-	Non Domestic rates pool	(1,720)
(2,574)	Capital Schemes	(1,727)
(9,091)	Deposits / Receipts in Advance	(13,768)
(17,839)	Unapplied Capital Grants	(12,296)
(1)	Collection Fund Surplus to Precepting Authorities	(240)
(33,488)	General Creditors	(39,972)
(71,484)	Total Creditors	(78,289)

# 37 Long Term Liability

Prior to 1 April 1990, the Council exclusively used finance leases to acquire vehicle, plant and equipment and, in earlier years, to construct the Market and Northminster multi-storey car park. Since that time some vehicles and equipment have been financed using operating leases and the Council has only utilised a finance lease facility for fitness equipment.

31 March 200	8	31 March 2009
£000		£000
(37)	Finance Lease Liability	(25)
(75)	Security Equipment	(50)
(960)	Lease Premium	(960)
(1,072)	Total	(1,035)

#### 38 Leasing Arrangements

Annual payments in respect of these arrangements are:

2007/08 £000		2008/09 £000	2009/10 £000	Later £000
13	Finance leases	13	13	13
407	Operating leases	259	178	199
420	Total	272	191	212

The 2009/10 elements are broken down as follows:

	£000
Leases expiring in 2009/10	-
Leases expiring between 2010/11 and 2012/13	191
Total	191

All lease payments are charged to relevant service areas and are then adjusted to ensure the charges are spread evenly over the period of the lease.

#### 39 Property Leases

The Council has granted leases for various properties, shops, market, industrial units, other buildings and open areas, which it owns, to third parties. These arrangements are accounted for as operating leases, as shown in the table below. The Council rents offices and industrial units, which are accounted for as operating leases, shown below.

Property Lease Categories	Rentals Received		<b>Rentals Paid</b>	
Toperty Lease Dategories	No.	£000	No.	£000
Car Parks	8	(279)	4	5
Farms	2	(227)	1	-
Industrial	127	(1,608)	74	816
Market	47	(445)	-	-
Office	22	(460)	10	498
Retail	86	(2,029)	10	115
Open Spaces	10	(18)	1	-
Other	73	(188)	26	83
Total	375	(5,254)	126	1,517

#### 40 Grants and Contributions Deferred Account

Capital Grants and Contributions received to finance completed assets are allocated to the Grants and Contributions Deferred Account. These grants and contributions will be recognised in the Income and Expenditure Account over the life of the asset to which the grant relates to offset any provision for depreciation charged to the revenue account in respect of the asset.

31 March 20	08 <b>3</b> '	1 March 2009
£000		£000
(53,245)	Balance Brought Forward	(75,549)
241	Restated in accordance with LAAP 73	-
(39,427)	Grants applied in year	(33,905)
5,140	Amortisation of Grants	5,488
5,407	Grants applied to Revenue Expenditure Funded from Capital under Statute	16,014
1,012	Write out of grant linked to unidentifiable assets	-
-	Grants applied in year to completed Assets Under Construction	(4,277)
5,323	Grants applied in year to Assets Under Construction	4,235
(75,549)	Balance Carried Forward	(87,994)

#### 41 Provisions

	Balance Brought Forward 1 April 2008	Add Contribution to Provision	Less Payments from / Reductions to Provision	Balance Carried Forward 31 March 2009
	£000	£000	£000	£000
Social Care Repayment	(77)	-	9	(68)
Insurance Claims	(1,565)	(311)	469	(1,407)
Lenders Option Borrowing rates	(15)	-	10	(5)
Payroll		(737)	-	(737)
Total	(1,657)	(1,048)	488	(2,217)

Class of Provision	Purpose
Social Care Repayment	Following a House of Lords Judgement, services provided under Section 117 of the Mental Health Act were adjudged to be free. The provision represents the liability due to be repaid.
Insurance Claims	This represents the current balance set aside to meet the expected total cost of uninsured losses arising from public liability, employer's liability and property damage. The amount and timing of these payments are uncertain.
Lenders Option Borrowing Rates	The Council has borrowed amounts that are subject to low interest rates initially and then broadly at market rates for the remainder of the loan period. This provision is intended to equalise the charge to revenue each year.
Payroll	Other pay and redundancy related payments, where the decisions were made during 2008/09 but actual payment not made until 2009/10

#### 42 Revaluation Reserve

31 March 2	008 31	March 2009
£000		£000
-	Balance Brought Forward.	44,981
53,370	Revaluations Upwards	29,723
(2,368)	Release of revaluation gains on downward revaluations	(7,144)
(5,429)	Release of revaluation gains on disposal	(19)
(592)	Difference between historic cost and current value depreciation	(1,163)
44,981	Balance Carried Forward	66,378

The Revaluation Reserve was included in the Balance Sheet with a zero opening balance at 31 March 2008. The closing position on the Reserve at 31 March 2009 therefore only shows revaluation gains accumulated since 1 April 2007.

#### 43 Capital Adjustment Account

The Capital Adjustment Account reflects the difference between the cost of fixed assets consumed and the capital financing set aside to pay for them.

2007/08		2008/09
£000		£000
234,973	Balance Brought Forward	164,050
4,833	Minimum Revenue Provision (MRP)	5,363
(14,432)	Depreciation	(15,873)
(53,199)	Impairment	(27,702)
(77)	Write down of deminimis capital expenditure	-
(617)	Amortisation	(943)
592	Depreciation & impairment write down to Revaluation Reserve	1,163
(7,586)	Disposal of fixed assets	(1,767)
	Transfer of revaluation gains on disposal	19
(17,574)	Revenue Expenditure Funded from Capital under Statute	(17,139)
	Capital Financing:	( , )
10,624	Capital receipts transferred from Useable Capital receipts	6,548
1,143	Use of revenue	429
5,407	Use of capital grants	16,014
5,140	Write down of government grants deferred	5,488
-	Capital receipts set aside to repay debt	-
(3,349)	Capitalisation Direction	-
231	PFI adjustment	(1,304)
(15)	Repayment of loan	(35)
(8,485)	Write down of unidentifiable assets	(00)
	Write out of grant linked to unidentifiable assets	_
164,050	-	12/ 21/
104,050	Dalance Carneu Forwaru	134,311

#### 44 Usable Capital Receipts

Capital Receipts can only be used to finance new capital expenditure or to repay debt.

2007/08		2008/09
£000		£000
-	Balance Brought Forward	10
10,654	Receipts in year	6,543
10,654		6,553
	Less	
-	Set aside in year to repay debt	-
(20)	Amounts paid to Government under "pooling" arrangements	(5)
(10,624)	Applied to finance capital expenditure in year	(6,548)
10	Total	_
10	Iotai	

#### 45 Deferred Capital Receipts

These deferred capital receipts relate to mortgages and lease premiums that are not due at 31 March 2009, but will be received by the Council in future years.

31 March 2008 31 I	March 2009
£000	£000
600 Deferred capital receipts	595

#### 46 Financial Instruments Adjustment Account

The Financial Instruments Adjustment Account was been introduced in 2007/08.

31 March 2008	31 N	larch 2009
£000		£000
- Balance carried forward		(524)
(530) Adjustment to carrying value of Market Bonds on 1 April 2008		-
- Adjustments in relation to Icelandic Banks		(1,337)
6 Movements during the year		6
(524) Balance Carried Forward		(1.855)

Regulations issued in February 2009 allow the Council not to charge amounts relating to impaired investments to the General Fund. Such amounts are instead transferred to the Financial Instruments Adjustment Account, an account that records the timing differences between charging these amounts to the General Fund in accordance with proper practice and in accordance with the regulations. The Council has taken advantage of the regulations, and has transferred the following amounts to the Financial Instruments Adjustment Account (FIAA).

	31 March 2009	
Adjustments in relation to Icelandic Banks	£000	
Heritable Bank	265	
Kaupthing Singer & Friedlander Ltd	1,072	
Total Amount Transferred	1,337	

Under the regulations, the Council must transfer the balance on the Financial Instruments Adjustment Account to the General Fund no later than 31 March 2011, and must also credit the Financial Instruments Adjustment Account with interest earned until such time as the balance has been transferred to the General Fund. The Council estimates that the following credits will be made to the Financial Instruments Adjustment Account:

Balance at 31/03/09	Transfers during 2009/10	Transfers during 2010/11	Balance at 31/03/11
£000	£000	£000	£000
265	(40)	(225)	-
1,072	(45)	(1,027)	-
1,337	(85)	(1,252)	-
	<b>31/03/09</b> <b>£000</b> 265 1,072	Balance at 31/03/09         during 2009/10           £000         £000           265         (40)           1,072         (45)	Balance at 31/03/09         during 2009/10         during 2010/11           £000         £000         £000           265         (40)         (225)           1,072         (45)         (1,027)

#### 47 Reserves

Reserve	Balance 1 April 2008 £000	Net Movement in year £000	Balance 31 March 2009 £000	Purpose of Reserve	Ref. Note
Revaluation Reserve	44,981	21,397	66,378	Store of gains on revaluation of fixed assets not yet realised through sales.	42
Capital Adjustment Account	164,050	(29,739)	134,311	Store of capital resources set aside to meet past expenditure	43
Useable Capital Receipts	10	(10)	-	Proceeds of fixed assets sales available to meet future capital investment	44
Deferred Capital Receipts	600	(5)	595	Outstanding balance due for mortgages and lease premiums	45
Financial Instruments Adjustment Account	(524)	(1,331)	(1,855)	Balancing account to allow for differences in statutory requirements and proper accounting requirements for borrowings and investments.	46
Specific Reserves	23,137	(11,779)	11,358	See following Tables	
Pensions Reserve	(62,709)	(29,298)	(92,007)	Balancing account to allow inclusion of Pensions liability in the Balance Sheet	9
School Balances	9,486	(3,908)	5,578	Statutory balances for each school available for the school in future years.	17
General Fund	6,000	-	6,000	Resources available to meet future running costs	
Collection Fund balance	6	1,182	1,188	The Council's share of the surplus on the Collection Fund See Collection Fund Statement, page 60	
Total Reserves	185,037	(53,491)	131,546		

The Table overleaf details the movements on specific reserves.

Reserves	Balance at April 2008	to	Contribution from Reserves	Movement between Reserves	Balance At 31 March 2009
	£000	£000	£000	£000	£000
Meeting Corporate Priorities	4,521	1,635	(2,170)	(235)	3,751
Local Government Reorganisation	า 392	-	(354)	_	38
Insurance	4,512	314	(178)	(107)	4,541
Schools Capital Expenditure	-	2,080	-	-	2,080
Available for Capacity Building	13,712	2,430	(15,536)	342	948
Total Reserves	23,137	6,459	(18,238)	-	11,358

Reserves	Purpose
Meeting Corporate Priorities	Sums specifically set aside for meeting Corporate Priorities. These will have been identified by the Cabinet or the Corporate Management Team and are incorporated within the Medium Term Financial Strategy.
Local Government Reorganisation Insurance	A sum set aside to meet future repayments due in respect of Local Government Reorganisation. Sums set aside to provide for future claims (self insurance). A number of risks, contingencies and financial losses are held covered by the Council's Insurance Reserve. In general terms the Council self-insures against the risks of theft, subsidence and accidental damage to property. Additionally, the excess on external insurance arrangements, which range from £2,500 to £25,000 per loss, are also met by the Reserve.
Schools Capital Expenditure	School revenue reserves put aside for funding future school capital schemes.
Available for Capacity Building	Consists of the balance of the sums set aside which can be utilised to fund new issues when approved.

#### 48 Notes Relating to the Cash Flow Statement

Reconciliation of Surplus on the Income and Expenditure Account to the Revenue Activities Net Cash Flow

Reve	enue Activities Net Cash Flow	
2007/08		2008/09
Restated		
£000	Definit for the upper	£000
72,892	Deficit for the year	51,829
1,066	Add: Increase in Schools Balances	(3,908)
(047)	Add non-cash transactions	(0.40)
(617)	Amortisation	(943)
(14,432)	Depreciation of fixed assets	(15,872)
(53,276)	Impairment of fixed assets	(27,702)
10,547	Amortisation of Government Grants Deferred	21,502
(17,574)	Revenue Expenditure Funded from Capital under Statute	(17,139)
455	Net gain / (loss) on sale of fixed asset	2,158
3,094	Net gain on Right to Buy receipts	1,278
(2,174)	Net charges for retirement benefits	(3,889)
(560)	Provisions set aside in year	(1,049)
-	Icelandic Investments Impairment	(1,338)
678	Payments from provisions	489
(3,185)	NNDR Payments made by the Council	(2,542)
231	PFI Adjustments	(1,304)
(524)	Financial Instruments Account	6
40.007	Add back items relating to Collection Fund	44,400
10,937	Precepts Paid	11,460
75,826	NNDR Pool Payments	80,285
(56,921)	Council Tax Receipts	(57,950)
(69,752)	NNDR Receipts	(79,399)
56,026	Demand on Collection Fund	56,846
275	Capital expenditure recharges	1,919
(329)	Non-Cash Salary Costs	(289)
(00)	Less items on an accruals basis	(00)
(69)	Increase / (decrease) in stocks	(26)
(258)	Increase / (decrease) in Landfill Usage Allowance	-
18,390	Increase / (decrease) in debtors	(16,347)
(3,756)	Less capital debtors	7,109
(1,485)	Less collection fund debtors	(1,620)
832	Add bad debt provision movement	(627)
(18,299)	Add increase in creditors	(6,806)
9,797	Add capital creditors	(5,024)
(2,076)	Add collection fund creditors	(2,502)
	Items classified in another classification in the cash flow	0.004
3,948	Interest and Investment Income	3,691
(6,163)	Interest Paid	(6,117)
(745)	Add Balance Sheet items and other adjustments	(455)
12,799	Net cash inflow from revenue activities	(14,276)

Reconciliation of the Net Cash Flow to the Movement in Net Debt

2007/08		2008/09
£000		£000
(49,994)	Net debt at 1 April	(83,818)
(8,629)	Decrease / (increase) in cash in the period	5,412
(24,989)	Cash (inflow) / outflow from increase / decrease in debt financing	5,140
750	Cash (inflow) / outflow from increase in liquid resources	(12,911)
(956)	Accrual of interest	(1,314)
(83,818)	Net debt at 31 March	(87,491)

#### Analysis of Net Debt

	es interest		2009
00 £000	0 £000	£000	£000
. (970		5,412	1,333
850) (7,128	3) (136)	5,140	(118,974)
546) 7,128	3 73	-	(18,345)
331 -	- (1,148)	(11,893)	41,290
326 -	- (103)	(1,018)	7,205
818) -	- (1,314)	(2,359)	(87,491)
3	546) 7,128 331 326	546) 7,128 73 331 - (1,148) 326 - (103)	546) 7,128 73 - 331 - (1,148) (11,893) 326 - (103) (1,018)

Reconciliation of items shown in Financing and Management of Liquid Resources to the related items in the Balance Sheet

Reconciliation of Financing and Management of Liquid Resources to the	
related items in the Balance Sheet	£000
Net transfers to short term investments	(11,893)
Net transfers to long term investments	(1,018)
Repayment of amounts borrowed	13,885
Capital Elements of Finance Lease	12
Credit Arrangement	-
New Long Term Loans	(8,757)
Accruals of interest	(1,314)
Total Movement in Net Debt on Balance Sheet	(9,085)
	(0,000)

Balance Sheet Items	•	Balance 31 March 2009	Movement in the year
	£000	£000	£000
Long Term Loans	(115,778)	(117,939)	(2,161)
Short Term Investments	54,331	41,290	(13,041)
Long Term Investments	8,326	7,205	(1,121)
Long Term Liability	(1,072)	(1,035)	37
Long Term Loans Repayable in 1 year	(25,546)	(18,345)	7,201
Total	(79,739)	(88,824)	(9,085)

Movement in Cash and Cash Equivalents (Liquid Resources)

Movement in Cash and Cash Equivalents	Balance 1 April 2008	Balance 31 March 2009	Movement in the year
	£000	£000	£000
Short Term Borrowing	(25,158)	(25,158)	-
Bank Balance	(4,079)	1,333	5,412
Short Term Investments	53,400	41,508	(11,893)
Increase / (Decrease) in cash and cash equivalents	24,163	17,683	(6,481)

The Council's Liquid Resources comprise money at the bank and investments on the money market less borrowing of less than 12 months.

#### Other Government Grants

Certain Government Grants are identified separately within the body of the Cash Flow Statement. Further analysis of Revenue Grants is shown below: -

2007/08		2008/09
£000		£000
(378)	Urban Grant	(347)
(4,755)	Supporting People	(4,930)
(13,884)	Learning Skills Council Funding	(13,155)
(106,402)	Dedicated Schools Grant	(109,074)
(22,528)	Other Education Grants	(26,674)
(3,269)	Local Area Agreements	-
(4,731)	Private Finance Initiative	(4,731)
(3,638)	Surestart Grant	(9,799)
(4,513)	Adult Social Care Grants	(751)
(237)	Local Authority Business Growth Incentive	(2,846)
-	Area Based Grant	(9,500)
(9,372)	Other	(6,774)
(173,707)	Total Government Grants	(188,581)

#### 49 Trust Funds

The Council administers 13 trust funds for the benefit of children in specific schools or in care. The total value invested, as at 31 March 2009 was £96,243 (£89,191 at 31 March 2008). Interest is allocated to the funds at bank base rate.

The Council acts for 12 Adults under Court of Protection administration orders. The total value of funds is £13,285 (£12,015 at 31 March 2008) all invested internally.

The Council acts as the sole trustee of the City Museum, a registered charity, and fully funds the annual deficit, which is included within the Income and Expenditure Account.

The Council is sole trustee of Nene Park Endowment Charity that manages various commercial properties for the benefit of Nene Park Trust.

These Trust Funds are not included in the Council's Balance Sheet.

#### 50 Contingent Liabilities

- There are a number of issues relating to decisions taken by the Council that might result in claims being made against the Council. Those relating to Planning may end up in Appeals or Judicial Review and those relating to dismissals of staff for disciplinary and redundancy reasons may end up at Employment Tribunals. At this stage, there is no certainty that costs will be awarded against the Council and, therefore, nothing has been included in the Accounts for any of these issues. Additionally, there are Adoption processes in progress at year end that, when completed, may result in future financial implications for the Council.
- There are potential unknown environmental issues relating to land and buildings that the Council owns, or has owned, such as contaminated land or asbestos in buildings, for which costs are difficult to estimate.
- The Council has a disposal programme which may include sale of assets that could be subject to a claw back agreement. This would mean that a proportion of the sale proceeds would require payment to the interested party.

- Municipal Mutual Insurance (MMI) In 1992-93 the Council's insurers, MMI, ceased taking new business and are now being managed under a "scheme of arrangement". The amount paid to the Council under this arrangement is £360,000. It is possible that a proportion of this may need to be repaid by the Council if the scheme of arrangement is triggered by insolvency, but the amount cannot be quantified at this stage. The Company still predicts a solvent run off.
- As part of the single status agreement, made between the NJC (National Joint Council) and Councils, the Council has reviewed the pay and grading structure to ensure equal pay for work of equal value. The new structure was implemented on the 1<sup>st</sup> March 2008, backdated to the 1<sup>st</sup> April 2007. Employees have the option to appeal against the initial outcomes of the regrading process. Stage 1 appeals and queries have been considered and the results are reflected in these accounts. The next stage of appeals will take place during 2009/10 and if these result in an increase in grading or additional payment, for either an individual or a group of employees, further liability could be incurred. Given the uncertainty of the potential liability it has not been possible to estimate its impact.
- As part of the delivery of services, expenditure is incurred by the Council which is turn may be funded directly from grants. Some grants are allocated to the Council for specific purposes, and as such may require an audit certification to be completed to ensure the grant had been correctly applied. Reimbursement of grants may be necessary if it is found that the Council has not met the term and conditions of use of the grant. Amount and timings are dependent upon the results of any claim certification.

#### 51 Contingent Assets

The Council's disposal programme has given rise to a contingent asset, in relation to funds held in retention by the purchaser. The amount receivable by the Council is dependent upon the value of the work required to be carried out, and the timeframe involved for the completion of this work.

#### 52 Authorisation of the Accounts

The Executive Director of Strategic Resources authorises these accounts to be issued on 30 June 2009.

### The Collection Fund and Notes

The Collection Fund is a statutory account set up under the Local Government and Finance Act 1988. It shows the transactions of the Council in relation to Council Tax and National Non-Domestic Rates and shows how these have been distributed to preceptors and to the General Fund.

200	7/08	Collection Fund		200	8/09
£000	£000	Collection Fund	Notes	£000	£000
		Income			
(56,667)		Council Tax (net)	1	(58,658)	
(9,651)		Transfer from General Fund - Council Ta		(10,153)	
(74,786)		Business Ratepayers (NNDR)	2	(82,417)	
	(141,104)	Total Income			(151,228)
2,810		Expenditure Cambridgeshire Fire Authority Precept	2	2 052	
8,014		Cambridgeshire Police Authority Precept	3	2,953 8,507	
55,426		Demand by Peterborough City Council	. 3	,	
55,420	66,250	, ,	-	56,846	68,306
74,518	00,200	Total Precepts Payment to NNDR National Pool		82,003	00,300
268		NNDR cost of collection allowance		274	
	74,786	Total Business Rates	•	214	82,277
460	11,100	Change in provision	4	(776)	02,211
	460	Total Bad and Doubtful Debts		(110)	(776)
		Contribution to previous year's estimated	l surplu	JS:	( - <i>y</i>
30		Cambridgeshire Fire Authority	•	-	
84		Cambridgeshire Police Authority		-	
600		Peterborough City Council		-	
	714	Total surplus			-
	142,210	Total Expenditure			149,807
	1,106	Deficit / (surplus) for the year			(1,421)
		Movement on Collection Fund Reserv	0.		
	(1,113)	Fund Balance Brought forward	σ.		(7)
	1,106	Deficit / (surplus) for the year			(1,421)
· ·	(7)	Fund Balance Carried Forward			(1,428)
· ·	(7)				(1,420)
Collection I	Fund Reserv	e attributable to the City Council and p			
	-	Cambridgeshire Fire Authority surplus (C			(62)
	(1)	Cambridgeshire Police Authority surplus	(Credi	tor)	(178)
	(6)	Peterborough City Council			(1,188)
	(7)	Total Collection Fund Balance			(1,428)

#### 1 Calculation of Council Tax Base

Council Tax Band Ratio to	A	B	C	D	E	F	G	H	TOTAL
Band D	6/9	7/9	8/9	9/9	11/9	13/9	15/9	18/9	
No. of Dwellings	32,718	17,186	11,691	6,244	3,821	1,666	810	59	74,195
Band D Equivalent	21,812	13,367	10,392	6,244	4,670	2,406	1,350	118	60,359

The Band D Equivalent shown above is calculated by applying the relevant factor but is before statutory discounts, exemptions, etc., and any allowance for non-payment which is at the discretion of each Local Authority. The tax base used for Council Tax setting purposes after taking account of these factors was 54,231 (53,640 in 2007/08).

#### 2 National Non-Domestic Rates

As at 31 March 2009 the total national non-domestic rateable value was  $\pounds$ 197,679,192 ( $\pounds$ 201,445,032 at 31 March 2008) and the national multiplier was 46.2p giving a gross charge of  $\pounds$ 91,327,787 ( $\pounds$ 89,441,594 in 2007/08). The amount due for the year is calculated by reference to the actual charge during the year, which changes on a daily basis. The gross charge is further reduced because of reductions due to successful appeals, voids, interest on refunds and charitable relief.

#### **3** Precepting Authorities

The Precepting Authorities are those as shown in the statement.

#### 4 Provision for Doubtful Debts

The provision for doubtful debts for Council Tax stood at  $\pounds$ 2.0m as at 31 March 2009 against arrears of  $\pounds$ 5.7m. At 31 March 2008, the provision stood at  $\pounds$ 3.0m against arrears of  $\pounds$ 4.7m.

#### Scope of Responsibility

Peterborough City Council is responsible for ensuring that its business is conducted in accordance with the law and proper standards and that public money is safeguarded and properly accounted for and used economically, efficiently and effectively. The City Council also has a duty under the Local Government Act 1999 to make arrangements to secure continuous improvement in the way in which its functions are exercised, having regard to a combination of economy, efficiency and effectiveness.

In discharging this overall responsibility, the City Council is responsible for putting in place proper arrangements for the governance of its affairs, facilitating the effective exercise of its functions, and which includes arrangements for the management of risk.

With effect from April 2008, the council implemented the principles of the CIPFA / SOLACE Framework – "*Delivering Good Governance in Local Government*" (CIPFA 2007) within a Local Code of Governance. A copy of the code is on our website at <u>www.peterborough.gov.uk</u> or can be obtained from:

Peterborough City Council Democratic Services, Town Hall Bridge Street Peterborough. PE1 1HQ

This statement explains how the City Council has complied with the code and how it meets the requirements of regulation 4(2) of the Accounts and Audit Regulations 2003, as amended by the Accounts and Audit (Amendment) (England) Regulations 2006 in relation to the publication of a statement on internal control.

#### The Purpose of the Governance Framework

The governance framework comprises the systems, processes, culture and values by which the City Council is directed and controlled and its activities through which it accounts to, engages with, and leads the community. It enables the authority to monitor the achievement of its strategic objectives and to consider whether those objectives have led to the delivery of appropriate and cost effective services.

The system of internal control is a significant part of that framework and is designed to manage risk to a reasonable level. It cannot eliminate all risk of failure to achieve policies, aims and objectives and can therefore only provide reasonable and not absolute assurance of effectiveness. The system of internal control is based on an ongoing process designed to identify and prioritise the risks to the achievement of the City Council's policies, aims and objectives, to evaluate the likelihood of these risks being realised and the impact should they be realised, and to manage them efficiently, effectively and economically.

The governance framework has been in place at the City Council for the year ended 31<sup>st</sup> March 2009 and up to the date of approval of the statement of accounts.

#### The Governance Framework

The Council is a complex organisation with an appropriately comprehensive governance framework. The Council works in a dynamic environment and keeps its processes under constant review. Our governance framework derives from six core principles identified in a 2004 publication entitled *The Good Governance Standard for Public Services*. This was produced by the Independent Commission on Good

Governance in Public Services - a commission set up by the Chartered Institute of Public Finance and Accountancy (CIPFA) and the Office of Public Management. The commission utilised work done by, amongst others, Cadbury (2002), Nolan (1995) and CIPFA / SOLACE (2001). These principles were adapted for application to local authorities and published by CIPFA in 2007. The six core principles state that good governance means:

- (1) Focusing on the purpose of the Authority and on outcomes for the community including citizens and service users and creating and implementing a vision for the local area.
- (2) Members and officers working together to achieve a common purpose with clearly defined functions and roles.
- (3) Promoting the values of the Authority and demonstrating the values of good governance through behaviour.
- (4) Taking informed and transparent decisions which are subject to effective scrutiny and managing risk.
- (5) Developing the capacity and capability of members to be effective and ensuring that officers (including the statutory officers) also have the capability and capacity to deliver effectively.
- (6) Engaging with local people and other stakeholders to ensure robust local public accountability.

Peterborough has used these principles when gathering evidence to gain assurance that governance is robust, and have applied the format suggested by CIPFA (see diagram 1) towards preparing the Annual Governance Statement. After the first steps at objective 1, the core principles are evidenced to give assurance. By following this process a comprehensive review of governance arrangements is undertaken in line with CIPFA guidance.

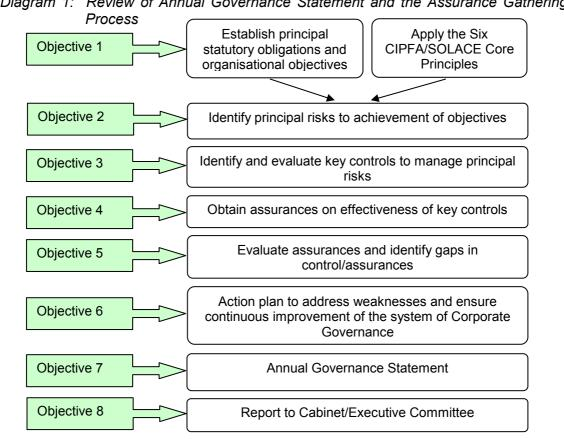


Diagram 1: Review of Annual Governance Statement and the Assurance Gathering

Peterborough City Council

Statement of Accounts 2008/09

The key elements of each of these core principles are as follows:

# Principle 1: Focusing on the purpose of the Authority and on outcomes for the community including citizens and service users and creating and implementing a vision for the local area

The Council has a clear statement of its purpose and vision as set out in the Corporate Plan which is published on an annual basis. A copy of the Corporate Plan can be found at: <u>http://www.peterborough.gov.uk</u>. The Corporate Plan sets out the overarching strategy for the Council including its priorities and the outcomes that it is seeking to achieve. The Plan provides a clear basis for corporate and service planning which is carried out in accordance with the Corporate Planning Cycle. The Council Plan has clear links to the Sustainable Community Strategy and Local Area Agreement.

#### The City's Vision:

"A bigger and better Peterborough that grows the right way, and through truly sustainable development and growth....

Improves the quality of life of all its people and communities, and ensure that all communities benefit from growth and the opportunities it brings.

Creates a truly sustainable Peterborough, the urban centre of a thriving subregional community of villages and market towns, a healthy, safe and exciting place to live, work and visit, famous as the environment capital of the UK.

The Council previously had four priority areas, broadly focusing on safety and the environment, health and well-being, improving our economy, and ensuring children have access to excellent educational opportunities. These have now been subsumed into those from the Sustainable Community Strategy. Each of these priority areas has a focus on a number of outcomes that will collectively deliver the improvements that Peterborough expects.

es	Plan and deliver a safe, attractive and environmentally friendly city		Creating the UK's environment capital	SCS
PCC Priorities	Achieve the best possible health and wellbeing	╞	Creating strong and supportive communities	& new
	Make Peterborough a better plan in which to live and work		Delivering substantial and truly sustainable growth	PCC Pr
Previous	Provide high quality opportunities for learning and ensure children and healthy and safe	╞	Creating opportunities - tackling inequalities	Priorities

The Vision is reviewed through a variety of means including ongoing analysis of performance information; a review of national and local drivers for change; consultation with stakeholders, including residents, businesses and partner organisations. This is structured around the Corporate Planning Cycle, so that any changes made are cascading through the organisation to inform and amend service and business plans.

The annually updated Corporate Plan contains a statement of objectives within each corporate priority. This describes the areas where we are focussing our activities over a three year period. This document also records information about the Council's services and finances, and lists targets for the next three years together with planned improvements. It includes performance indicators, both national and local, to show how

well we performed in previous years, plus our plans against these indicators for future years. All employees have been issued with pocket sized cards detailing the strategic priorities, in addition to priority posters being situated in all key council properties.

The Council ensures that its vision, strategic plans, priorities and targets are developed through robust mechanisms, and in consultation with the local community and other key stakeholders, and that its vision is clearly articulated and disseminated. The Council conveys vision for the future, strategic direction, priorities and targets to the community by a number of methods. The Corporate Plan, Policy Framework and Budget, Local Area Agreement and a variety of other plans and strategies are considered in public at Scrutiny Committees, Cabinet and Council Meetings. In addition, various forums are utilised to obtain feedback from stakeholders to help in shaping the future development of our vision for the future including future investment and services provided. As part of this process, any impact on governance arrangements will be identified and responded to.

The Council uses a range of methods to measure the quality of service for users in order to ensure that the Council can review the quality of service that is being provided. This includes carrying out satisfaction surveys and monitoring relevant performance indicators. The Council has a detailed performance management framework in place which is effectively used to monitor and manage performance. Performance is cascaded through service plans, individual employee appraisals and action plans. Performance reports are produced on a quarterly basis and is considered by the Council's Corporate Management Team (CMT), the Cabinet, and Scrutiny Committees. The information on performance is reported annually through the Corporate Plan and the report is also fed into the budget process. This ensures that the Council reviews and monitors the quality of service and reflects the needs of its users in its Corporate Plan and Medium Term Financial Plan in order to ensure improvement. A further development to improve performance has included the establishment of "critical issues" which are reported regularly through the CMT. These reports use a traffic light system to make interpreting results easier. This provides a focus on key areas which may require more attention or resource in order for the Council to achieve its objectives. The reporting process is under constant review in order to develop its maximum potential. The Council has put in place effective arrangements to deal with potential failures in service delivery. The Council has a comprehensive comments, compliments and complaints scheme. All employees are subject to performance and development review processes which should address any failures in service delivery by employees.

The Council maintains an objective and professional relationship with external auditors and statutory inspectors, as evidenced by the Annual Audit Letter.

Through reviews by external auditors, external agencies, Internal Audit, and internal review teams, the Council constantly seeks ways of ensuring the economical, effective and efficient use of resources, and for securing continuous improvement in the way in which functions are exercised, having regard to a combination of economy, efficiency and effectiveness. The Council has established an ambitious business transformation programme to take the Council forward. Rated as a three star authority, the City Council's performance has improved over recent years. However, the Authority is still inefficient in parts. In some areas outdated systems and processes make relatively simple tasks resource-intensive. In other areas a lack of shared systems means duplication and wasted resource.

There are two work streams for the transformation programme. The first focuses on procurement which aims to deliver ongoing annualised savings. The second is about driving efficiency – with the successes of the procurement strand providing funding for the efficiency agenda. The efficiency focus is on the use of ICT to simplify processes;

reducing the cost of business support; and rationalising current ICT-related supplies and service contracts. The organisation will become smaller and there will be a number of restructures to equip the council for its future activity. A range of corporately negotiated contracts mean that purchasing across the organisation is consistent and offers best value for money for the council as a whole. Teams across the council are proactive in identifying further efficiencies within their own work areas and across the council and business transformation consultants have trained many managers and team leaders to approach their work with a greater business focus. Customers are happy with the more co-ordinated service they receive from the council and as a result satisfaction ratings are rising. Other councils are beginning to visit Peterborough to learn about some of the best practice generated here.

These projects will ensure that the Council can effectively manage the budget process and future cash limit allocation. The Business Transformation Programme will aim to drive efficiencies across the Council from areas including the Corporate Procurement Strategy and procurement initiatives. Major projects in progress at 31 March 2009 include the proposals for an ICT Managed Service and the provision of services to other councils.

The council reviewed its contract standing orders and financial regulations in the year and these were approved by full Council in the summer 2007. Revised procurement rules and processes have been adopted and further refinements identified so as to ensure continuing improvement and simplification, whilst maintaining appropriate governance checks.

The Council continues to develop and refine systems for identifying and evaluating all significant risks, via CMT. Council approved a Risk Management Strategy in October 2004 and this has been annually refreshed through Cabinet, and more recently through the Audit Committee. Major changes to the overall risk profile of the council are reported through to members on the Audit Committee.

When the Council works in partnerships, it has a methodology which ensures that there is a common vision underpinning the work of the partnership that is understood and agreed by all partners. The Council works in many different partnerships, ranging from the strategic to the operational. The overarching vision for partnership working is set out in the Sustainable Community Strategy supported by the Local Area Agreement which articulates it. The Local Area Agreement sets out a range of outcomes that Peterborough and its various partnerships aim to achieve supported by clear, measurable targets and indicators. The constitution establishes a Partnership Framework which aims to ensure that all potential partnerships to be entered into by the Council have a common vision and clear objectives.

## Principle 2: Members and officers working together to achieve a common purpose with clearly defined functions and roles

The Council has set out a clear statement of the respective roles and responsibilities of the Executive (known as the Cabinet) and of the Cabinet's members individually and the Authority's approach towards putting this into practise. The Council is governed by a constitution which sets out the main control mechanisms including the appointment of a monitoring officer. The Council operates a Leader and Cabinet model of decision making. Although some decisions are reserved to full Council, there are a number of decisions which are made by Cabinet in accordance with the Local Government Act 2000. The role and form of composition of the Leader of the Council, and individual Cabinet Members is set out in Article 6 of Part II of the Council's Constitution. The Council's Constitution can be found at: <u>http://www.peterborough.gov.uk</u>. The Constitution provides that the Cabinet is responsible for all the functions of the Council that are not the responsibility of any other part of the Council. The manner in which

Cabinet business is transacted is governed by written procedures and principles contained in the Executive Decisions within and outside the Policy Framework within the Constitution. Individual Cabinet members receive regular feedback from the senior officers within their portfolios on the progress of objectives. Issues of strategic and corporate importance are referred to Cabinet.

The Council has set out a clear statement of the respective roles and responsibilities of councillors who are not part of the Cabinet, and councillors generally and of senior officers. All members of the Council attend council meetings. Councillors who are not part of the Cabinet are able to sit on the Scrutiny Panels (Health and Adult Social Care; Business Efficiency; Children's and Lifelong Learning; Community Development; and Environment) which can hold the Cabinet to account by reviewing decisions, undertaking reviews of the Council's functions, and consider any relevant matters affecting the city or its residents. These non-executive councillors also serve on regulatory committees (Audit; Planning and Environmental Protection; Standards; Licensing; and Employment). These regulatory committees consider a variety of non-executive functions. The general powers delegated to all Directors and specific powers delegated to individual Directors and Senior Council Officers are clearly set out in the Scheme of Delegation within the Constitution at <a href="http://www.peterborough.gov.uk">http://www.peterborough.gov.uk</a>.

The Council has developed protocols to ensure effective communication between councillors and officers in their respective roles. The Council's Constitution contains a significant amount of formal guidance in the form of procedure rules, codes, and protocols to ensure that councillors are aware of their roles, powers and duties in relation to the full Council Meeting, the Cabinet, Scrutiny and Scrutiny Panels, contracts and a Code of Conduct for Councillors. The Constitution also contains codes and protocols advising on the Code of Conduct of Officers and a specific protocol on Member / Officer Relations.

Information bulletins are circulated to Councillors on current local government issues and publications and regular briefings are provided on their role. Notices of all key decisions to be taken are published in the Council's Forward Plan in which the community is advised firstly that the decision is to be taken and secondly to whom representations can be made. In this was the public interest in major decisions to be taken by the Council is stimulated. Agendas, reports and published decisions are available to councillors and the general public via the Council's web pages. Also, the Council operates a Members' Enquiry service for all councillors to refer ward based issues to officers of the Council for investigation and comment.

The Leader and the Chief Executive recognise their role in ensuring good governance emanates throughout the organisation. They are acutely conscious that all the evidence shows that effective, complimentary working between a leader and a chief executive is key to the effectiveness of a local authority. They have therefore developed a clear understanding of their respective roles within the context of the Council's objectives. Their regular meetings help ensure that they communicate frequently and effectively and share intelligence on any issues where role confusion might otherwise be possible.

The Council has in place mechanisms to allow effective, independent and rigorous examination of the proposals and decisions of the Cabinet by Scrutiny Committee. Key decisions are taken at full meetings of the Council or Cabinet and are published in a forward plan. The Scrutiny Committee has no decision making powers but monitors the performance of the Leader and Cabinet and scrutinises services and policies throughout the Council. The Chairman or any Councillor can call in for review by the Scrutiny Committee meetings are open to the public. In order to facilitate greater transparency and challenge within the organisation, in May 2006, Full Council

agreed to the establishment of a separate Audit Committee in line with recognised best practice within local government.

The Council has set out the terms and conditions for remuneration of members and officers and an effective structure for managing the process, including an effective Employment Committee. Remuneration terms and conditions of the Council's officer base are strategically managed by the Human Resources Division within the Chief Executive's Directorate. Individual Directors are responsible for Human Resources issues within their service areas for staff below Head of Service level. In addition, the Council implemented a job evaluation scheme in March 2008 which has been utilised to establish single status harmonisation. The terms and conditions of members are clearly set out in the Members' Allowances Scheme within the Council's Constitution. The Scheme covers basic and special responsibility allowances, and pensions. The Scheme is approved by the Council following preparation and review by an independent Panel.

The Council has determined a scheme of delegated and reserve powers within the Constitution, including a formal schedule of those matters specifically reserved for collective decisions by the Council taking account of relevant legislation and it ensures that it is monitored and updated when required. The Council's Scheme of Delegation is included in the Constitution which is updated as required. This clearly sets out functions reserved to the Full Council Meeting, the Cabinet Councillors, collectively and individually, and other decision-making bodies of the Council including officer delegated powers.

The Constitution contains a list of Policy Framework items which must be approved by the Council Meeting and in respect of which the view of Scrutiny Committees and the Cabinet Meeting collectively are considered.

The Council ensures that effective management arrangements are in place at the top of the organisation. The Council has made the Chief Executive responsible and accountable to the authority for all aspects of operational management. The Chief Executive as Head of Paid Services is responsible for all matters associated with the professional management of the Council. Following consultation during summer 2008, a new senior management structure was introduced in September 2008. The Chief Executive is assisted by a Deputy Chief Executive and Executive Directors, each of which is responsible for a designated strategic area of the Council's service. The overall management structure of the Council, showing in general terms how officers are deployed and managed, is published in Part 7 of the Constitution.

The Council has in place an Executive Director (Resources) to be responsible to the Authority for ensuring that appropriate advice is given on all financial matters, for keeping proper financial records and accounts, and for maintaining an effective system of internal financial control. The functions of the Executive Director (Resources) as the Council's Section 151 officer are set down in statute and are defined in the Constitution. As part of their function, there is a requirement to present fairly the financial position of the Council at the accounting date and its income and spending for the financial year (ended 31 March 2009), including:

- Selecting suitable accounting policies and applying them consistently;
- Making judgments and estimates that are reasonable and prudent;
- Complying with the Code of Practice on Local Authority Accounting in Great Britain, together with International Financial Reporting Standards;
- Keeping proper, up to date accounting records; and
- Taking reasonable steps for the prevention and detection of fraud and other irregularities.

The Executive Director (Resources) is also responsible for ensuring that there is an adequate and effective system of internal audit of the Council's accounting records and of its systems of internal control.

In addition the Council has appointed a Monitoring Officer to be responsible for maintaining the Council's Constitution, the promotion and maintenance of high standards of conduct and has the status to provide advice and support and to coordinate training to Members. The Council employs a Council Solicitor to ensure that all applicable statutes, regulations, and other relevant statements of good practice are complied with. The functions of the Council's Monitoring Officer are clearly set out in Article 11 of the Constitution.

## *Principle 3: Promoting values for the authority and demonstrating the values of good governance through upholding high standards of conduct and behaviour*

The Council has designated the Solicitor to the Council as the Monitoring Officer. It is the function of the Monitoring Officer to ensure compliance with established policies, procedures, laws and regulations. After consultation with the Chief Executive and Executive Director (Resources) they will report to the full Council if they consider that any proposal, decision or omission would give rise to unlawfulness or maladministration. Such a report will have the effect of stopping the proposal or decision being implemented until the report has been considered.

Furthermore, the Council has put in place arrangements to ensure that its procedures and operations are designed in conformity with the appropriate ethical standard. The Constitution provides that the Monitoring Officer will contribute to the promotion and maintenance of high standards of conduct and ethics through the provision of support to the Standards Committee. The Standards Committee and the Monitoring Officer monitor the procedures and operations to ensure their continued compliance.

The Council has developed and adopted a number of codes and protocols that govern both Member and officer activities - published in Part 5 of the Constitution - defining the standards of behaviour such as:

- Members Code of Conduct
- Officers' Code of Conduct
- Member / Officer Protocol
- Planning Code of Conduct
- Member Declarations of Interest
- Gifts and Hospitality

The Council has developed and maintained an effective Standards Committee, with independent members including the Chair, which acts as a means to raise awareness and take the lead in ensuring high standards of conduct are firmly embedded within the local culture. The terms of reference are clearly set out in the Constitution. The Council has adopted the Code of Conduct which provides that members must declare personal interests in matters and also not take part in the decision making process if they have a prejudicial interest.

The Council has put in place arrangements to ensure that members and employees of the Authority are not influenced by prejudice, bias or conflicts of interests in dealing with different stakeholders and has put in place appropriate processes, such as the Officers Code of Conduct, to ensure that they continue to operate in practice.

Legal Services has achieved Lexcel accreditation, which is the Law Society's practice management standard, only awarded to solicitors who meet the highest management and customer care standards. Lexcel accredited practices undergo rigorous independent assessment every year to ensure they meet required standards of excellence in areas such as client care, case management and risk management.

The Council has maintained Investors in People accreditation throughout the organisation on an individual departmental basis. This quality framework ensures that the Council's employees have the right knowledge, skills and motivation to work effectively.

Building Control Services and Library Services have achieved accreditation under the Charter Mark standard, which is the government's national standard for excellence in customer service.

The financial management of the Council is conducted in accordance with the financial rules set out in the Constitution and with Financial Regulations. The Council has designated the Executive Director (Resources) as the statutory Chief Finance Officer in accordance with Section 151 of the Local Government Act 1972. The appropriate governance arrangements are put in place to ensure that:

- Accounts and financial records meet the requirements of statutes, regulations, accounting conventions and codes of practice.
- An independent audit function is maintained to carry out an examination of accounting, financial and other operations of the Council.
- Financial statements are in place across the Council to deliver a framework for financial control, provide accurate, timely and consistent monitoring information, and sound advice on financial decisions to be made by officers and members.

The Council has a Medium Term Financial Strategy, reviewed annually, under which it plans its finances over a three year rolling period. The Council sets annual revenue and capital budgets and these are monitored throughout the year by various mechanisms. Budget monitoring reports are taken to Management Teams and Members on a regular basis.

The Council's Internal Audit service complies with the Accounts and Audit Regulations 2003 (amended 2006) and operates in accordance with the "*CIPFA Code of Practice for Internal Audit in Local Government in UK 2006*". The Head of Internal Audit has unrestricted access to all Council records and property, and the organisational independence to form an objective opinion on the adequacy and effectiveness on the whole system of internal control. The work of Internal Audit is planned using risk assessments, assurance from other inspectorates, and discussions with Directors and Heads of Service; and annual plans are formulated and approved by Audit Committee. The work includes not only reviews of financial control, but also of risk management, control over the achievement of organisational policies and objectives, and compliance with laws and regulations. The outcome of all audit reviews are reported to the appropriate Director, and matters of concern are raised with the Chief Executive, Executive Director (Resources), Leader of the Council and the Chair of Audit Committee.

## Principle 4: Taking informed and transparent decisions which are subject to effective scrutiny and managing risk

The Council has several committees which carry out regulatory or scrutiny functions which encourages constructive challenge and enhances the Authority's performance overall. The Council's established scrutiny function consists of a number of Scrutiny Panels and an overall Scrutiny Committee. The function is reviewed regularly. An annual "Scrutiny report" is produced. The Council also participates in a number of joint scrutiny arrangements, principally with local health authorities.

The Scrutiny Panels review and / or scrutinise decisions made or actions taken in connection with the discharge of any of the councils functions.

	FULL COUNCIL CABINET Scrutiny Committee		
	Ľ	<u> </u>	
Scrutiny Panels		Regulatory Committees	S
Health and Adult Social Care		Audit	
Business Efficiency		Planning and Environme	ntal Protection
Children's and Lifelong Learning		Standards	
Community Development		Licensing / Licensing Ac	t 2003
Environment and Community Safety		Employment	

The regulatory committees each have a specific function.

- Audit. To provide assurance about the adequacy of the internal controls; financial accounting and reporting arrangements; anti-fraud and anti-corruption arrangements; that effective risk management is in place; and issues raised by internal and external audit. The expectation from this committee is that its work is intended to enhance public trust in the corporate and financial governance of the council. This committee was first established in June 2006 and is based on best practice as prescribed by CIPFA. The Council has a confidential reporting policy ('Whistleblowing') which is embedded in the constitution and has been publicised to staff. The policy is also on the Council's web site so that contractors are aware of the policy. Any reports under whistleblowing are also reported in to committee.
- Planning and Environmental Protection. The committee decides planning applications for building development, including new homes, commercial buildings, alterations and change of use, where permission is not granted under delegated authority. There is also an enforcement function, where breaches of planning control are referred to the committee. To ensure that the citizens of Peterborough can engage with the Council a public speaking scheme is in operation.
- Standards. Standards Committee is a group of ten people appointed by the council to promote high standards of conduct by city councillors, parish councillors and coopted members. Five committee seats are taken by independent people ordinary members of the public who have responded to our advert in the local press and applied to join the committee. They give their time voluntarily, to serve the community. One of these independent people chairs the committee. The remaining places are made up by five city councillors being representatives from each political party. Two elected parish councillors also sit on the committee. The committee promotes and maintains high standards of conduct by city and parish councillors, encourages all councillors to observe the Code of Conduct, informs councillors about the Code of Conduct and helps them to avoid inadvertent breaches, arranges training on matters relating to the Code of Conduct and deals with any complaints about breaches of the Code of Conduct by a councillor which have been referred back to the city council by the national Standards Board for England. Since 2008, complaints have been investigated within the Council by the Corporate Fraud team.
- Licensing / Licensing Act 2003. The Licensing Committee considers whether to issue, suspend, revoke, refuse to renew, or amend conditions to licences such as hackney carriage and private hire vehicles where not delegated to officers, or the relevant officer has referred the application to the Licensing Committee. Separately, the Licensing Act 2003 Committee considers whether to grant, refuse or amend conditions to licences for premises that serve alcohol, late night refreshment and / or provide entertainment where the council has received representations from relevant authorities or interested parties.

• Employment. The Employment Committee appoints senior officers and decides terms of employment, determines employee procedures and implements the council's equal opportunities policy. A separate sub-committee hears employee appeals.

In addition to the regulatory committees above, there are two other committees in operation which are not public meetings, these being the Members' Allowances Committee and the Appeals Committee (Service Issues). The Members' Allowances Committee is an independent panel consisting of members of the public and is held annually. The committee recommends to council a scheme of payments to councillors in recognition of their public service and advises on appropriate levels of allowances to cover expenses. The Appeals Committee (Service Issues) can call upon the Appeals Panel for additional members to hear particular appeal cases. This will ensure that sufficient members are available to hear appeals, the members hearing an appeal must have received relevant training in the issue in question, and that members hearing an appeal were not involved in the original decision which is in question.

To ensure that professional advice on legal and financial matters is available and recorded well in advance of any decision and is used appropriately when decisions have significant legal or financial implications. The Council's decision making procedures specifically require the inclusion of legal and financial advice in reports on matters requiring an Executive decision.

As well as decisions made by Members, ongoing managerial decisions must be made to ensure the business is provided. Various principles, protocols, policies and procedures are in place to ensure there is a consistent treatment across the council.

# *Principle 5: Developing the capacity and capability of members and officers to be effective*

In developing Members' skills, the Council has an overall development strategy for Members. This strategy states that the Council is committed to providing learning and development opportunities to assist members in developing and maintaining the skills and knowledge required in fulfilling their roles as members. The Council's stated commitment is to develop a supportive learning environment for member development to encourage members to make full use of learning and development support.

The council does provide induction programmes tailored to individual needs and opportunities for members and officers to update their knowledge on a regular basis. The Council has a comprehensive induction scheme for Members which covers all aspects of the council together with specific targeted training for key committee work. As and when new members are appointed, this is delivered. In February 2008, the Council issued an Audit Committee Handbook to assist in the development of audit committee members. All new and transferring employees will receive an effective induction tailored to their needs, although there are key messages given to all: such as freedom of information and data security, procurement and financial regulations. The line manager is responsible for ensuring that the induction process is tailored to the needs of the individual and for ensuring that the process is carried out thoroughly and effectively. Each induction must conform to the minimum standards set out in the Council's checklist.

The Head of Paid Service, Chief Financial Officer and Monitoring Officer are all given clear and specified roles within the Constitution. The Constitution provides that these officers will have the appropriate resources given to them in order to perform their statutory roles.

For officers the Council has comprehensive job descriptions and person specifications to ensure that staff have the skills to carry out those roles and thereafter the Council is committed in ensuring appropriate training for staff. Developing skills on a continuing basis to improve performance including the ability to scrutinise and challenge, and to recognise when outside expert advice is needed. The Council has a comprehensive review, Annual Performance and Development scheme, which ensures that performance is constantly being improved and monitored. Where capability issues are identified, appropriate processes are in place to try to resolve these.

A comprehensive business transformation programme is in place to improve / simplify the processes and procedures in place to make the council more efficient and accessible. This ongoing programme of events, once these are embedded, the council will be more effective.

## *Principle 6: Engaging with local people and other stakeholders to ensure robust public accountability*

The Council has made clear to itself, all staff and the community to whom each part of the Council is accountable and for what. This is set out in the Council's Constitution.

It has a well developed communication strategy that sets out the channels of communication that are to be used to reach all sections of the community and other stakeholders. Communication channels include: newspapers, MORI Surveys, press releases, internet, public question time at committee meetings, public speaking on planning applications, open forums, member surgeries etc.

It uses a range of measurements, all dependent on the aims and objectives of the individual campaigns to measure their effectiveness. The Council also uses Best Value Performance Indicator information on satisfaction with communication with and from the Council as a measure of the effectiveness of its communications.

The Council has in place arrangements to enable it engage with all sections of the community effectively. These arrangements recognise that different sections of the community have different priorities and establish explicit processes for dealing with these competing demands. This is demonstrated by the fact that the Council has well established methods of engaging with the community including:

- Citizens Panel;
- Focus groups (face to face and on-line) with, for example, refugees and asylum seekers, disabled people, young people, older people;
- Voluntary and community sector network;
- One-off consultation events;
- Public meetings.
- Employee forums / Joint consultative forum;

All consultation is carried out for purpose and is not generic so that it deals with specific issues. The Council recognises that different sections of the community have different priorities and is able to analyse consultation results on this basis.

On an annual basis the Council publishes the Corporate Plan giving information on the authority's vision, strategy, plans and financial statements as well as information about its outcomes, achievements and the satisfaction of service users in the previous period. The forward looking section of the plan which sets out the authority's vision, strategy and plans, and medium term financial plans for the coming period is published in March / April each year. The backward looking section of the plan outlining information on outcomes, achievements, financial outturn and Performance Indicators, including satisfaction of service users, is published by 30 June annually. A summary of this information is published as an annual report for public consumption.

Council employees also need to see accountability and the protection of their rights. The Council's confidential reporting policy (Whistleblowing) is set out in the Council's Constitution. The policy states that the Council is committed to the highest possible standards of openness, probity and accountability. The policy aims to:

- encourage employees to feel confident in raising serious concerns and to question and act upon concerns about practice,
- provide avenues for employees to raise those concerns and receive feedback on any action taken,
- ensure that employees receive a response to their concerns and that they are aware of how to pursue them if they are not satisfied,
- reassure employees that they will be protected from possible reprisals or victimisation if they have a reasonable belief that they have made any disclosure in good faith.

The policy sets out in detail the safeguards that apply. In addition, the Council has a range of effective policies and procedures including:

- Code of Conduct for Employees
   Health and Safety Policy

Grievance Procedures

Diversity and Equalities Policies

• Dignity at Work Policy

When working in partnership the Council ensures that engagement and consultation undertaken by the partnership is planned with regard to methodology, target audience and required outcomes. Existing mechanisms and groups are used where appropriate. In the work cycle of the partnership it is clear and demonstrable to the public what happens to any feedback and the positive changes that are made as a result. All consultation activity carried out by the Council is registered on the Corporate Register of Consultation. The Council issues Consultation Guidance to all members which sets out clear processes to be followed as well as helping to identify the most appropriate methods of consultation and feedback, depending on the audience.

#### **Review of Effectiveness**

Peterborough has responsibility for conducting, at least annually, a review of the effectiveness of its governance framework including the system of internal control. The review of effectiveness is informed by the work of the executive managers within the authority who have responsibility for the development and maintenance of the governance environment, the Head of Internal Audit's annual report, and also by comments made by the external auditors and other review agencies and inspectorates.

Following new guidelines issued on governance by CIPFA / SOLACE, the Head of Internal Audit produced a revised Local Code of Governance. This was endorsed in March 2008.

Peterborough City Council has adopted the Leader and Cabinet model of political management under the Local Government Act 2000. Ultimate authority rests with the Council meeting as a corporate body ("Full Council") but policy in specific areas is delegated to Cabinet portfolio holders. Minutes of all meetings are freely available. The Council has a Conservative administration. This has operated effectively throughout the year, with difficult decisions being taken through formal routes, maintaining transparency in the process. Scrutiny Committee provides assurance across a wide range of corporate governance issues. it can "call in" a decision which has been made by the Cabinet but not yet implemented, to enable it to consider whether the decision is

appropriate. As detailed above within the Governance Framework, various committees and Scrutiny Panels have been established to allow Members to establish "task and finish" groups, which can look at particular issues in depth, taking evidence from internal and external sources, before making recommendations to the Cabinet.

Member elections are conducted on a rolling basis over a four year cycle. This allows the electorate to approve the Council's policies and practices by re-electing Members who have displayed good governance credentials, and facilitates democratic accountability. It also presents an opportunity for a more diverse population representation on the Council. In recent years Peterborough has been subject to a number of cases of electoral fraud. Following a review of the internal processes, changes were successfully implemented during the May 2008 elections.

The Standards Committee enables member scrutiny to be undertaken in a formal setting. This committee reinforces the corporate governance credentials of the Council and ensures that infractions of the established governance procedures are examined. Each meeting receives reports from the Monitoring Officer and details of any referrals from the Standards Board for England. Other issues discussed during the year have included a new Code of Conduct for Members, a revised Local Code of Conduct in relation to Planning and Licensing, and the CRB checks for Members. Recent changes in legislation now allow the Standards Committee to assess complaints made against Members locally, and to enable this to happen, Peterborough has developed its own protocol in this area.

The Audit Committee is an established component of the corporate governance regime. It undertakes the core functions of an audit committee following CIPFA guidance outlined in the *Audit Committee - Practical Guidance for Local Authorities*. The committee meet regularly and reviews financial information including the annual statement of accounts and governance statement, quarterly internal audit performance reports, external audit reviews, risk management updates including reviews of the overarching strategy, and fraud related matters. Annually, the Internal and External Audit Plans are approved through the committee.

Internal Audit is responsible for monitoring the guality and effectiveness of systems of internal control. A risk model is used to formulate an annual plan, and from which the annual workload is identified. There are a number of key factors for assessing the degree of risk within each auditable area. These have been used in Internal Audit's calculation and are based upon the following factors: control environment, management arrangements, materiality, system complexity and corporate significance. The reporting process for Internal Audit requires a report of each audit to be submitted to the relevant service manager and / or chief officer. On a monthly basis, completed reports are also circulated to the Chief Executive, Executive Director (Resources), Leader of the Council and the Chair of Audit Committee. Each report includes recommendations for improvements that are included within an action plan (and graded as Critical, High, Medium or Low) and requires agreement or rejection by service manager and / or chief officers. The process includes follow up reviews of recommendations to ensure that they are acted upon, usually within six months. All audit reports are graded in terms of an assessment on the overall control environment in place within that system. Current opinion classifications are shown overleaf:

Full assurance	The system is designed to meet objectives and controls are consistently applied that protect the Authority from foreseeable risks	
Significant assurance	The system is generally sound but there are some weaknesses of the design of control and / or the inconsistent application of controls. Opportunities exist to mitigate further against potential risks	
Limited assurance (*)	There are weaknesses in the design of controls and / or consistency of application, which can put the system objectives at risk. Therefore, there is a need to introduce additional controls and improve compliance with existing ones to reduce the risk exposure for the Authority	
No assurance (*)	Controls are weak and/or there is consistent non-compliance, which can result in the failure of the system. Failure to improve controls will expose the Authority to significant risk, which could lead to major financial loss, embarrassment or failure to achieve key service objectives	
(*) Penorts with these ratings are reported to the Audit Committee for member		

(\*) Reports with these ratings are reported to the Audit Committee for member scrutiny

A rating of No Assurance requires immediate management attention and arrangements will be made for a further review to be carried out at a later (agreed) date.

The Internal Audit service is subject to regular inspection by PricewaterhouseCoopers, our external auditors, who place reliance on the work carried out by the section. During 2007 the Internal Audit service was subject to external review by PwC and this was followed up in January 2009. A number of recommendations were made and have been implemented.

The Head of Internal Audit provided an annual opinion on the status of the Council in terms of the governance and overall controls. For this year they have provided an unqualified opinion.

Risk management is handled through a range of mechanisms outlined in the previous section. Risk owners are in place for all corporate risks. The risks cascade down to the services, who manage the risks via the service planning process and regular review. Corporate risks are revisited through CMT. Risks are accounted for in all project planning, the creation of the Medium Term Financial Strategy and other Council operations as an inherent part of normal procedure.

There are various sources of assurance the Council has gained in order to underpin its framework. These include:

- Assurance from Directors. A separate annual evaluation questionnaire is circulated to Executive Directors. Covering their strategic role, the questionnaire evaluates:
  - Policy and decision making; Financial and asset management;
  - Service delivery; Staff;
  - Strategic and Operational Risk Management;
     Information governance; and The control environment.
  - Performance management;
  - Partnerships with other public bodies, voluntary and community organisations;

- Assurance from Heads of Service. All Heads of Service are requested to complete an annual assurance statement which covers all aspects of their managerial role. This is used to confirm that corporate governance processes, risk and internal control systems have been operating within their areas of responsibility. It covers such areas as:
  - The control environment for establishment of principal statutory obligations and organisational objectives;
  - Identification of Principal Risks to Achievement of Objectives;
  - Identifying and Evaluating Key Controls to Manage Principal Risks; and
  - Obtaining Assurance on Effectiveness of Key Controls
- Assurance from the Audit Commission, other Inspection Agencies and External Audit. During 2008, the Audit Commission undertook a comprehensive review of the workings of the Council. This included reviewing the Council's Direction of Travel; revisiting the Corporate Assessment Use of Resources position; and various value for money and compliance reviews. On completion of their work, a Joint Audit and Inspection Letter is issued to the Council. The last Joint Audit Letter was issued March 2009 for the financial year 2007 / 2008, and was discussed and endorsed at meetings of the Cabinet and Audit Committee on 30 March 2009. The main conclusions from the Letter are:
  - Deadlines for the production and publishing of final accounts by 30 September 2008 were met, and an overall unqualified audit opinion provided;
  - An overall underspend on the budget was achieved in 2007 / 2008;
  - Continued progress in management arrangements relating to data quality, although a number of elements could be improved further, for example partnership working data quality;
  - Continued improvements in a number of Use of Resources Comprehensive Performance Assessment areas. In particular significant improvements in Internal Control since 2007;
  - The council maintained its score of "performing well" overall;
  - Significant challenges for future years include the move towards the Comprehensive Area Assessment; the economic downturn and its impact on the growth and regeneration programme; the transformation of practices within Children's Services; and the completion of major capital schemes.

The actions arising from the significant control issues detailed in last years Annual Governance Statement have been monitored throughout the year and reported through to Audit Committee

#### Significant Governance Issues

The review of the effectiveness of the governance framework has identified some issues which are shown below along with the action plans that are in place to address them and ensure continuous improvement of the system. The issues were identified as a result of the review of arrangements and by the work of external and internal audit. Whilst there are no "significant" control deficiencies to report, the following are included as issues that may attract public interest.

The 2007 / 2008 Annual Governance Statement identified 5 key areas as issues to be addressed which have required attention to ensure continuous improvements are

	Governance Issues 2007/08 – Progress made:			
	Activity	Area for Improvement	Lead Officer / Progress	
2008- 01	Management of the Private Finance Initiative (PFI)	The Council signed up to a PFI for the transformation of secondary school education. Regular monitoring is required to ensure that the project delivers to its objectives and those risks are appropriately identified and mitigated.	Director of Children Services Ongoing monitoring is undertaken of the PFI contract. Specific accounting treatment is maintained within the council's accounts to ensure correct recording of charges over the life of the contract. Ongoing.	
2008- 02	Development of Local Area Agreements	The authority is increasingly engaged in partnership working with both the public and private sector. There is an increased expectation in terms of establishing assurance on governance arrangements for the growing number of partnership and joint working activities.	Original remit of Assistant Chief Executive. Lead Officer has reverted to the Deputy Chief Executive following a review of the senior management structure. Agreements have been established with each provider - whether public, private or voluntary sector. Continue to roll out the partnership protocols developed and the associated toolkit. Ongoing.	
2008- 03	Business Continuity	Business continuity is a risk for every business. The Council needs to ensure those services which are required to produce and test business continuity as well as (emergency) resilience plans, do so.	Original remit Director of Environment and Community Services. Lead Officer has reverted to the Executive Director (Operations) following a review of the senior management structure. During 2007, an actual incident took place, the flooding of a key council building, resulting in a business continuity plan being put into action. Following this, a working group was set up to establish the lessons to be learnt, and any further changes required to ensure smoother delivery / mitigate any future disasters. Various developments and changes have been proposed and these have been communicated and endorsed by CMT. Ongoing business continuity and disaster recovery exercises are undertaken, the last being in December 2008, primarily in relation to the cessation of ICT systems / buildings. Further exercises based on different scenarios are planned on an ongoing basis. Ongoing.	
2008- 04	Safeguarding electronic data	Fundamental reviews of the ICT infrastructure during the year have established a clear blue print to ensure the protection of the interests of the council, its employees and the	Executive Director (Resources) Whilst the council itself has not experienced any data losses, it is mindful of incidents in other public sector bodies. An incident team was created in October 2008 with the Primary Care Trust (and coordinated by them) following a potential issue within a family centre. Exemplary	

delivered. Regular reports have been taken to Audit Committee providing progress against the agreed actions.

	Governance Issues 2007/08 – Progress made:			
	Activity	Area for Improvement	Lead Officer / Progress	
		citizens of Peterborough.	practice was followed.	
			Flowing from this, various encryption arrangements have been put in place in relation to laptops within the Council and the use of USB data sticks has been restricted.	
			Increased awareness has been made across the Council with the establishment of separate pages on Insite detailing practical advice on data security.	
			Within the Council, a working group has been commissioned to look further in to the safe storage and transfer of data to authorised sources. The Council has to be compliant with a number of government initiatives, for example, Government Connect project by 31 March 2009, although the deadline for all councils has been extended to 30 September 2009. An action plan is in place to deliver, which includes changes to the IT architecture and councils policies. This is a time critical project to provide a secure environment for data exchanges. If the Council fails to meet the deadline, central government departments will cease to support information exchanges (in particular DWP).	
2008-	Data quality	Data quality arrangements	Ongoing. Executive Director (Resources)	
2008-	Data quality	were assessed as weak by	, , ,	
		the External Auditors.	Data quality arrangements have improved, with the externally assessed score moving to a 3 (from 2). A Data Quality policy and strategy has been implemented and regularly reviews are undertaken of data quality and the establishment of expected standards by Performance Improvement.	
			Regular monitoring reports are taken to CMT.	

The following have been identified as being key governance issues for action during 2009 / 2010.

	Governance Issues 2008/09				
New Activity		Area for Improvement	Lead Officer		
2009- 01	Credit crunch - lower	Direct impact from the credit crunch places pressure on the Council's ability to meet its Medium	Executive Director (Resources)		
	income	Term Financial Strategy and corporate priorities within allocated budgets.	Monthly budgetary control reports to		
		Budgets have been scrutinised to identify savings without cutting services. Ongoing monitoring of	Corporate Management Team		
		costs and income levels are required to ensure that budgetary pressures are identified on a timely basis throughout the year.	Quarterly reports to Cabinet		
2009- 02	Credit crunch - increase in	There has been an economic downturn across the whole community, whether in the form of	Director of Adult Social Services and		

	Governance Issues 2008/09				
N	ew Activity	Area for Improvement	Lead Officer		
	service requirements	unemployment, reduced wages, shorter working hours etc. Because of the impacts on social well- being, there is a real possibility that there will be an increase in the need for council services.	Performance Ongoing		
		Careful monitoring is required of any increased need for advice, counselling, mental health-type preventative services.			
2009- 03	Credit crunch - impact on capital	The Council has a number of high profile projects in progress. There is extensive public interest and resources in the capital programme are limited. The	Executive Director (Resources)		
	disposal	Council must ensure that resources and risks are managed and prioritised effectively and that the budget is not overspent.	The budget assumed a risk element for capital values and also the targets are closely monitored		
2009- 04	Collapse of Icelandic	The Council undertook an immediate review of its investment arrangements following the failure of the	Executive Director (Resources)		
	Banks and loss of investment	Icelandic banks in October 2008, in which it has £3million invested. Separate reports have been taken to Cabinet and Scrutiny Committee covering the strategy. Ongoing updates to be provided.	Ongoing review of lending list		
2009- 05	Effective governance	Further enhance effective corporate governance arrangements. This will be achieved by reviewing internal structures and democratic decision making processes. This will ensure that there is more effective coordination of governance arrangements and strong governance is more clearly and easily integrated within corporate decision-making.	Solicitor to the Council Ongoing		
		Effective action is taken where non-compliance is found in either business process or legislation			
		Enhance arrangements to identify, receive and evaluate reports from non-audit internal and external assurance providers identifying areas of weakness in controls and to ensure risks and recommendations are addressed.			
2009- 06	Single status agreement	The Council has implemented the Single Status agreement which was made nationally between the National Joint Council for Local Government and Signatory Trade Unions in March 2008. A year on, the council is assured through an independent audit that its pay structure is now free of gender-based inequalities and therefore that the SSA has done its job. Nonetheless, there remain a number of specific appeals to consider, and litigation connected to "backward-looking" cases is progressing through the employment tribunals. The litigation itself and the awards that might be made should some cases succeed represent financial risk for the Council which is actively managed by a project board chaired by the Deputy Chief Executive with Human Resources, Financial and Legal attendance. The initial team of interims officers running the Job Evaluation process and SSA project has been	Deputy Chief Executive Quarterly review		

Governance Issues 2008/09				
N	ew Activity	Area for Improvement	Lead Officer	
		within the significantly reduced Human Resources budget that has been achieved.		
2009- 07	External Audit	Ensure that the actions raised by External Audit in various reports are addressed	Executive Director (Resources)	
	recommenda tions		Ongoing reports to Audit Committee	
2009- 08	Sickness absence	With reductions in the workforce, there is the potential for additional pressures on remaining staff to deliver services. If not carefully managed, there could be an increase in sickness levels. The Council has developed revised procedures to tackle	Deputy Chief Executive Monthly reports to Corporate and	
		sickness throughout the organisation. To monitor enhancements in procedures covering sickness absence to assess the effectiveness of such changes.	Departmental Management Teams	
2009- 09	Effective recruitment	To further enhance procedures covering the area of recruitment to ensure that all appropriate pre-	Deputy Chief Executive	
	checks	employment checks are completed prior to employees commencing work	Quarterly reports	
2009- 10	Internal Audit Recommend	Ensure that the actions raised by Internal Audit in various reports are addressed (specific emphasis	Executive Director (Resources)	
ations	on LIMITED or NO ASSURANCE)	Quarterly reports to Audit Committee		
2009- 11	Shared services	The council is embarking on a programme of shared services and other delivery options which	Executive Director (Resources)	
		are expected to generate financial savings and other benefits. A controlled programme has been developed which will monitor the implementation and delivery of services through these arrangements.	Regular reports to Business Efficiency Panel	
2009- 12	Audit Letter - service		Executive Director (Resources)	
	performance	in Audit Letter)	The overall quality of the Benefits Service is maintained as EXCELLENT. Collection rates are closely monitored and ultimate collection rates are being achieved.	
			Production of monthly performance reports	
2009- 13	Risk management	anagement the Operations Directorate. There is an ongoing need to ensure that risk management is fully	Executive Director (Operations) Quarterly refresh of	
		embedded at an operational level in service management, aligned to performance management and define risk appetite.	risk registers	

Otherwise, there are no corporately significant governance issues reported for the year ended 31 March 2009. Issues that would have a material effect on the accuracy of financial statements of the Council for the year ended 31 March 2009 have not been found during Internal Audit work.

The constant change environment in which the Council operates also requires on going review of our governance arrangements. The changes in financing arrangements, together with new methods of service delivery embraced by the Council bring with them new risks and control issues. The Council will continue to monitor change and take appropriate action to manage risk arising from future developments in service delivery.

We propose over the coming year to take steps to address the above matters to further enhance our governance arrangements. We are satisfied that these steps will address the need for improvements that were identified in our review of effectiveness and will monitor their implementation and operation as part of our next annual review.

Signed:	Signed:
Gillian Beasley, Chief Executive	Councillor Marco Cereste, Leader of the Council
Date:	Date:

### Glossary

*Accruals* - The concept that revenue and capital income and expenditure are recognised as they are earned or incurred, not as money is received or paid. Transactions are treated on an accruals basis with income and expenditure due as at 31 March brought into the accounts.

Annual Governance Statement – identifies the systems that the Authority has in place to ensure that its business is conducted in accordance with the law and proper standards and that public money is safeguarded.

*Authority* – is a shortened name for 'Local Authority' – see below.

*Balance Sheet* - Fundamental to the understanding of a local authority's financial position at the year-end. It shows the balances and reserves at an authority's disposal and its long term indebtedness, and the fixed and net current assets employed in its operations.

*Balances* – The non-earmarked reserves of a local authority, which are made up of the accumulated surplus of income over expenditure. This is known as the General Fund Balance for all the other services provided by the Council. Adequate revenue balances are needed to meet unexpected expenditure or a shortfall of income. A local authority may decide to use its revenue balances to reduce its budget and thus its call on the Collection Fund.

*Budget (Medium Term Financial Strategy)-* A statement of a local authority's plans for net revenue and capital expenditure over a specified period of time.

*Capital Adjustment Account* – This account was created at midnight on 31 March 2007 and its opening balance was made up of the balance on the Fixed Asset Restatement Account (FARA) and the Capital Financing Account.

*Capital Charge* - A charge to service revenue accounts to reflect the cost of fixed assets used in the provision of their services.

*Capital Expenditure* - Expenditure on the acquisition or development of major assets which will be of use or benefit to a local authority in providing its services beyond the year of account.

*Capital Financing Account* – This account existed prior to 2007/08 to hold the difference between amounts provided for depreciation of fixed assets and that required to be charged to revenue to repay the principal element of external loans. The balance on this account as at 31 March 2007 was combined with balance on the Fixed Asset Restatement Account (FARA) to form the new Capital Adjustment Account.

*Capital Grant* - A grant received towards the capital expenditure incurred on a particular service or project. Capital grants can be made by a local authority, for example, to homeowners to meet the cost of improving their houses.

*Capital Receipts* - Proceeds from the sale of fixed assets, e.g. land and buildings. The proceeds can be used to finance new capital expenditure or repay debt. It cannot be used to finance revenue expenditure.

*Collection Fund* - A statutory fund in which a local authority records transactions for Council Tax, Non-Domestic (Business) Rates and residual Community Charges

*Community Assets* - Assets that the local authority intends to hold in perpetuity, that have no determinable useful life, and that may have restrictions on their disposal. Examples of community assets are parks and historic buildings.

*Council* – means 'Peterborough City Council' specifically. The Council is a local authority and this term is used in these definitions, and in the Statement of Accounts', to define any or all Councils.

*Creditor* - An amount owed by a local authority for work done, goods received or services rendered to the authority within the accounting period but for which payment has not been made.

*Current Asset* - An asset which can be expected to be consumed or realised during the next accounting period.

*Current Liability* - An amount which will become payable or could be called in within the next accounting period, e.g. creditor, cash overdrawn.

Debt Redemption - The repayment of loans raised to finance capital expenditure.

*Debtor* - An amount owed to a local authority within the accounting period, but not received at the Balance Sheet date.

*Dedicated Schools Grant (DSG)* – grant received from Department for Children, Schools and Families to fund schools related expenditure.

*Depreciation* - The measure of the wearing out, consumption or other reduction in the useful economic life of a fixed asset, whether arising from use, time or obsolescence through technological or other changes.

*Derecognition* – The term used for the removal of an asset or liability from the balance sheet.

*Direct Revenue Financing (DRF)* - A contribution to the financing of capital expenditure by a charge to the Income and Expenditure Account. This can be used to supplement a local authority's other capital resources.

*Effective Rate of Interest* – The rate of interest that will discount the estimated cash flows over the life of a financial instrument to the amount in the balance sheet at initial measurement.

*Equity Instrument* – A contract that evidences a residual interest in the assets of an entity after deducting all of its liabilities (e.g an equity share in a company).

*Fair Value* – the amount for which an asset could be exchanged, or a liability settled, between knowledgeable, willing parties in an arms length transaction.

*Financing Charges* - Annual charges to the Income and Expenditure Account of a local authority to cover the interest on, and repayment of, loans raised for capital expenditure.

*Finance Lease* - A lease that transfers substantially all of the risks and rewards of ownership of a fixed asset to the lessee. Such a transfer of risks and rewards may be presumed to occur if at the inception of the lease the present value of the minimum lease payments, including any initial payment, amounts to substantially all of the fair value of the leased asset

*Financial Asset* – A right to future economic benefits controlled by the Council. Examples include bank deposits, investments and loans receivable.

*Financial Instrument* – Any contract that gives rise to a financial asset of one entity and a financial liability or equity instrument of another.

*Financial Liability* – An obligation to transfer economic benefits controlled by the Council. Examples include borrowings, financial guarantees and amounts owed to trade creditors.

84

*Fixed Asset* - An asset which has value beyond one financial year

*FRS* 17 - This is a Financial Reporting Standard (FRS) now universally adopted across all sectors (public and private) for the inclusion and reporting of pension costs in Financial Accounts. It is based on the principle of recognising pension costs in the financial year that they become known rather than the cash transfers made in that year – usually, this means that a higher cost arises. These (higher) costs are calculated each year by Actuaries who forecast changes in future liabilities and the performance of the Pension Fund in determining any potential shortfall. In local government, a Pension Reserve has been introduced to absorb this impact so that no additional costs fall on Council Taxpayers until they are actually due.

*General Fund* - The main revenue account of a local authority which summarises the cost of all services provided by the authority which are paid for from Council Tax, government grant and other income.

*Government Grants and Subsidies* - Grants towards either the revenue or capital cost of local authority services. These may be either in respect of particular services or purposes, (specific and supplementary grants), or in aid of local services generally e.g. Revenue Support Grant.

*Impairment* – The term used where the estimated recoverable amount from an asset is less than the amortised cost at which the asset is being carried on the balance sheet.

*Infrastructure Assets* - Fixed assets that are inalienable, ie may not be sold, transferred or assigned to another. These include facilities required to enable other developments to take place e.g. roads and street lighting.

*Income and Expenditure Account* - reports the income and expenditure for all the Council's services and demonstrates how that cost has been financed from general government grants and income from taxpayers.

*Investment Properties* - Interest in land and/or buildings in respect of which construction work and development have been completed, and which are held for their investment potential or to generate income.

*Loans Outstanding* - The total amounts borrowed from external lenders for capital and temporary revenue purposes and not repaid at the Balance Sheet date.

*Local Authority* – is a corporate body, established by statute, to undertake specific local functions. It is governed by Members (also known as Councillors) who are either elected or appointed. Peterborough City Council is a 'local authority'. In these definitions, the term 'local authority is used to describe one or all Councils generally. Sometimes, this is shortened to just 'authority'.

*Minimum Revenue Provision* - This is the minimum amount which must be charged to a local authority's Income and Expenditure Account and set aside to repay debt. It is calculated by charging 4% on all borrowing up to the 1<sup>st</sup> April 2007 and for any new supported borrowing. For the remaining unsupported borrowing, MRP is charged in line with the life of the asset for which the borrowing was undertaken.

*National Non-Domestic Rates (NNDR)* - The rates payable by businesses on their properties are calculated by applying a nationally determined multiplier to the rateable value of the property. This is collected by local authorities and paid to the Government who then redistribute the money to authorities based on a standard amount per head.

*Non-Operational Assets* - Fixed assets held by a local authority but not directly occupied, used or consumed in the delivery of services e.g. investment properties and assets that are surplus to requirements, pending sale or redevelopment.

*Operating Leases* - Leases under which the ownership of the asset remains with the lessor.

*Operational Assets* - Fixed assets held and occupied, used or consumed by a local authority in the direct delivery of those services for which it has either a statutory or discretionary responsibility.

*PFI Deferred Consideration Account* – this account contains capital expenditure incurred as part of the PFI contract as a prepayment. These amounts are charged to the Income and Expenditure Account over the life of the contract.

*Pooling* – The term used for the calculation and payment of a proportion of housing capital receipts into a national pool for redistribution.

*Precept* - The amount a local authority, who cannot levy a council tax directly on the public (eg Fire and Police authorities, Parish council), requires it to be collected on its behalf.

*Provisions* - are required for any liabilities of uncertain timing or amount that have been incurred. Provisions are set aside in the accounts and charged to individual services. When the relevant expenditure occurs, it is charged direct to the Provision

*Reserves*- Amounts set aside for purposes falling outside the strict definition of provisions are considered as reserves. Reserves include earmarked reserves set aside for specific projects or service areas, or expected future commitments.

*Revaluation Reserve* – This account was created on 1 April 2007 and its balance represents the revaluation gains accumulated since 1 April 2007.

*Revenue Expenditure* - The day-to-day running costs a local authority incurs in providing services (as opposed to capital expenditure).

*Revenue Support Grant (RSG)* - A general grant paid by the government and recognised in the General Fund to help finance local authority revenue expenditure.

Statement of Movement on the General Fund Balance – this statement adjusts the Income and Expenditure Account balance for those items which do not impact on council tax, giving a final General Fund balance as at the end of the financial year.

Statement on Recognised Gains and Losses – brings together all the gains and losses of the Council.

*Supported borrowing* - the amount of borrowing assumed by Government in the calculation of their grant payment.

*Unsupported / Prudential borrowing* – the amount of borrowing for which there is no grant to support its revenue impact.

*VAT Shelter* – The Council transferred its housing stock to Cross Key Homes in October 2004. Housing Associations are at a disadvantage compared to Local Authorities because they are not able to recover VAT on their expenditure. The VAT shelter agreement enables the VAT on capital works to be reclaimed and the benefit split equally between the Council and Cross Keys. This income is included within the Income and Expenditure account.

86

### Your Statement of Accounts

Now that you have read the Statement of Accounts we would like to know what you think of it. Did you find it easy or difficult to read? Did it provide the information that you were looking for? Did it contain useful and interesting information about the Council and the way it conducts its business?

Perhaps you are a student or a teacher and have used this Statement of Accounts as a basis for an educational project or you are involved in activities in partnership with the Council or you are just an interested member of the public: we value your comments equally, so do not be afraid to make them.

We want to make this document widely available, understandable and useful to the people of Peterborough and other stakeholders. Over the years we have reduced the amount of jargon that it contains and we have tried to increase the number of explanatory notes but we know that we need to do more. So, don't be shy. We would like to hear from you!

Please send your comments to the Head of Strategic Finance, Peterborough City Council, Manor Drive, Paston Parkway, Peterborough, PE4 7AP. (e-mail FinanceManagementTeam@peterborough.gov.uk)

Thank you.

87

### Index of Notes to the Core Financial Statements

Note	Description	Page
1	The Building Control Trading Account	24
2	Dedicated Schools Grant (DSG)	
3	Pooled Funds & Similar Arrangements	25
4	Exceptional Costs – Icelandic Banks	
5	Provision for Bad Debt & Doubtful Debts	27
6	Members' Allowances	27
7	Audit and Inspection Fees	28
8	Trading Operations	28
9	Retirement Benefits Local Government Pension Scheme	29
10	General Government Grants	32
11	Expenditure on Publicity	
12	Local Authority (Goods and Services) Act 1970	33
13	Senior Employees' Remuneration	33
14	Interest in Companies	33
15	Related Party Transactions	34
16	Breakdown of Reconciling Items in the Statement of Movement on the General Fund Balance.	35
17	Reserves and Balances held by Schools under Delegated Schemes	
18	Intangible Fixed Assets	
19	Analysis of Tangible Fixed Assets	37
20	Valuation Information	
21	Depreciation Methodologies	38
22	Information on Assets Held	
23	Foundation Schools, Voluntary Aided and Voluntary Controlled Schools	40
24	Financing of Capital Items	40
25	Commitments under Capital Contracts	41
26	Undischarged Obligations arising from Long Term Contracts	41
27	Capital Grants Applied	
28	Financial Instruments Balances	
29	Financial Instruments Gains and Losses	43
30	Fair Value of Assets and Liabilities Carried at Amortised Cost	
31	Disclosure of Nature and Extent of Risks Arising from Financial Instruments	
32	PFI Deferred Consideration Account	
33	Revenue Expenditure Funded From Capital Under Statute	
34	Stock and Work in Progress	
35	Debtors	
36	Creditors	
	Long Term Liability	
38	Leasing Arrangements	
39	Property Leases	
40	Grants and Contributions Deferred Account	
41	Provisions	
42	Revaluation Reserve	
43	Capital Adjustment Account	
44	Usable Capital Receipts	
45 46	Deferred Capital Receipts	
46 47	Financial Instruments Adjustment Account	
47 19	Reserves Notes Relating to the Cash Flow Statement	
48 49	Trust Funds	
49 50	Contingent Liabilities	
50 51	Contingent Liabilities	
52	Authorisation of the Accounts	
52		

88

## Prudential Indicators for 2008/09

The Prudential Code for Capital Finance in Local Authorities provides a framework for local authority capital finance to ensure that:

- (a) capital expenditure plans are affordable,
- (b) all external borrowing and other long term liabilities are within prudent and sustainable levels;
- (c) treasury management decisions are taken in accordance with professional good practice.

In taking decisions in relation to (a) and (c) above, the local authority is accountable by providing a clear and transparent framework.

The Code requires each authority to set a range of Prudential Indicators for the next financial year and the two succeeding ones. In this appendix, the Indicators applicable for 2008/09 are set out, together with, where applicable, any impact on 2009/10.

#### 1. Indicator: Estimated and Actual Capital Expenditure 2008/09

This indicator is the estimated and actual capital expenditure for the year based on the Capital Programme for that period.

Estimate	£76.0m (Medium Term Financial Strategy 27 February 2008)
Expected	£73.5m (Medium Term Financial Strategy 25 February 2009)
Actual	£57.8m

#### 2. Indicator: Prudential Indicators of Affordability

Affordability (1): Indicator: Ratio of financing costs to net revenue stream

The net revenue stream is the authority's net revenue budget funded from Council Tax and Government grants. The actual revenue financing was £263.2m, including DSG. Actual financing costs were £11.5m. Ratio:

Estimate 2008/09	4.20%
Actual 2008/09	4.36%

#### Affordability (2): Indicator: Impact on Council Tax

This indicator is intended to show the impact of the Council's decisions about capital investment on the level of Council Tax required to support those decisions over the medium term. The calculation of this indicator has been done of the basis of the amount of the capital programme that was financed from borrowing. The calculation is based on the interest assumption for borrowing that was included in the capital financing budget. The revenue costs are divided by the estimated Council Taxbase for the year:

	Gross capital financing & running costs	Council Taxbase	Impact on Council Tax	
	£'000	Band D	£	
Estimate 2008/09	1,784	54,231	32.89	
Actual 2008/09	(1,043)	54,245	(19.23)	

#### 3. Indicator: Estimated Capital Financing Requirement

The Capital Financing Requirement (CFR) measures the Council's underlying need to borrow money in the long term for capital purposes. It is calculated from various capital balances in the Council's Balance Sheet. The table below shows the base estimate CFR for 2008/09, the projected CFR for 2008/09 and the actual year-end figure.

	CFR
Estimate 2008/09	£140.5m
Expected 2008/09	£146.7m
Actual 2008/09	£145.9m

The Council is required to make a "minimum revenue provision" (MRP) for repayment of debt which must be charged to a local authority's Income and Expenditure Account and set aside for this purpose. A new statutory duty introduced in 2008 requires the local authority to determine an amount of MRP that it considers to be prudent. Previously local authorities were obliged to set aside a MRP at a fixed rate of 4% of the Capital Financing Requirement (CFR) outstanding at the beginning of each financial year.

Effective from 2008/09 the Council adopted a method of calculating MRP as follows:

- Historic Capital Financing Requirement (debt liability) incurred prior to 1<sup>st</sup> April 2007, and supported borrowing (by grant) since then, is charged at 4%;
- expenditure funded by unsupported borrowing within the debt liability at 31<sup>st</sup> March 2008, and subsequent years, is charged by equal annual instalments over the estimated life of the asset created.

#### 4. Indicators: Authorised Limit and Operational Boundary for External Debt

The Authorised Limit represents the maximum amount the Council may borrow at any point in time in the year. It is set at a level the Council considers is "prudent". The indicator takes account of the capital financing requirement estimated at the start of each year, plus the expected net borrowing requirement for the year. This makes allowance for the possibility that the optimum time to do all borrowing may be early in the year. The limits also incorporated margins to allow for exceptional short-term movements in the Council's cash flow, bids from service departments to finance efficiencies, changes to the timing of capital payments and fluctuations in the realisation of capital receipts.

The Limits for External Debt:

<u>Authorised Limits 2008/09:</u> £194m for borrowing, and £2m for other long term liabilities.

Actual 2008/09:

£134.5 for borrowing, and

£59k for other long term liabilities.

It is ultra vires to exceed the Authorised Limit so this should be set to avoid circumstances in which the Council would need to borrow more money than this limit. However the Council can revise the limit during the course of the year.

"Other long term liabilities" include items that would appear on the balance sheet of the Council under that heading. For example, the capital cost of finance leases would be included.

The Operational Boundary is a measure of the day to day likely borrowing for the Council, whereas the Authorised Limit is a maximum limit. The code recognises that circumstances might arise when the boundary might be exceeded temporarily, but if this continues for a lengthy period then it ought to be investigated, as a potential symptom of a more serious financial problem.

Operational Boundary 2008/09: £150m for borrowing, and £1m for other long term liabilities.

## 5. Indicator: Adoption of the CIPFA Code of Treasury Management in the Public Services

The Council adopted the CIPFA Code of Treasury Management in the Public Services in 2002. Treasury Management Practices (TMP's) have been established with advice from Sector Treasury Services and applied to the Council's treasury management activities.

#### 6. Indicator: Interest Rate Exposure

This group of indicators is designed to ensure that the Council limits its exposure to the effects of changes in interest rates. These prudential indicators relate to both fixed interest rates and variable interest rates and are referred to respectively as the upper limits on fixed and variable interest rate exposures. There is no requirement in the code to set lower limits; however, given the risks associated with having excessively high relatively short fixed, or variable rate borrowing, lower limits are set locally for longer maturing fixed rate borrowing.

#### Variable Rate Exposure

The limit (expressed as the value of total borrowing less investments) was as follows:

Upper Limit 2008/09			
Estimate £m Actual £m			
35.0 0			

#### Fixed Interest Rate Exposure

The limit (expressed as the value of total borrowing less investments) was as follows:

Net Borrowing	194.0	(40.3) <b>86.0</b>	
Investment	_	(48.5)	
Borrowing	194.0 134.5		
	Estimate £m	Actual £m	
	Upper Limit 2008/09		

The upper limit for fixed interest rate exposure was set to allow for flexibility in applying a proportion of the investment portfolio to finance new capital expenditure. It also reflected a position where the great majority of borrowing was at fixed rates to provide budget certainty.

#### 7. Indicator: Prudential limits for the maturity structure of borrowing

The prudential limits have been set with regard to the maturity structure of the Council's borrowing, and reflected the relatively beneficial long term rates that were expected to be available over the next few years. The limits were as follows:

Period	Upper Limit	Lower Limit	Actual
	Estimate	Estimate	
Under 12 months	30%	0%	13%
1 - 2 years	30%	0%	0%
2 - 5 years	75%	0%	1%
5 - 10 years	80%	0%	0%
over 10 years	100%	10%	86%

#### 8. Indicator: Limit on Principal Sums Invested for Periods Longer than 364 Days

Authorities are able to invest for longer than 364 days, which can be advantageous if higher rates are available, however it would be unwise to lend a disproportionate amount of cash for too long a period.

The limit on the amount of investments deposited for more than 1 year:

Approved Amount	£25.0 million.
Actual (at 31 <sup>st</sup> March 2009)	£7.0 million.

The approved limit was not exceeded during the year.

This page is intentionally left blank

Your Peterborough Consultation on Summary Accounts

Appendix 4

YourPeterborough

# Where we spend YOUR money

Have you always wondered how much we spend on roads, street cleaning or young people's services? Or would you like to know how much went on tourism, cultural and leisure services? If you tell us which services you are most interested in finding out more about you could win £30 worth of shopping vouchers for a store of your choice.

> Every year we produce a full statement of our accounts outlining our current financial position. The document includes information about the grants we've been awarded, the income we've received, the money we've borrowed and how much has been spent on the services we provide for you.



reading the full version of this document by the financial terminology, we also produce a much easier to understand summary of accounts. The summary of accounts for 2007/08 is available to read and download from our website www.peterborough.gov.uk. We will soon be putting together our summary of accounts for 2008/09.

We want to make sure it includes all the information that matters most to you and therefore we are asking readers to fill in the questionnaire below to tell us what you want to see. Do you want to know how much we spent last year on street cleaning, recycling or waste collection? Or would you like to see how much money went For those residents who may be put off on libraries, sports centres and tourism? The most popular items will be included in the summary.

> To keep the summary short and to make it really accessible, we will only include details of the service areas you want to know about. We also use ple charts and tables to make it as clear as possible to understand.

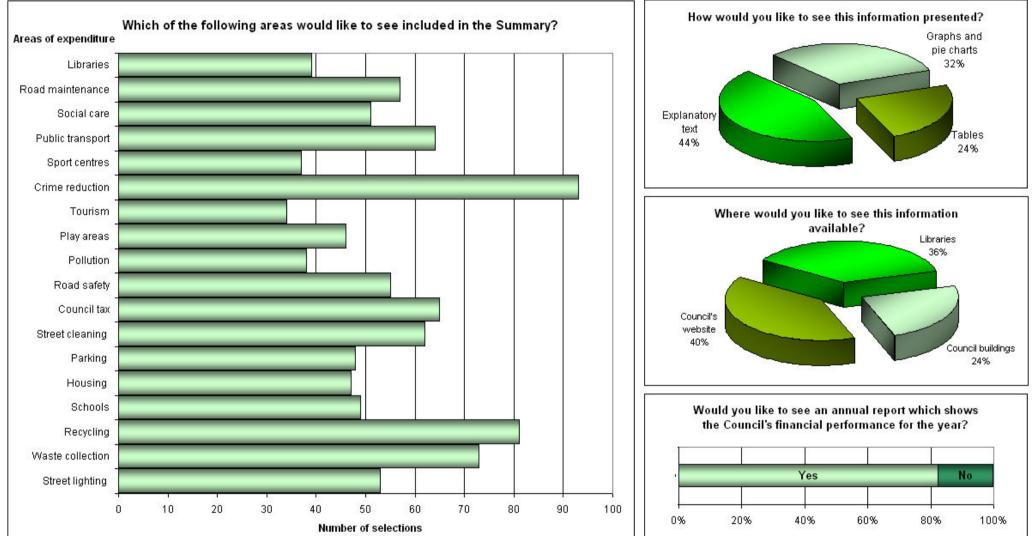
We will also continue to produce our full statement. for those who want more detailed information about our accounts.

For more information call financial accounting manager Kirsty Nutton on (01733) 384590

Please fill in this questionnaire and return it to the address provided below. If you include your name and address you will be entered into a free prize draw where you could WIN £30 OF SHOPPING VOUCHERS

Which of the following areas would like to see included in the summary? (Please tick up to 10 boxes)		to see included in the	Are there any other items of information you would like to see included in the summary or do you have any comments?
Street lighting     Waste collection     Recycling     Schools     Housing     Parking	<ul> <li>Street cleaning</li> <li>Council tax</li> <li>Road safety</li> <li>Pollution</li> <li>Play areas</li> <li>Tourism</li> </ul>	Crime reduction Sports centres Public transport Social care Road maintenance Libraries	
How would you like (tick all that apply)	e to see this informa	tion presented?	
<ul> <li>Tables</li> <li>Graphs and pie c</li> </ul>	<ul> <li>Explanatory text harts</li> </ul>		
Where would you li (tick all that apply)	ke to see this inform	nation available?	Name: Address:
Council's website	a 🛛 Libraries	Council buildings	
	ee an annual report performance for the		1 <u>1</u>
🛛 Yes	🗆 No		

Please return your completed questionnaire to: The Editor, Your Peterborough Questionnaire, Peterborough City Council, FREEPOST PE94, Peterborough PE1 1BR. The closing date for responses is Friday 10 July 2009.

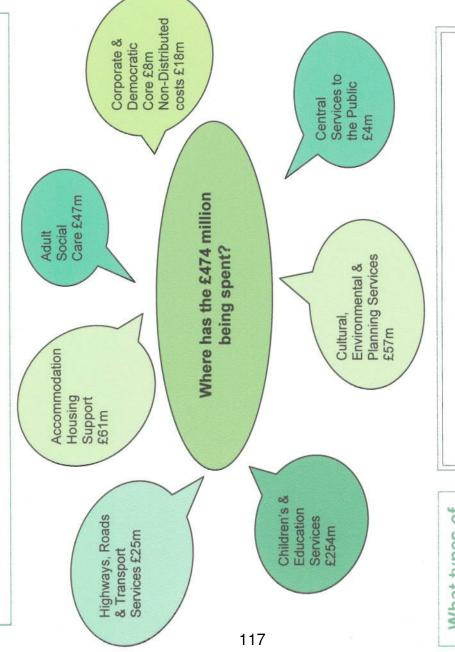


#### Initial Responses Received As At 17<sup>th</sup> June 2009 (Closing Date 10<sup>th</sup> July 2009)

# NTS 2007/08 SUMMARY OF ACCOU

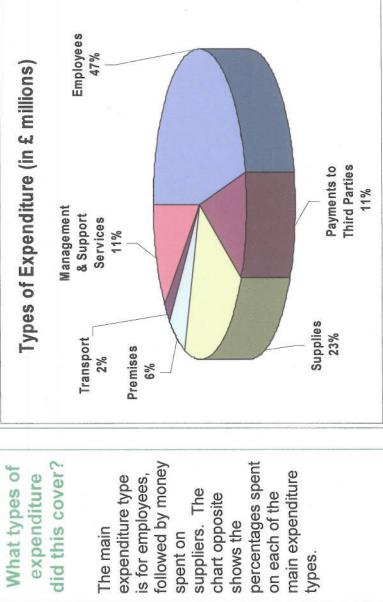
he Council's Statement of Accounts, http://www.peterborough.gov.uk/page-3992 This Summary provides an overview of the Council's financial performance for the 2007/08 financial year. Please follow the link for a complete version of th

## Ľ Þ $\geq$ ZĽĽĽ Democratic Core £8m Non-Distributed Corporate & costs £18m Care £47m Social Adult



Did you know that Peterborough City

2,922 of them employed as eachers



# financial condition at the end of So what is the Council's 2007/08?

The balance sheet shows the financial position of the Council as at 31st March 2008

seete-Owned	m 4
Deviding	
and & buildings	424
foney owed to the Council	57
rvestment, Stock & Bank balance	64
	543
iabilities-owes	
ong term borrowing	194
ong term pension liability	63
Noney owed by the Council	<u>101</u> 358

# Assets less liabilities

<b>Funded by:</b> Capital & Accounting reserves General Balances Earmarked reserves	
--	--

147 15 23

# Council receive its Where does the money from?

directly from Government grants. The chart below Council's money comes illustrates the Council's More than half of the funding sources.

# - provided to support a range **Government Grants**

of specific projects / services **Redistributed Business** Rates

Government shares out on - all income is paid into a National Pool, which the a population basis

Sales, Fees & Charges

185

- money received by the Council for its services Council Tax

-paid by the people in Peterborough

185

Would like to provide

Need to know more?

If you would like more

feedback?

information or wish to

this summary or on the

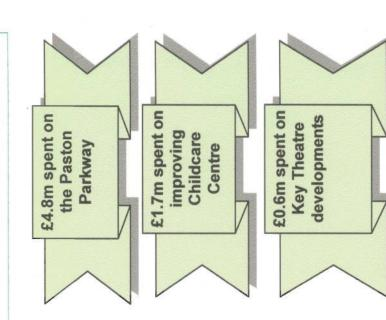
Council's accounts,

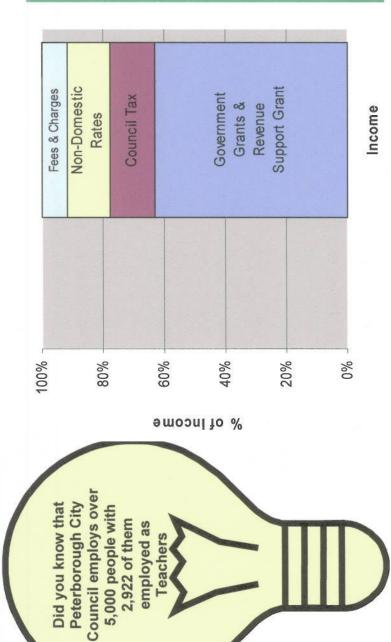
please email

offer any feedback on



Council facilities. Some of the n 2007/08 £80m was spent on new or enhancing current major schemes include:





# **APPENDIX 5**

or telephone 01733 747474

ask@peterborough.go

V.UK,

# Introduction

# During 2007/08 the Council spent £474 million on providing services to the public in Peterborough. The chart below shows the amount spent for each of the Council's How much was spent providing Council Services? main services.

This page is intentionally left blank

	AGENDA ITEM No.5
29 JUNE 2009	PUBLIC REPORT

Committee Member responsible:	Councillor M Dalton, Chair of Audit Committee	
Contact Officer(s):	Diane Baker, Fraud and Investigation Manager	<b>霍</b> 452 559

#### FRAUD AND IRREGULARITY ANNUAL REPORT 2008 / 2009

RECOMMENDATIONS	
FROM : Helen Edwards, Solicitor to the Council	Deadline date : N/A
Audit Committee is asked to:	
<ol> <li>Receive and consider the attached annual report on the issues for the year ended 31 March 2009.</li> </ol>	e investigation of fraud and other

#### 1. ORIGIN OF REPORT

This report is submitted to the Committee as a scheduled report on fraud and irregularity in accordance with the established Work Programme 2009/2010.

#### 2. PURPOSE AND REASON FOR REPORT

The main purpose of this report is to provide an overview of the Council's approach to combating fraud, and its delivery over the period April 2008 - March 2009. This report is to be considered in accordance with its Terms of Reference 2.2.15 - *To monitor council policies on "raising concern at work" and the anti fraud and anti corruption strategy and the Council's complaints process*.

#### 3. BACKGROUND

- 3.1 The United Kingdom public sector maintains high standards of probity and has a good reputation for protecting the public purse. Sound systems of public accountability are vital to effective management and in maintaining public confidence. Peterborough City Council shares these high standards and is committed to protecting the public funds entrusted to it. The minimisation of losses to fraud and corruption is essential for ensuring that resources are used for their intended purpose that of providing services to the citizens of Peterborough.
- 3.2 The public is entitled to expect the Council to conduct its affairs with integrity, honesty and openness and demand the highest standards of conduct from those working for it. In addressing this expectation, the Council has shown its commitment by creating a dedicated Investigation Team, which is tasked in investigating all allegations of fraud / impropriety, breaches in codes of conduct and high level complaints. The Investigation Team, which comprises corporate investigations, benefit fraud investigations and Information Management, has been in operation since 1<sup>st</sup> April 2007 with the Information Management stream joining in January 2008.

3.3 The attached report (**Appendix A**) demonstrates the success of the Investigation Team and provides an insight into how this unique service will continue to operate as a key operation within the Council.

#### 4. CONSULTATION

Consultation has taken place between the following parties:

- Solicitor to the Council;
- Executive Director (Strategic Resources), the designated s.151 officer; and
- Chief Internal Auditor

#### 5. ANTICIPATED OUTCOMES

That the Audit Committee is informed of the proactive measures taken across the organisation to tackle and prevent fraudulent activity. Furthermore, this will assist in the development of future policies and procedures and allow the Committee to support this important function.

#### 6. **REASONS FOR RECOMMENDATIONS**

There are no recommendations contained within this report.

#### 7. ALTERNATIVE OPTIONS CONSIDERED

The option is not to present a comprehensive report, which addresses the risk of fraud and identifies areas for improvement. This could result in a lack of awareness and a potential lack of support from the Audit Committee.

#### 8. IMPLICATIONS

The implications of this report are that the Council will become more fraud aware and will continue to consider the risks and consequences of this type of abuse. The team have already created a positive profile and the levels of referrals have improved in quality accordingly. Fraud is unacceptable and requires a well thought through approach. The presumption must be about preventing fraud by designing systems to stop it happening in the first place but where it occurs, there should be an equal presumption that its perpetrators will face tough action. This can only serve to increase the standards of conduct in the Council.

#### 9. BACKGROUND DOCUMENTS

(Used to prepare this report in accordance with the Local Government (Access to Information) Act 1985)

National Fraud Strategy Audit Commission's National Fraud Initiative Report 2006/2007. Investigation Team Annual Report 2008-2009

Appendix A



Investigation Team Annual Report 2008/2009

#### 1 Introduction

Peterborough City Council, in common with all other public bodies, has a duty to protect the public purse. The purpose of this report is to provide an overview of general and specific fraud issues that are of relevance to Peterborough City Council. Given the size and complexity of the Council we must view our performance against reasonable standards of materiality. Public sector standards of governance are high and the control systems are effective in minimising the exposure to fraud.

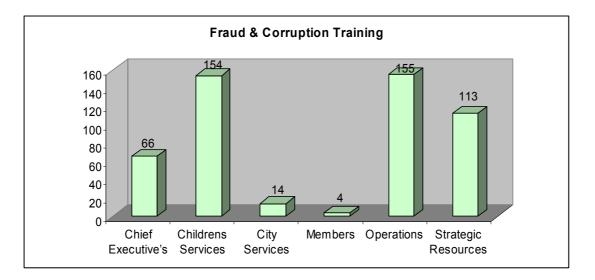
As well as outlining the work done by the Investigation Team to investigate allegations of fraud received, the report also covers our work in the investigation of other matters, such as disciplinary breaches and Complaints Stage III referrals. The report also includes reference to the Information Management function, which has been an integral part of the Investigation Team since 2008.

#### 2 Raising Awareness

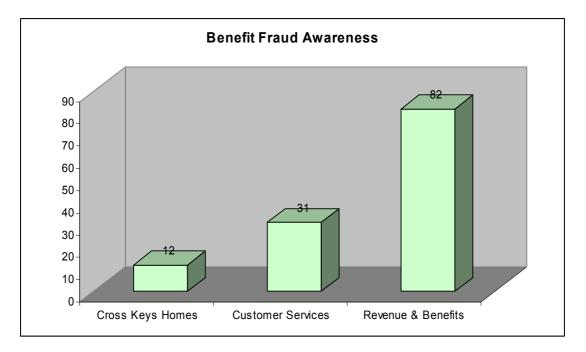
The results of investigations triggered by specific referrals may identify business areas in which controls need to be strengthened and where managers should improve the monitoring of systems and staff. The Investigation Team continues to work closely with colleagues in the Internal Audit department to address these issues on an ongoing basis.

An innovative approach to fraud training has been developed during 2008/2009. 'Focus on Fraud and Corruption' is an e-learning solution that quickly and cost effectively raises the awareness of Local Authority staff to the threats of fraud and corruption. This product was jointly developed by a project group of eight Local Authorities, including Peterborough, who worked alongside the lead private sector company, Meritec. The end product is a training module, which contains several chapters of generic content plus specific references to local issues and is securely hosted by Meritec's web server. This allows unrestricted access by users 24 hours a day. The training commenced with a roll-out to all officers and members with access to a PC during March 2009. Results to date are detailed in the table below. Further training to those who do not have access to a computer will be arranged during the third quarter of 2009.

#### Investigation Team Annual Report 2008-2009



The Benefit Fraud team continue to deliver e-learning training to all staff who are involved in front-line benefit delivery. Take-up is 100% as the table outlines below:



#### 3 Quantity of Fraud

According to the Attorney General, Baroness Scotland QC, fraud costs the UK £14 billion a year – this equates to £231 per person per year. A National Fraud Strategy has been developed to protect and support consumers and businesses and create a hostile environment for fraudsters. Local Government representatives are involved in developing this strategy alongside colleagues from the private sector.

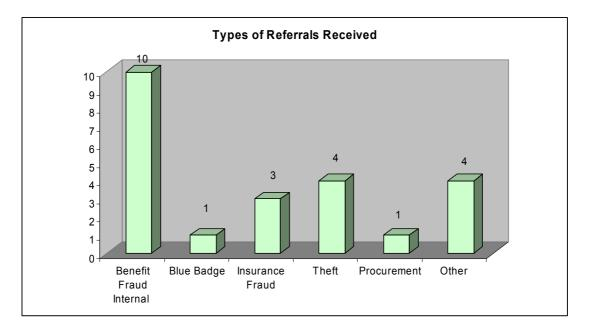
In terms of issues which have affected Peterborough City Council, an example is provided below:

A woman continued to park illegally using a Blue Badge, which had been issued to her dead Mother. The fraud was identified by a Parking Officer and then referred to the Investigation Team. The woman refused to attend interviews at the Town Hall to discuss the matter and instead, returned the Blue Badge, which had been torn to shreds. The offence was reported to the Police and the lady was prosecuted and banned from driving for three weeks. She was also ordered to pay costs and a fine. The outcome was published in the local press and generated a number of messages in support of the Council's action. This demonstrated that a clear message had been delivered to the community and to any potential offenders.

During 2008/2009, the Investigation Team received details of 23 potential fraud or financial irregularities for investigation, all 23 cases proceeded to a full investigation. Additionally, 824 allegations of benefit fraud were received.

All referrals are subject to a risk assessment to allow priority to be given to the most serious cases.

Although it is the nature of fraud that no two cases are the same there are some common issues between different cases. Types of investigations undertaken during 2008/2009 are detailed in the chart below:

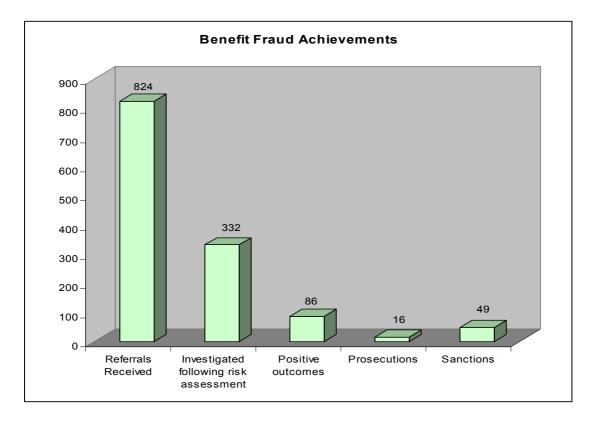


During 2008/2009, one case of corporate fraud was referred to the Police. The perpetrator, who altered the expiry date of her dead Mother's Blue Badge and then continued to use it, pleaded guilty to dishonestly making a false representation, intending to make a gain. A 21-day driving ban was imposed and the perpetrator was also fined £150. Costs and a surcharge were also levied. One case of internal benefit fraud resulted in a financial penalty, which

is an alternative means of disposal. Five internal benefit cases are still under investigation.

#### 4 Housing and Council Tax Benefit

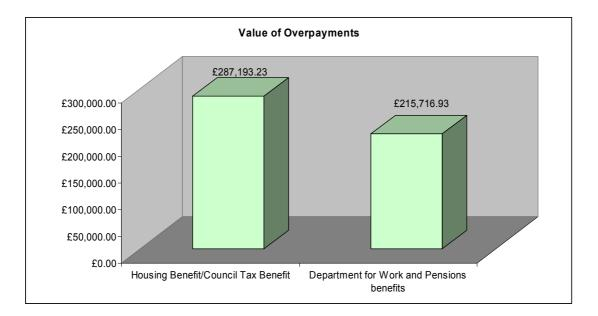
Benefit fraud will always be the greatest risk faced by local authorities owing to the high volumes of payments and complexities of legislation. We Investigation Team work closely with the Benefits Service to reduce the incidence of fraud and error entering the systems. The chart below highlights the success of the team in 2008/2009:



It is important to note that referrals that do not qualify for investigation after the risk assessment process are not ignored; these cases are either referred to our colleagues in the Department for Work and Pensions or referred internally to our colleagues in the Benefits Visiting Team.

The value of fraudulent benefit uncovered by the team is shown below:

#### Investigation Team Annual Report 2008-2009



A resident fraudulently obtained more than £3,500 in Council Tax Benefit by claiming that his Mother was the liable person for Council Tax as the owner of the 'claim' property. The Mother's circumstances meant that she was entitled to claim benefit. An investigation established that the Son was in fact the owner and had lived there throughout the duration of the claim to benefit. The case was referred for prosecution and the man pleaded guilty to obtaining a pecuniary advantage for himself through deception. He was sentenced to complete 120 hours of community service, ordered to pay £70 costs and ordered to repay the outstanding balance to Peterborough City Council. This has now been repaid in full.

#### 5 National Fraud Initiative

In February 2009 we received the results of the Audit Commission's national data matching exercise, which was carried out on data provided in October 2008. Data relating to housing benefit claimants, payroll (including the pension's payroll), Blue Badges and other data sets were matched both within and between authorities. Work is currently underway to investigate the matches that have identified irregularities.

The Audit Commission has published results of their 2006/2007 exercise. Fraud and overpayments detected were valued at £140 million. Their conclusion is that fraud is not necessarily on the increase, but that departments are becoming more successful in uncovering it.

#### 6. Electoral Anti Fraud Initiative

During the Local Elections of 2008, the Chief Executive made it a priority to take strong and effective action to counter electoral fraud in Peterborough. The Fraud and Investigation Manager joined forces with other key officers and stake-holders to introduce a number of key initiatives to prevent any abuse of the system. The management team's approach included the introduction of a new Register of Electors with no carry forward of names, the use of identify checks for all persons seeking to be added to the Register after the annual canvass, recording of unique reference numbers and a publicity campaign to alert the public to potential abuse. Internal databases were also matched to provide a list of properties where occupancy was high. These properties were visited and details verified. Occupants who were not available during visits were invited to attend Review Hearings where they could tender documentary evidence to support their registration details. The final stage of this initiative involved a strong partnership approach between Peterborough City Council and Cambridgeshire Constabulary. A shared commitment to minimising the risk of electoral fraud resulted in the removal of a substantial number of persons from the Electoral Register due to non residency. Further benefits included the identification of 82 unlicensed houses in multiple occupation and positive engagement with local residents with the promotion of greater awareness of the importance of local democracy. This approach has been recognised nationally with the Council being short-listed for an innovation award at the Local Government Chronicle Awards in March 2009.

The Investigation Team were also proactive in the Postal Vote opening exercise during 2008 and will continue to be seconded to this role for future elections.

#### 7. Publicity

The Investigation Team has continued to publicise all cases where prosecution has been the appropriate outcome. This approach sends out a strong message of assurance to the residents of Peterborough. As a result of one such case, the Fraud and Investigation Manager appeared on the ITV programme 'Tonight' and was featured discussing a case where a resident was prosecuted by Peterborough City Council and imprisoned for attempting to defraud the Council through a bogus insurance claim.

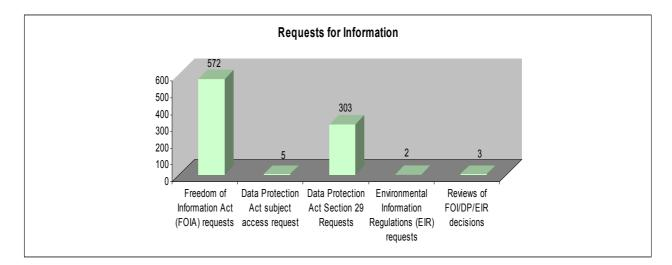
#### 8. Other Investigations

The Investigation Team have undertaken a number of other investigations during 2008/2009. They have dealt with 52 cases of alleged disciplinary breaches, 18 Stage III Complaint investigations and 10 Standards investigations, including external cases on a fee-earning basis. Additionally, they have been required to investigate complex grievance cases when resources within service areas have been limited.

The Team have received numerous compliments on the high standard of their work from Directors and Chairs of Committees.

#### 9. Information Management

The Investigation Team received the following requests for information during 2008/2009:



This illustrates a substantial increase in Freedom of Information Act requests since 2006/2007 (227 in 2006/2007, rising to 320 in 2007/2008). The increase is due, in part, to the escalation of enquiries from the Media.

#### 8 Conclusion

Counter fraud activity remains a priority for the Council and there have been some notable successes in dealing with issues. The Investigation Team has developed to become a centre of professionalism and is recognised as such by external Authorities.

Benefit fraud continues to be a significant fraud issue facing the Council in terms of both financial value and workload. The Investigation Team have retained a score of 4 (Excellent) under the Comprehensive Performance Assessment for the delivery of their service for the third year running.

The Information Management function has experienced set-backs as a result of staffing changes. However, the service is being streamlined to become fit for purpose and an investment in IT solutions will ensure all requests are handled efficiently and effectively. Increases in the use of this service will continue to be monitored.

	AGENDA ITEM No.6
29 JUNE 2009	PUBLIC REPORT

Committee Member(s) responsible:	Councillor M Dalton, Chair of Audit Committee	
Contact Officer(s):	John Blair, Head of Strategic Finance Steve Crabtree, Chief Internal Auditor	<ul><li>☎ 384 564</li><li>☎ 384 557</li></ul>

#### FEEDBACK AND UPDATE REPORT

#### 1. ORIGIN OF REPORT

This is a standard report to Audit Committee which forms part of its agreed work programme.

#### 2. PURPOSE AND REASON FOR REPORT

This standard report provides feedback on items considered or questions asked at previous meetings of the Committee. It also provides an update on any specific matters which are of interest to the Committee or where Committee have asked to be kept informed of progress.

#### 3. FEEDBACK RESPONSES

**Appendix A** sets out the outstanding feedback items. Following approval by Committee the identified actions will be transferred to the record of Actions completed for the municipal year.

#### AUDIT COMMITTEE: RECORD OF ACTION TAKEN (FEEDBACK REPORT)

#### MUNICIPAL YEAR: MAY 2008 - APRIL 2009

DATE ISSUE RAISED	SUBJECT / ITEM	AUDIT COMMITTEE COMMENTS	OFFICER RESPONSIBLE	ACTION TAKEN	SIGN OFF DATE
9 Feb 2009	Agenda Item: 5 International Financial Reporting Standards	Members requested regular update reports throughout the year together with key timelines on its implementation.	John Blair	This has been factored into the Work Programme for 1 June 2009.	
	Reporting Standards			Further update:	
				This is rescheduled for training which will be provided to Audit Committee members prior to the presentation of the draft accounts on 29 June 2009.	
30 March 2009	Agenda Item: 5 Assurance Framework	Request for the Chief Internal Auditor to establish how other authorities ascertain their assurance levels and determine benchmarking	Steve Crabtree	Internal Audit are in the process of completing their Annual Benchmarking in conjunction with CIPFA. These are due to be submitted in early June. Draft feedback is expected in July and final information in September. Best practice ideas are shared, and Peterborough will be including its approach on assurance. We will seek other authority views and works in this area.	1 June 2009

#### **APPENDIX A**

#### AUDIT COMMITTEE: RECORD OF ACTION TAKEN (FEEDBACK REPORT)

#### MUNICIPAL YEAR: MAY 2009 - APRIL 2010

DATE ISSUE RAISED	SUBJECT / ITEM	AUDIT COMMITTEE COMMENTS	OFFICER RESPONSIBLE	ACTION TAKEN	SIGN OFF DATE
1 June 2009	Agenda Item: 5 Internal Audit Annual Report 2008/2009	Follow discussions on follow up arrangements and the levels of implementation, or otherwise, of audit recommendations, it was agreed to provide all Audit Committee Members with a copy of the current Audit Charter. This will be reviewed by the Chief Internal Auditor to : (1) Reflect any changes / improvements now reflected in the performance indicators; (2) Highlight improved protocols to follow up late responses to draft Audit Reports which will include a separate letter of endorsement from the Chief Internal Auditor and Chair of the Audit Committee; and (3) Reiterate the importance of responses by inviting officers to attend future Audit Committees to explain their performance in implementing audit recommendations and the controls in their systems / departments	Steve Crabtree Cllr M Dalton	The original Audit Charter, approved by Audit Committee on 9 November 2006, has been circulated to Members for information on 16 June 2009.	
1 June 2009	Agenda Item: 8 Audit Committee Work Programme	Request for the Head of Strategic Finance to provide an appropriate training session before the next Audit Committee meeting on the scrutiny of the final accounts.	John Blair	Scheduled on agenda for 6.00 p.m.	

This page is intentionally left blank

	AGENDA ITEM No.7
29 JUNE 2009	PUBLIC REPORT

Committee Member(s) responsible:	Councillor M Dalton, Chair of Audit Committee	
Contact Officer(s):	John Blair, Head of Strategic Finance Steve Crabtree, Chief Internal Auditor	<ul><li>384 564</li><li>384 557</li></ul>

## AUDIT COMMITTEE WORK PROGRAMME 2009 / 2010 (INCLUDING ANY TRAINING NEEDS)

#### 1. ORIGIN OF REPORT

This is a standard report to Audit Committee which forms part of its agreed work programme.

#### 2. PURPOSE AND REASON FOR REPORT

This standard report summarises the proposed Work Programme for the Municipal Year 2009 / 2010 together any training needs identified. Any specific training is normally provided prior to each committee meeting - either starting at 18.00 or 18.30, dependent on the nature and depth of the subject area.

The Work Programme is refreshed at every Audit Committee meeting.

#### Last Updated: 20 May 2009

Activity Area	Responsible Officer	1 June 2009	29 June 2009	7 Sept 2009	28 Sept 2009	2 Nov 2009	8 Feb 2010	29 March 2010
REGULAR AGENDA ITEMS								
Member Training		-	~	x	x	x	x	x
Update and Feedback Report		✓	✓	x	x	X	x	x
Audit Committee Work Programme		~	~	x	x	x	x	x

Training already identified (per Minutes 9 February 2009):

#### IFRS Update Credit Crunch and Asset Disposal Programme

To be included as part of Draft Final Accounts training planned for later in June 2009. Date to be confirmed.

Activity Area	Responsible Officer	1 June 2009	29 June 2009	7 Sept 2009	28 Sept 2009	2 Nov 2009	8 Feb 2010	29 March 2010
INTERNAL AUDIT / EXTERNAL AUDIT ACTI	VITY							
Internal Audit - Annual Report 2008 / 2009	Steve Crabtree	~						
Internal Audit - Progress Report: Quarterly	Steve Crabtree			x		x	x	X
Internal Audit - Strategy and Plan 2010 / 2011	Steve Crabtree							X
External Audit - Reports (subject to availability)	Steve Crabtree PwC			x		x	x	x
External Audit - Joint Audit and Inspection Plan	Steve Crabtree PwC							x
Annual Audit Committee Report	Steve Crabtree	1						

#### **APPENDIX A**

Activity Area	Responsible Officer	1 June 2009	29 June 2009	7 Sept 2009	28 Sept 2009	2 Nov 2009	8 Feb 2010	29 March 2010
REGULATORY FRAMEWORK								
Draft Annual Governance Statement	Steve Crabtree	~						
Fraud and Irregularity Annual Report 2008 / 2009	Diane Baker		~					
(Originally scheduled for 1 June 2009)								
Risk Management	John Blair			x			x	
Use of Resources	John Blair					х		x
Comprehensive Area Assessment	John Blair					x		x
Assurance Framework	Steve Crabtree					x		X

135

Updates identified from previous Committee minutes:

#### 1 June Risk Management (Register Update) - per Minutes 9 February 2009. Has been incorporated into the Annual Governance Statement

Activity Area	Responsible Officer	1 June 2009	29 June 2009	7 Sept 2009	28 Sept 2009	2 Nov 2009	8 Feb 2010	29 March 2010
ACCOUNTS								
Statement of Accounts / Summary Accounts 2008 / 2009 (incorporating Annual Governance Statement)	John Blair		~					
Audit of Statement of Accounts	John Blair				x			
International Financial Reporting Standards	John Blair		~			х		
(Originally scheduled for 1 June 2009, and now incorporated into the training session on final accounts)								

This page is intentionally left blank